

時代集團控股有限公司 SITOY GROUP HOLDINGS LTD.



ANNUAL REPORT 年報





COLE HAAN





- 0 ---

OUR VALUES 我們的價值

Sitoy Group Holdings Limited (the "Company" or "Sitoy Group") and its subsidiaries (together, the "Group") are one of the world's leading manufacturers of branded high-end and luxury handbags, small leather goods, travel goods, footwear products and a brand distributor in Greater China. The Group is principally engaged in design, research, development, manufacturing, sales, retailing and wholesales of handbags, small leather goods, travel goods and footwear products, provision of advertising and marketing services, and property investment. Since 2011, the Group has entered the rapidly growing China handbag retailing market and become a vertically integrated handbags and small leather goods company. The Group currently owns two self-owned brands, namely Tuscan's and Fashion & Joy. In addition, the Group owns the exclusive rights for distribution and operation in mainland China, Hong Kong and Macau of the major international brand, Cole Haan.

時代集團控股有限公司(「本公司」或「時代集團」)及其附屬公司(統稱 「本集團」)為世界頂尖的高端品牌及奢侈手袋、小皮具、旅行用品、鞋履 產品製造商之一,也是大中華區品牌分銷商。本集團主要從事手袋、小皮 具、旅行用品及鞋履產品設計、研發、製造、銷售、零售及批發,提供廣告 及營銷服務,以及物業投資。由二零一一年起,本集團已進駐增長迅速的中 國手袋零售市場,成為垂直整合手袋及小型皮革產品公司。本集團目前擁有 兩個自家品牌,即Tuscan's及Fashion & Joy。除此之外,本集團擁有國際 品牌Cole Haan於中國內地、香港及澳門的獨家分銷及經營權。

CONTENTS

Corporate Information	5
Financial Highlights	6
Chairman's Statement	8
Management Discussion & Analysis	12
Directors' Profile	20
Corporate Governance Report	24
Directors' Report	39
Independent Auditor's Report	55
Consolidated Statement of Profit or Loss	60
Consolidated Statement of Comprehensive Income	61
Consolidated Statement of Financial Position	62
Consolidated Statement of Changes in Equity	63
Consolidated Statement of Cash Flows	65
Notes to Consolidated Financial Statements	67
Summary Financial Information	156

ABOUT TUSCAN'S




In 1974, Mr Antonio Perrotti and Mr Giovanni Starnini co-founded TUSCAN'S in a bid to set the trend with premium leather.

The Italian city of Florence in Tuscany is the cradle of traditional Italian leather craftsmanship. The city has been home to some of the shiniest names in fashion for centuries. Embodying the romantic atmosphere of the terroir, TUSCAN'S lays claim to the rich leatherwork heritage of Florence. TUSCAN'S entered the mainland China and Hong Kong market in 2011, with an aim to spark off a transformation in style that blends Italian style with Eastern fashion and puts personality and classic design to the fore.

ABOUT COLE HAAN

Cole Haan, with its Global headquarters in Greenland, New Hampshire and Creative Center in New York City, is an iconic American lifestyle accessories brand and retailer of premium men's and women's footwear and bags. Cole Haan stands for its commitment to craftsmanship, timeless style and innovative design.



ABOUT FASHION & JOY

Fashion & Joy is a Hong Kong brand of travel luggage and business accessories, designed and expertly crafted for bold young trend-setters who aspire stylish sophistication.

Gearing to the needs of fashion-conscious consumers with a passion for travel, Fashion & Joy presents a collection of luggage and business accessories that juxtapose urban chic and functionality. We believe in travelling with style. Fashion & Joy offers trend lovers, particularly young fashionistas, a unique and pioneering travel experience.

Every Fashion & Joy product is a symbol of the brand's core values: uniqueness, excellent functionality and superb quality. Blending excellent design, functional features and individual character, Fashion & Joy travel goods are your dazzling Generation X statement. Travel is now a stage for your fashionable image.





CORPORATE INFORMATION

BOARD OF DIRECTORS

Executive Directors Mr. Yeung Michael Wah Keung (Chairman)

Dr. Yeung Wo Fai (Chief Executive Officer) Mr. Yeung Andrew Kin (Deputy General Manager)

Non-executive Director

Dr. Lau Kin Shing, Charles

Independent Non-executive Directors

Mr. Yeung Chi Tat Mr. Kwan Po Chuen, Vincent Mr. Lung Hung Cheuk

AUTHORISED REPRESENTATIVES

Dr. Yeung Wo Fai Mr. Yeung Andrew Kin

COMPANY SECRETARY

Mr. Cheung Kai Sun (appointed with effective from 12 December 2022) Mr. Wong Yu Kit (resigned with effective from 12 December 2022)

REGISTERED OFFICE

Grand Pavilion, Hibiscus Way 802 West Bay Road P.O. Box 31119 Grand Cayman KY1-1205 Cayman Islands

HEAD OFFICE AND PRINCIPAL PLACE OF BUSINESS IN HONG KONG

9th Floor, Sitoy Tower 164 Wai Yip Street, Kwun Tong Kowloon, Hong Kong

PRINCIPAL PLACE OF BUSINESS IN THE PEOPLE'S REPUBLIC OF CHINA

The Third Industrial District Qiaotou Village, Houjie Town Dongguan, Guangdong Province The People's Republic of China

BOARD COMMITTEES

Audit Committee Mr. Yeung Chi Tat (Chairman) Mr. Kwan Po Chuen, Vincent Mr. Lung Hung Cheuk

Remuneration Committee

Mr. Lung Hung Cheuk (Chairman) Mr. Yeung Michael Wah Keung Mr. Yeung Chi Tat

Nomination Committee

Mr. Yeung Michael Wah Keung (Chairman) Mr. Kwan Po Chuen, Vincent Mr. Lung Hung Cheuk

Environmental, Social and Governance Committee

Dr. Yeung Wo Fai (Chairman) Dr. Lau Kin Shing, Charles Mr. Yeung Chi Tat Mr. Kwan Po Chuen, Vincent

LEGAL ADVISER AS TO HONG KONG LAWS

Woo Kwan Lee & Lo

PRINCIPAL BANKERS

The Hongkong and Shanghai Banking Corporation Limited Hang Seng Bank Limited Bank of China (Hong Kong) Limited

CAYMAN ISLANDS PRINCIPAL SHARE **REGISTRAR AND TRANSFER OFFICE**

Suntera (Cayman) Limited Suite 3204, Unit 2A, Block 3, Building D, P.O. Box 1586, Gardenia Court, Camana Bay, Grand Cayman KY1-1110 Cayman Islands

HONG KONG BRANCH SHARE **REGISTRAR AND TRANSFER OFFICE**

Union Registrars Limited Suites 3301–04, 33/F., Two Chinachem Exchange Square 338 King's Road, North Point Hong Kong

AUDITORS

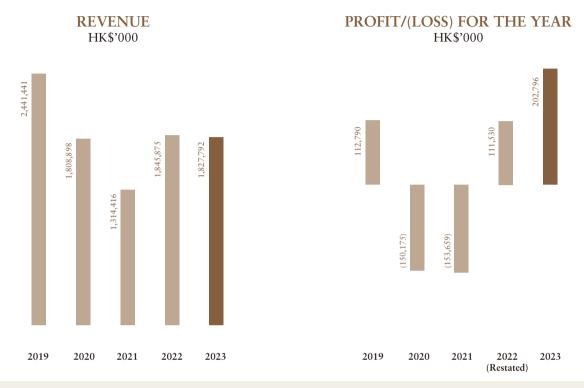
Ernst & Young

STOCK CODE

COMPANY WEBSITE

www.sitoy.com

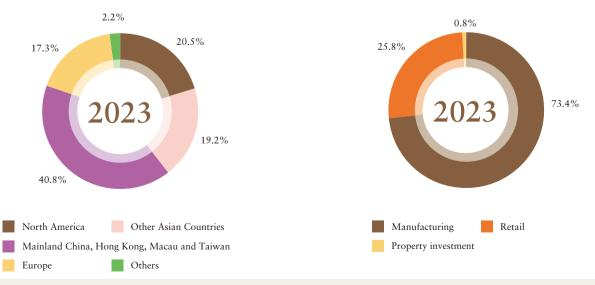
FINANCIAL HIGHLIGHTS



Consolidated revenue decreased by 1.0% year-on-year to HK\$1,827.8 million

2023 REVENUE BY GEOGRAPHICAL SEGMENT

2023 REVENUE BY OPERATING SEGMENT



Geographically, mainland China, Hong Kong, Macau and Taiwan and North America were our two largest markets

FINANCIAL HIGHLIGHTS

Year ended 30 June		
	2023 HK\$'000	2022 HK\$'000 (Restated)
Revenue	1,827,792	1,845,875
Gross profit	605,716	533,975
Profit before tax from continuing operations	258,655	184,695
Profit for the year	202,796	111,530
Net assets per share (note 1) (approximately)	HK\$1.84	HK\$1.83
Basic earnings per share (note 2) (approximately) (HK cents)	21.05	11.60
Diluted earnings per share (note 2) (approximately) (HK cents)	21.05	11.56
Dividends per share (note 3) (HK cents)	11	8
Total assets	2,138,739	2,216,181
Net assets	1,779,748	1,765,651
Current ratio	3.31 times	2.66 times
Quick ratio	2.66 times	1.97 times
Gearing ratio (note 4)	N/A	6.1%
Return on equity	11.4%	6.3%
Return on total assets	9.5%	5.0%

Notes:

- 1. The calculation of the net assets per share amount is based on the net assets as at 30 June 2023 to ordinary equity holders of the Company, and the number of ordinary shares of 965,430,000 in issue as at 30 June 2023 (30 June 2022: 965,430,000).
- 2. The calculation of the basic earnings per share amount is based on the profit for the year ended 30 June 2023 attributable to ordinary equity holders of the Company of approximately HK\$202,796,000 (profit for the year ended 30 June 2022: HK\$111,647,000), and the weighted average number of ordinary shares of 963,539,000 (30 June 2022: 965,430,000) in issue during the year.

The calculation of the diluted earnings per share amount is based on the profit for the years ended 30 June 2023 and 2022 attributable to ordinary equity holders of the Company. The weighted average number of ordinary shares used in the calculation is the number of ordinary shares in issue during the years ended 30 June 2023 and 2022, as used in the basic earnings per share calculation, and the weighted average number of ordinary shares assumed to have been issued at no consideration on the deemed exercise or conversion of all dilutive potential ordinary shares into ordinary shares.

- 3. The Directors (as defined below) recommended the payment of a final dividend of HK7 cents per share for the year ended 30 June 2023 (30 June 2022: HK4 cents). The Directors did not recommended payment of special dividend for the year ended 30 June 2023 (30 June 2022: HK2 cent). Together with the interim dividend of HK4 cents per share for the period ended 31 December 2022 (31 December 2021: HK2 cents), the annual dividends will amount to HK11 cents per share for the year ended 30 June 2023 (30 June 2022: HK8 cents). For more details, please refer to note 13 to the consolidated financial statements of the Group for the year ended 30 June 2023.
- 4. The Group had no outstanding bank and other borrowings as at 30 June 2023 and hence no gearing ratio was presented. Gearing ratio is net debt divided by total capital plus net debt. The Group's net debt consists of interest-bearing bank borrowings, lease liabilities, trade and bills payables and other payables and accruals, less cash and cash equivalents.

Dear Shareholders,

It is my pleasure to present the annual results for the year ended 30 June 2023 ("FY2023" or the "Year under Review") of Sitoy Group Holdings Limited (the "Company" or "Sitoy Group") and its subsidiaries (collectively referred to as the "Group") to you.

OVERALL RESULTS

During the Year under Review, business operation and financial performance of Sitoy Group has achieved satisfactory results. It is mainly due to the improvement of the Group's profit margin from manufacturing business as a result of the depreciation of Renminbi against United States Dollar and the implementation of certain cost control policies in the past few years.

For FY2023, the Group recorded a revenue of approximately HK\$1,827.8 million, representing a slightly decrease of 1.0% as compared to the previous year, while gross profit increased by 13.4% to approximately HK\$605.7 million and gross profit margin amounted to 33.1%. Profit attributable to ordinary equity holders of the Company was approximately HK\$202.8 million. Basic earnings per share were HK21.05 cents. The directors (the "Directors") of the board of the Company (the "Board") proposed payment of a final dividend of HK7 cents per share for FY2023.



RETAIL BUSINESS

During the Year under Review, especially the second half year of FY2023, Hong Kong market showed a strong rebound after the COVID-19 pandemic. The pandemic broadly eased in Hong Kong since early 2023, and the Hong Kong Government had relaxed and cancelled the anti-pandemic measures. Tourists from various Asian countries or areas had been travelling to Hong Kong as a result, which benefited our retail business in Hong Kong. With the distribution of different local governmental subsidies, such as consumption vouchers in Hong Kong, local consumption had increased which had also benefited our retail segment.

In the PRC, the overall growth rate in retail business was lower than expectation. However, online sales had achieved satisfactory results. Thanks to the cost saving polices implemented by the Group during the past few years, we had successfully reallocated our main warehouse from Shanghai to Ying De, which had significantly reduced the operating cost. The Ying De main warehouse has been operating smoothly and is able to support the growing online sales. In the long run, we are considering converting certain facilities and buildings into a logistic center, which would offer storage, quality inspection, and logistical services to external parties.









In order to capture more online sales, the Group continued to strengthen its e-commerce development and most of its brands are already available on Tmall and JD.com as well as their own brand websites. It is expected that e-commerce platforms will become increasingly popular globally. The Group has not only partnered with certain key opinion leaders and entered into the livestreaming sales channels in both Hong Kong and PRC, such as Facebook, Tiktok and Tmall, but also launched its own livestream channels. The Group had successfully built up its own livestream sales team with around 70 people, which had achieved satisfactory results.

In the view that the e-commerce sector will continue to grow in the PRC market, the Group had decided to transform one of the four floors factory building with more than 4,400 square meters in Dongguan to "Sitoy e-Commerce Center", which will serve as a platform to provide all the necessary facilities and support to other brand owners for their e-commerce business. Currently, it is under construction and is expected to have its grand opening in late 2023. Upon completion, Sitoy e-Commerce Center will have livestreaming rooms, retail stores and show rooms. As a result, we expect this will bring extra income to our retail segment. The Group currently has two self-owned brands, TUSCAN'S and Fashion & Joy. We also own the exclusive rights for distribution and operation in mainland China, Hong Kong and Macau of an international brand, Cole Haan. These brands, each with its own brand history and characters and targeting the appetites of different customer groups, covering men's and women's bags, leather goods, shoes, clothing and accessories, have greatly enriched the differentiation of the Group's products.

The Group also made good use of its own product design and development resources. For example, we have set up design teams dedicated to supporting the development of handbags, shoes and other accessories for TUSCAN'S and Fashion & Joy. During FY2023, we had set up a small shoe production workshop of approximately 20 people, which not only serves as a research and development center, but also produces small quantities of shoes.

Revenue from retail business segment increased by 4.2% to approximately HK\$471.8 million as compared to the previous year. Segment profit before tax was approximately HK\$29.4 million, decreasing by 9.5% when compared to previous year of HK\$32.5 million as more discounts were offered to encourage more sales after the pandemic.

MANUFACTURING BUSINESS

Regarding the manufacturing business, during the Year under Review, segment revenue recorded approximately HK\$1,342.5 million, with segment profit before tax of approximately HK\$233.2 million.

Apart from strengthening the relationships with existing customers, we eagerly explored new business opportunities with brand customers from Europe, Asia and mainland China. We are also willing to invest in auto production systems, tools and machines in order to reduce the reliance on manual production, shorten the production lead time, deploy flexible production lines and further enhance our competitiveness. The Group is confident that with its outstanding product quality and prestige and reputation established among high-end European and US brand customers, the Group will maintain a solid position in the market segment of refined craftsmanship of handbags and leather goods.

Cost optimisation is one of the Group's key strategies for maintaining considerable returns. Despite rising labour cost and keener competition, the Group continuously upgrades itself to meet the higher requirements of both existing and new customers, which include sourcing high quality raw materials at competitive prices, upgrading production facilities, continuing to optimise and streamline production procedures to boost competitiveness and satisfying brand customers' demands. The Group has made its best endeavours to tap into new opportunities under a challenging business environment.


PROPERTY INVESTMENT BUSINESS

The Group has maintained stable return from the property investment business. Currently, over 85% of the available-for-rent floors of Sitoy Tower have been leased out. In addition to leasing purpose, a portion of floors of Sitoy Tower was reserved for use as the head office and principal place of business of the Company and product showrooms in Hong Kong. On one hand, it generated a stable and long-term rental income for the Group. On the other hand, it facilitated the presentation of our latest and best product designs and crafts to customers, which helped propel the Group's manufacturing and retail business with contributions in different aspects. Furthermore, the office premises located at Hoi Yuen Road, Kwun Tong and Silvercord, Tsim Sha Tsui, which were originally for our own use, were transferred to investment properties in 2017 and in 2019 respectively, and were fully rented out, continuing to bring a stable rental income to the Group. During the Year under Review, property investment segment has generated segment revenue of approximately HK\$13.5 million and incurred a segment profit before tax of approximately HK\$0.5 million.

PROSPECT

The global market for leather product business is tough as the overall economy goes through considerable changes, amidst geopolitical factors, inflation, market volatility and tight labour markets which had slowed down global growth.

In respect of the supply chain, in order to align with the Group's development needs under its core strategies, we continued to intensify our efforts in resource consolidation. Through consolidation and evaluation of our supply chain resources, the Group continued to work diligently on the establishment of its own supply chain system and committed to gradually instilling the core industrial capabilities, which has hence strengthened its own supply chain management. We will continue to focus on the efficiency of our sales channels and strive to increase the efficiency of our product and retail operation, and will continue to expand the stores with high efficiency and reinforce the online and offline integrated operation model by consolidating layout of sales channels and further enhancing our store operation standards.



In order to diversify the geographical risk of our manufacturing business, we will expand our production facility to Indonesia, which will broaden not only our manufacturing product range, but also the price range, as well as meeting the mass production demands of our brand customers. We had purchased a piece of land of about 22,000 square meters and a factory with more than 15,000 square meters is expected to be built on such land. Trail production is scheduled in mid-2024 and we expect this factory will begin operations during the financial year of 2024/2025. We may further expand our production facilities in Southeast Asian countries in order to attract more new brand customers, especially those from North America.

Thanks to our well established retail network in the PRC in the past ten years, both offline stores and online channels. We are considering to expand our online market to other Asian countries, through Tiktok, such as Malaysia, we expect our retail segment to achieve a satisfactory growth in the next few years together with the Sitoy e-Commence Center and our own livestreaming sales. We believe retail segment will become another major profit stream and bring considerable profit to the Group in the near future. We are open to any potential brand acquisitions which fits into our brand portfolio.

We are confident in the future business environment, it is no doubt that it will be challenging, however, the Group is led by an experienced management team, guided by business improvement plans and combined with our product cost control measures that will optimise overall cost structure, and together with our competitive advantages and strong financial fundamentals, we are confident that we can maintain healthy and profitable results.

Finally, I would like to take this opportunity to express heartfelt thanks to the shareholders, clients, suppliers, customers and other parties for their steadfast support to the Group, and to my fellow Board members, management team and all staff members for their hard work during this period. Sitoy Group will aspire to higher achievements in order to bring greater returns to the shareholders.

Yeung Michael Wah Keung Chairman

Hong Kong 25 September 2023

BUSINESS REVIEW

Retail business (continuing operations)

Revenue generated from this segment increased by approximately 4.2% year-on-year to approximately HK\$471.8 million for FY2023 and recorded segment profit before tax of approximately HK\$29.4 million when compared to previous year of approximately HK\$32.5 million. It was mainly because more discounts were offered to capture sales.

In order to capture the growing demand in the retail business, the Group has adopted various immediate measures, such as reviewing the current brand portfolio and point-of-sales network, improving organisation structure to achieve better resource allocation and setting up our own e-commerce team, thereby maintaining the Group's strength for its long term development.

The Group operated three brands as at 30 June 2023. TUSCAN'S and Fashion & Joy are self-owned brands of the Group. TUSCAN'S is a brand of high quality handbags originated in Italy, while Fashion & Joy is a self-developed brand focusing on stylish travel luggage and business accessories designed and expertly crafted for bold and young trend-setters. In view of the growing demand for fashion goods, the Group took a bold move and started to enrich its brand portfolio by obtaining exclusive rights for distribution and operation of the global brand, Cole Haan, in mainland China, Hong Kong and Macau.

On the digital front, the Group continued to strengthen the development of its e-commerce platforms with most of its brands already available on Tmall and JD.com or their own brand websites and also our livestream channels. We have also co-operated with different key opinion leaders on Facebook and Tiktok. It is expected that e-commerce platforms will become more and more popular globally.

Manufacturing business

During FY2023, the Group's purchase orders received from its external customers have slightly decreased by approximately 2.7% when compared to the previous year. The manufacturing business has generated segment revenue from external customers of approximately HK\$1,342.5 million with segment profit before tax of approximately HK\$233.2 million when compared to previous year of HK\$150.3 million. It was mainly due to the depreciation of Renminbi against United States dollar.

The following strategies were adopted by the Group, which were well recognised:

- (1) Market and Product Diversifications: more than five years ago, we began to diversify our market reach. Currently, the proportion of revenue from North America, Europe and Asian markets are more evenly distributed. Our facilities produce handbags, small leather goods and traveling goods, which fulfill various needs of our customers;
- (2) Maintaining Our Core Competitiveness: with the lead by a capable and experienced management team, we are not only able to provide higher level of craftsmanship and reliable supply chain management, but also top quality products and credibility to our customers; and
- (3) Production Flexibilities: with our different product plants in the PRC, we are able to manage our production lines to fit various production requirements. Our overseas plant in Indonesia is expected to contribute extra revenue in the financial year 2024/2025, which will offer alternatives to our new customers, especially those brand customers from North America.

Property investment business

The Group expanded into the property investment market in 2016 by acquiring a 20-storey office building, now named as "Sitoy Tower", located in East Kowloon at 164 Wai Yip Street, Kwun Tong, Kowloon, Hong Kong. Prime office locations such as Central, Causeway Bay and nearby areas are occupied by enterprises and companies from the financial industry. Tenants from other industries, therefore, have to seek prime offices in other areas, such as East Kowloon, which are getting popular because of convenient locations, well-connected transportation options, and abundant lifestyle offerings such as shopping centres and entertainment facilities. In addition, the Company's office premises located at 4-5th Floors, The Genplas Building, 56 Hoi Yuen Road, Kwun Tong ceased to be for own use and was transferred to investment properties for rental income and capital appreciation purpose in early 2017. In 2019, the Group transferred its self-use property located at No. 1011, 10th Floor, Tower 1, Silvercord, No. 30 Canton Road, Tsim Sha Tsui, Kowloon, Hong Kong, to investment property for rental income and capital appreciation purpose. The property investment segment is expected to generate stable returns for the Group. The property investment business has generated revenue of approximately HK\$13.5 million with segment result of profit before tax of approximately HK\$0.5 million during FY2023 as a result of net fair value loss on the investment properties of approximately HK\$7.3 million.

PRODUCT RESEARCH, DEVELOPMENT AND DESIGN

The internal Creative Centre and R&D Centre of the Group offer customers one-stop design, research, development and manufacturing solutions, which help the Group serve its customers in response to fast changing consumer preferences and fashion trends as well as to develop and manufacture products with complex designs. By offering customers value-added services and high level of craftsmanship, the Group will strengthen its competitive edge in the industry, which in turn will attract and retain leading international and mainland Chinese brands of high-end and luxury products as our customers. In the future, the Group shall continue to source high quality raw materials at competitive prices, enhance the production machines, tools and systems and continue to optimise and streamline production procedures, ensure and stabilise the product qualities and reduce the reliance on labours to boost competitiveness of the Group and satisfy brand customers' demands.

FINANCIAL REVIEW

Revenue

The Group's revenue decreased slightly by approximately 1.0% to approximately HK\$1,827.8 million for FY2023 from approximately HK\$1,845.9 million for the year ended 30 June 2022 ("FY2022").

Cost of sales

Cost of sales of the Group decreased by approximately 6.8% to approximately HK\$1,222.1 million for FY2023 from approximately HK\$1,311.9 million for FY2022. The decrease in cost of sales was mainly due to the depreciation of Renminbi against United States dollar.

Gross profit and gross profit margin

Gross profit increased by approximately 13.4% to approximately HK\$605.7 million for FY2023 from approximately HK\$534.0 million for FY2022. The gross profit margin increased to approximately 33.1% for FY2023 from approximately 28.9% for FY2022. It was mainly benefiting from the tight production cost control policies implemented in the past few years and the depreciation of Renminbi against United States dollar, which improved the gross profit margin to a certain extent.

Other income and gains

Other income and gains increased by approximately 53.8% to approximately HK\$57.8 million for FY2023 from approximately HK\$37.6 million for FY2022. It was mainly due to the depreciation of Renminbi against United States dollar, which recorded exchange gain of approximately HK\$40.4 million (FY2022: HK\$15.6 million).

Selling and distribution expenses

Selling and distribution expenses increased by approximately 15.9% to approximately HK\$182.3 million for FY2023 from approximately HK\$157.2 million for FY2022. The increase was primarily attributable to the launch of certain marketing activities of the retail business.

Administrative expenses

Administrative expenses slightly decreased by approximately 4.7% to approximately HK\$206.4 million for FY2023 from approximately HK\$216.5 million for FY2022.

Other expenses

Other expenses increased to approximately HK\$13.0 million for FY2023 from approximately HK\$1.5 million for FY2022. The increase was mainly due to higher fair value loss of approximately HK\$7.3 million in respect of the investment properties was recognized (FY2022: HK\$0.2 million).

Income tax expense

Under the current laws of the Cayman Islands and the British Virgin Islands, the Group is not subject to tax on its income or capital gains in the Cayman Islands and the British Virgin Islands. In addition, any payments of dividends are not subject to withholding tax in the Cayman Islands or the British Virgin Islands.

Hong Kong profits tax as applicable to the Group was 16.5% for the years ended 30 June 2023 and 2022 on the estimated assessable profits arising in or derived from Hong Kong during the relevant year.

Macau Complementary Income Tax has not been provided for as the Group had no assessable profit arising in Macau during FY2023 (2022: nil).

The PRC corporate income tax was based on a statutory rate of 25% (FY2022: 25%) of the assessable profit of all the subsidiaries incorporated in the PRC as determined in accordance with the PRC Corporate Income Tax Law, which was approved and became effective on 1 January 2008.

Profit for the year

The Group recorded net profit for the year of approximately HK\$202.8 million for FY2023 when compared to the profit for the year in 2022 of approximately HK\$111.5 million (profit from continuing operations of approximately HK\$150.4 million and loss from discontinued operation of approximately HK\$38.9 million). The significant improvement is mainly due to 1) an increase in the Group's profit margin from manufacturing business due to the depreciation of Renminbi against United States Dollar; and 2) the completion of the disposal of a loss-making business.

Discontinued operation

With the disposal of the entire issued share capital of Viva China Premium Brands Limited (formerly known as "Sitoy AT Holdings Company Limited") and its subsidiaries (collectively, the "Target Group"), as per accounting treatment, the Group has reclassified the Target Group as discontinued operation.

During the period from 1 July 2022 to the date of disposal, the Target Group incurred loss of approximately HK\$38.9 million for FY2022 which was included in non-operating items.

Details of the disposal has been set out in note 12 to the consolidated financial statements of the Group for FY2023.

Investment properties

Details of investment properties of the Group with carrying amounts of approximately HK\$692.5 million and HK\$699.8 million as at 30 June 2023 and 30 June 2022 respectively are as follows:

As at 30 June 2023 and 2022

Property	Address	Use	Lease term
Ground to 6th and 11th to 20th Floors, Sitoy Tower	Ground to 6th and 11th to 20th Floor, Sitoy Tower, No. 164 Wai Yip Street, Kwun Tong, Kowloon, Hong Kong (Kwun Tong Inland lot number 316)	Commercial (for rental income and capital appreciation purposes)	Medium term lease
4th to 5th Floors, The Genplas Building	4th to 5th Floor, The Genplas Building, 56 Hoi Yuen Road, Kwun Tong, Kowloon, Hong Kong (Kwun Tong Inland lot number 58)	Industrial (for rental income and capital appreciation purposes)	Medium term lease
No. 1011, 10th Floor, Tower 1, Silvercord	No. 1011, 10th Floor, Tower 1, Silvercord, No. 30 Canton Road, Tsim Sha Tsui, Kowloon, Hong Kong (Kowloon Inland lot number 10456)	Commercial (for rental income and capital appreciation purposes)	Medium term lease

Sitoy Tower is a trendy office tower with a total gross floor area of approximately 70,000 square feet. 7th to 10th Floors are for the Group's own use as the Group's head office, showrooms for merchandise display and market week, whilst the remaining floors of Sitoy Tower are leased out for rental income.

During the year ended 30 June 2017, the Company's offices located at 4th to 5th Floors, The Genplas Building, 56 Hoi Yuen Road, Kwun Tong, Kowloon, Hong Kong (with a gross floor area of approximately 9,710 square feet) ceased for the Group's own use and were leased out for rental purpose.

During the year ended 30 June 2019, the Company's office located at No. 1011, 10th Floor, Tower 1, Silvercord, No. 30 Canton Road, Tsim Sha Tsui, Kowloon, Hong Kong (with a gross floor area of approximately 2,060 square feet) ceased for the Group's own use and was leased out for rental income.

Cash and cash equivalents

Cash and cash equivalents increased by approximately 28.3% to approximately HK\$403.9 million as at 30 June 2023. The increase was mainly due to increase in net cash flow generated from operating activities.

Capital expenditure

For FY2023, capital expenditure of the Group amounted to approximately HK\$14.7 million, primarily due to the expansion of retail business.

Significant investments

The Group had no significant investments held during FY2023.

Material acquisitions and disposals of subsidiaries, associates and joint ventures The Group had no other material acquisitions or disposals of subsidiaries, associates or joint ventures during FY2023.

Treasury policy

The Group adopts treasury policy that aims to better control its treasury operations and lower borrowing cost. As such, the Group endeavours to maintain an adequate level of cash and cash equivalents to address short term funding needs. The Board would also consider various funding sources depending on the Group's funding needs to ensure that the financial resources have been used in the most cost-effective and efficient way to meet the Group's financial obligations. The Board reviews and evaluates the Group's treasury policy from time to time to ensure its adequacy and effectiveness.

Liquidity and financial resources

The liquidity and financial resources position of the Group remains strong as it continues to adopt a prudent approach in managing its financial resources. The Group's cash and cash equivalents as at 30 June 2023 amounted to approximately HK\$403.9 million (FY2022: HK\$314.8 million), which are mainly denominated in Hong Kong dollars, Renminbi, Euro and US dollars. Based on the Group's steady cash inflow from operations coupled with sufficient cash and bank balances and readily available banking facilities, the Group has sufficient financial resources and a strong cash position to satisfy working capital requirements for business development, operations and capital expenditure. New investment opportunities, if any, would be funded by the Group's internal resources. The Group had no outstanding bank and other borrowings as at 30 June 2023 and hence no gearing ratio was presented (FY2022: 6.1%). The gearing ratio represents net debt divided by total capital plus net debt. The Group's net debt consists of interest-bearing bank borrowings, lease liabilities, trade and bills payables and other payables and accruals, less cash and cash equivalents.

Foreign exchange risk

The Group had transactional currency exposures for FY2023. Such exposures arose from sales or purchases by operating units in currencies other than the units' functional currency. During FY2023, 72.9% (FY2022: 74.1%) of the Group's sales were denominated in currencies other than the functional currency of the operating units making the sale, whilst approximately 89.0% (FY2022: 83.3%) of the costs were denominated in the units' functional currency.

Most of the transactions of the Group were denominated in Hong Kong dollars, US dollars, Euro and Renminbi. The Group is exposed to foreign exchange risk arising from exposure in the US dollars, Euro and Renminbi against Hong Kong dollars.

It is the Group's consistent policy to centralize foreign exchange management to monitor total foreign currency exposure, to net off affiliate positions, and, if necessary, to consolidate hedging transactions with banks. In addition, various bank facilities have been arranged in these currencies, to meet our daily operating expenses and capital investment requirements. Hence, in our operating business model, the Group's revenue is mostly matched to the currencies of the outlay. As far as possible, the Group aims to achieve natural hedging by investing and borrowing in the functional currencies. Where a natural hedge is not possible, the Group will mitigate foreign exchange risks via appropriate foreign exchange forward contracts.

As at 30 June 2023 and 2022, the Group did not have any outstanding foreign exchange forward contract.

Pledge of assets

As at 30 June 2023, approximately HK\$24.8 million of time deposits were pledged as security for banking facilities available to the Group (FY2022: HK\$46.9 million).

Inventory turnover days

Inventory turnover days decreased to 80 days for FY2023 from 97 days for FY2022.

Trade receivables turnover days

Trade receivables turnover days increased to 77 days for FY2023 from 62 days for FY2022. The Group did not experience any significant credit risks due to strict credit control policies.

Trade and bills payables turnover days

Trade and bills payables turnover days decreased to 75 days for FY2023 from 78 days for FY2022. Trade payables are non-interest bearing and are generally settled within 90 days.

Off-balance sheet commitments and arrangements and contingent liabilities

As at 30 June 2023, the Group did not have any material off-balance sheet commitments and arrangements and contingent liabilities.

EMPLOYEES

As at 30 June 2023, the Group had about 4,500 employees. In addition to the basic salaries, performance bonuses will be offered to those staff members with good performance. The PRC subsidiaries of the Company are subject to social insurance, provident housing fund and certain other employee benefits in accordance with PRC laws and regulations. The Group also adheres to statutory employment standards and those requested by customers, such as minimum wage levels and maximum working hours. Moreover, the Group provides staff quarters for most employees and, in the case of certain senior employees, family quarters. The Group also provides various amenities and recreation facilities such as canteens, sports grounds, library and internet center for its employees. The Group will continue to improve the working environment in the manufacturing facilities and the living qualities for its staff. The Directors believe that the remuneration packages and fringe benefits offered by the Group to its staff members are competitive in comparison with market standards and practices. Since human resource management is an important factor in maintaining and further enhancing the Group's strong expertise and know-how in the craftsmanship of handbags, small leather goods and travel goods, the in-house employee training center provides pre-job training programs to the new recruits before they are assigned to work at the manufacturing facilities of the Group. From time to time, different levels of on-the-job training will be provided to the employees to broaden their skills and enhance their productivity.

The Company also adopted a share option scheme approved on 15 November 2011 and a share award scheme approved on 12 July 2018 for the purpose of, among other things, recognition of employees' contribution. Details have been set out in the sections headed "Share Option Scheme" and "Share Award Scheme" below in the Directors' Report.

EXECUTIVE DIRECTORS

Mr. Yeung Michael Wah Keung, aged 74, is an executive Director, the Chairman, a member of remuneration committee and the chairman of nomination committee of the Company. He was appointed as a Director on 21 February 2008. He has been with the Group since its establishment in the 1970's and is one of the founders. He is responsible for the Group's overall business development, strategic planning and corporate management.

He has over 51 years of experience in the handbag and leather goods industry, and has focused on manufacturing luxury branded handbags and small leather goods for more than 21 years. He is currently a director of certain subsidiaries of the Group. He is the brother of Dr. Yeung Wo Fai, an executive Director, the chief executive officer and a substantial shareholder of the Company. He is also the father of Mr. Yeung Andrew Kin, an executive Director and deputy general manager of the Group. He is also a substantial shareholder of the Company within the meaning of Part XV of the Securities and Futures Ordinance (the "SFO").

Dr. Yeung Wo Fai, aged 70, is an executive Director, the chief executive officer and the chairman of environmental, social and governance committee of the Company. He holds a Doctorate degree in Business Administration from the Lincoln University College of Malaysia. He was appointed as a Director on 21 February 2008 and is also one of the founders. He has been with the Group since 1974. He is responsible for the overall daily operations of the Group's business. He is also responsible for product development, marketing and administration of the Group.

He has over 45 years of experience in the handbag and leather goods industry, and has focused on manufacturing luxury branded handbags and small leather goods for more than 18 years. He is currently a director of certain subsidiaries of the Group. He is the brother of Mr. Yeung Michael Wah Keung, an executive Director, the Chairman and a controlling shareholder of the Company. He is also the uncle of Mr. Yeung Andrew Kin, an executive Director and deputy general manager of the Group. He is also a substantial shareholder of the Company within the meaning of Part XV of the SFO.

Mr. Yeung Andrew Kin, aged 49, is an executive Director of the Company, head of retail and deputy general manager of the Group. He is in charge of the retail business of the Group. He joined the Group in September 1999 and was appointed as a Director on 23 May 2011. He is responsible for the overall operations and strategic planning of the retail business of the Group. He is also responsible for the corporate management and business development of the retail business of the Group. He graduated from Simon Fraser University, British Columbia, Canada with a bachelor's degree of science in 1999.

He has over 24 years of experience in handbag and leather goods industry and has focused on strategic planning and business development for more than 17 years. Before he started focusing on the development of the Group's retail business, he had held various positions in the Group in relation to sales and marketing and merchandising. He is currently a director of certain subsidiaries of the Company. He is the son of Mr. Yeung Michael Wah Keung, an executive Director, the Chairman and a controlling shareholder of the Company. He is also the nephew of Dr. Yeung Wo Fai, an executive Director, the chief executive officer and a substantial shareholder of the Company.

NON-EXECUTIVE DIRECTOR

Dr. Lau Kin Shing, Charles, aged 68, is a non-executive Director and a member of environmental, social and governance committee of the Company. He was appointed as a Director on 1 June 2017. He was re-designated from an executive Director to a non-executive Director on 1 August 2021. He holds a Doctorate degree in Business Administration from the Newcastle University of Australia, Master degree in Information System Management from the National University of Ireland, and a Bachelor degree in Accounting from the Curtin University of Technology, Australia. He is a Chartered Accountant (New Zealand), Certified Internal Auditor (US), and also a member of the Association of Chartered Certified Accountants and the Hong Kong Institute of Certified Public Accountants and a fellow member of CPA Australia. He possesses about 30-year executive experiences in corporate control, financial management, risk management and internal control gained from international listed companies. Before joining the Group in 2015, he held key corporate executive position in various conglomerates, including: vice president of China Resources Beer (Holdings) Company Limited (Stock Code: 291, formerly known as China Resources Enterprise, Limited), deputy head of internal audit for Hutchison Whampoa Limited, and chief financial officer and company secretary of Miramar Hotel and Investment Company, Limited (Stock Code: 71). He was also the chief financial officer of the Group, company secretary and authorised representative of the Company before he resigned from the above positions with effect from 29 September 2020.

Dr. Lau has been appointed as an independent non-executive director of KOS International Holdings Limited (stock code: 8042), a company whose shares are listed on GEM of The Stock Exchange of Hong Kong Limited (the "Stock Exchange"), with effect from 1 February 2021. He has been appointed as an independent director of Lingyi Itech (Guangdong) Company Limited* (廣東領益智造股份有限公司) (stock code: 02600), a company whose shares are listed on the Shenzhen Stock Exchange, with effect from 6 July 2021. He has been appointed as an independent non-executive director of Zibuyu Group Ltd (stock code: 2420), a company whose shares are listed on Main Board of the Stock Exchange, with effect from 13 October 2022. He has been appointed as an independent non-executive director of China Financial Leasing Group Limited (stock code: 2312), a company whose shares are listed on Main Board of the Stock Exchange, with effect from 11 September 2023. He has also been appointed as an independent director of Nature Wood Group Limited (stock code: NWGL), a company whose shares are listed on NASDAQ Stock Exchange of the United States, with effect from 12 September 2023.

INDEPENDENT NON-EXECUTIVE DIRECTORS

Mr. Yeung Chi Tat, aged 53, is an independent non-executive Director, the chairman of audit committee and a member of remuneration committee and environmental, social and governance committee of the Company. He was appointed as an independent non-executive Director on 15 November 2011.

He possesses extensive experience in auditing, corporate restructuring and corporate finance. He worked at a major international accounting firm for over 10 years and then worked for various Hong Kong listed companies as vice-president, chief financial officer, financial controller and/or company secretary. He is an independent non-executive director of Birmingham Sports Holdings Limited (stock code: 2309), Beijing Capital Grand Limited (stock code: 01329) and ImmuneOnco Biopharmaceuticals (Shanghai) Inc. (stock code: 01541), all of which are listed on the Main Board of the Stock Exchange. He was an independent non-executive director of ANTA Sports Products Limited (stock code: 2020) from February 2007 to June 2018, Boer Power Holdings Limited (stock code: 1685) from September 2010 to June 2020, both of which are listed on the Main Board of the Stock Exchange, and Guodian Technology & Environment Group Corporation Limited (stock code: 1296), a company formerly listed on the Main Board of the Stock Exchange, from August 2017 to June 2022. He was an independent director of New Hope Dairy Co., Ltd. (stock code: 002946) from December 2016 to June 2023, a company whose shares are listed on the Shenzhen Stock Exchange.

^{*} The English company name is for identification purpose only.

He graduated from the University of Hong Kong with a bachelor's degree of business administration and obtained a master's degree in professional accounting with distinction from Hong Kong Polytechnic University. He is a fellow member of the Institute of Chartered Accountants in England and Wales, the Hong Kong Institute of Certified Public Accountants and the Association of Chartered Certified Accountants, and a Certified Public Accountant practicing in Hong Kong. He is currently the President (2022-2023) and Executive council member of the Hong Kong Independent Non-executive Director Association.

Mr. Kwan Po Chuen, Vincent, aged 64, is an independent non-executive Director, a member of each of audit committee, nomination committee and environmental, social and governance committee of the Company. He was appointed as an independent non-executive Director on 15 November 2011. He graduated from the University of Hong Kong with a bachelor's degree in social sciences in 1983, from the University of London with a bachelor's degree in laws in 1987, from the University of Hong Kong with a master's degree in laws in 1992, from the University of London with a master's degree of science in financial management in 1998, from the University of South Australia with a master's degree in advanced business practice in 2006 and from the Medical School of the University of Hong Kong with a master degree in medical sciences (distinction) in 2022.

He has more than 30 years of experience in the legal and accounting profession with extensive experience in real estate, corporate finance and compliance matters. From 1983 to 1987, he worked as an accounting officer and later auditor of the Treasury and Audit Departments of the Hong Kong government and from 1988 to 1993, he worked as trainee solicitor and associate of Deacons. From 1993 to 1996, he was an executive director of Chuang's Consortium International Limited (stock code: 367), a company listed on the Main Board of the Stock Exchange. From 1997 to 2012, he was the general manager (legal and secretarial) of Sino Land Company Limited (stock code: 83), a company listed on the Main Board of the Stock Exchange. From 2012 to 2015, he was the consultant of the then Messrs. Gallant Y T Ho & Co (now known as Gallant). He is currently a consultant of Messrs. LCP Lawyers.

He is a solicitor qualified in Hong Kong since September 1990. He is also qualified to practise laws in England and Australia since 1991. He is a fellow member of the Hong Kong Institute of Certified Public Accountants and a fellow member of the Institute of Chartered Accountants in England and Wales. He also served as a member of the board of review (Inland Revenue Ordinance) from 2003 to 2011 and as a member of the then insider dealing tribunal from 2005 to 2009 and as a member of the advisory group on company formation, registration, re-registration and company meeting and administration provisions of the rewrite of Companies Ordinance from 2006 to 2009 and has recently served as a member of the market misconduct tribunal. He is also a member of the revenue law committee of the Law Society of Hong Kong. In 2014, he was appointed as the Chairman of the Financial and Regulatory Affairs Committee of the Chamber of Hong Kong Listed Companies (now retired but remains as a member). He has also written many articles that were published in Momentum, the official magazine of the Chamber of Hong Kong Listed Companies. He is also a regular speaker on corporate finance and compliance matters. Mr. Kwan is also a council member of the Hong Kong Independent Non-executive Director Association.

Mr. Lung Hung Cheuk, aged 76, is an independent non-executive Director, the chairman of remuneration committee, a member of each of audit committee and nomination committee of the Company. He was appointed as an independent non-executive Director on 15 November 2011. He is a retired chief superintendent of the Hong Kong Police Force. He joined the Hong Kong Police Force in 1966 as a probationary inspector at the age of 19. He was promoted to the rank of chief inspector in 1980, superintendent in 1986, senior superintendent in 1993 and chief superintendent in 1997. He had served in various police posts, namely Special Branch, Police Tactical Unit, Police Public Relations Branch and in a number of police divisions at management level. Prior to his retirement in April 2002, he was the commander of Sham Shui Po Police District.

He was also the secretary of the Superintendents' Association of the Hong Kong Police Force from 1993 and later the chairman from 1998 to 2001. The membership of the Superintendents' Association comprises the top management of the Hong Kong Police Force from superintendents to chief superintendents of the Hong Kong Police Force. He was awarded the Police Meritorious Service Medal by the Chief Executive of Hong Kong in 2000.

He is currently an independent non-executive director of Winfull Group Holdings Limited (formerly known as Richfield Group Holdings Limited, stock code: 183), a company listed on the Main Board of the Stock Exchange. He was an independent non-executive director of Ascent International Holdings Limited (formerly known as Chanco International Group Limited, stock code: 264), a company listed on the Main Board of the Stock Exchange, from 21 September 2015 to 23 December 2015. He was an independent non-executive director of HJ Capital (International) Holdings Company Limited (stock code: 982, formerly known as iOne Holdings Limited), a company listed on the Main Board of the Stock Exchange, from 18 September 2009 to 21 July 2014.

SENIOR MANAGEMENT

Various businesses and functions of the Company are respectively under the direct responsibilities of the Executive Directors who are regarded as senior management of the Company.

The Company is committed to the establishment of good corporate governance practices and procedures with a view to being a transparent and responsible organization which is open and accountable to the shareholders of the Company. The Board strives to adhere to the principles of corporate governance and has adopted sound corporate governance practices to meet the legal and commercial standards, focusing on areas such as risk management and internal control, fair disclosure and accountability to all shareholders of the Company to ensure the transparency and accountability of all operations of the Company. The Board will continue to review and improve the corporate governance practices of the Group from time to time to ensure that the Group is led by an effective Board in order to optimize return for the shareholders of the Company.

ADOPTION AND COMPLIANCE OF CORPORATE GOVERNANCE PRACTICES

The Board has adopted a set of corporate governance practices which aligns with or is more restrictive than the requirements set out in the Corporate Governance Code (the "CG Code") contained in Appendix 14 to the Rules Governing the Listing of Securities on the Stock Exchange (the "Listing Rules"). The Board is of the view that the Company has complied with the code provisions set out in the CG Code for FY2023, except for the following deviation from provision B.2.4(b) of the CG Code which is explained below:

Pursuant to code provision B.2.4(b) of the CG Code as set out in Appendix 14 of the Listing Rules, the Company should appoint a new independent non-executive Director, if all independent non-executive Directors on Board are long serving independent non-executive Directors for more than 9 years for the financial year commencing on or after 1 January 2023.

As Mr. Yeung Chi Tat, Mr. Kwan Po Chuen, Vincent and Mr. Lung Hung Cheuk have served as independent non-executive directors of the Company for more than 9 years, the Company is in the process of identifying suitable candidates and seeking to recruit one or more independent non-executive Director(s) to meet the requirement under code provision B.2.4(b) by 31 December 2023.

DIRECTORS' AND RELEVANT EMPLOYEES' SECURITIES TRANSACTIONS

The Company has adopted the Model Code for Securities Transactions by Directors of Listed Issuers (the "Model Code") as set out in Appendix 10 to the Listing Rules as its code of conduct governing securities transactions by the Directors.

Specific enquiry has been made of all Directors and all Directors have confirmed that they had fully complied with the required standard set out in the Model Code for FY2023.

Relevant employees who are likely to be in possession of inside information of the Group are also subject to compliance with written guidelines on no less exacting terms than those in the Model Code.

No incident of non-compliance with these guidelines by the relevant employees was noted by the Company during FY2023.

BOARD OF DIRECTORS

As at the date of this report, the Board comprises seven Directors, consisting of three executive Directors, one non-executive Director, and three independent non-executive Directors.

Biographical information of the Directors and the details of the composition of the Board are set out below and in the sections headed "Corporate Information", "Directors' Profile" and "Directors' Report" respectively of this annual report.

The Board delegates day-to-day operations of the Group to the management. Both the Board and the management have clearly defined authorities and responsibilities under various internal control and check-and-balance mechanisms.

The Board monitors the development and financial performance and sets strategic directions of the Group's business.

Matters including material investment decisions, approving financial statements, declaration of dividend, are reserved to the Board. The management implements the Board's decisions, makes business proposals and reports to the Board on the overall performance of the Group. Daily operations and administration of the business are delegated to the executive Directors and the management of the Company.

During the year, five regular Board meetings were held. Among others, the following key issues were discussed in the Board meetings:

- considered and approved the annual results and report of the Group for the year ended 30 June 2022;
- considered and discussed the quarterly results of the Group for three months ended 30 September 2022;
- considered and approved the interim results and report of the Group for the six months ended 31 December 2022;
- considered and discussed the quarterly results of the Group for nine months ended 31 March 2023; and
- considered and approved grant of share awards on 26 June 2023.

At least 14 days' notice of a regular Board meeting should be given to all Directors to provide them with an opportunity to attend and all Directors are given an opportunity to include matters in the agenda for a regular meeting. Board papers are dispatched to the Directors at least three days before the meeting to ensure that they have sufficient time to review the papers and be adequately prepared for the meeting.

The Chairman conducts the proceedings of the Board at all Board meetings. He ensures that sufficient time is allocated for discussion and consideration of each item on the agenda and that equal opportunities are given to the Directors to speak and express their views and share their concerns. All Directors have access to the Company Secretary, who is responsible for ensuring that the Board procedures are complied with and for advising the Board on compliance matters.

During the year, the respective attendances of the Directors at the above Board meetings and the annual general meeting held on 21 November 2022 are set out in the table below:

	Attend	ance
Name of Directors	Board Meetings	Annual General Meeting
Executive Directors		
Mr. Yeung Michael Wah Keung	5/5	\checkmark
Dr. Yeung Wo Fai	5/5	\checkmark
Mr. Yeung Andrew Kin	5/5	1
Non-executive Director		
Dr. Lau Kin Shing, Charles	5/5	1
Independent Non-executive Directors		
Mr. Yeung Chi Tat	5/5	✓
Mr. Kwan Po Chuen, Vincent	5/5	\checkmark
Mr. Lung Hung Cheuk	5/5	\checkmark

The Company has received confirmations of independence from all independent non-executive Directors pursuant to Rule 3.13 of the Listing Rules. All of them meet the independence criteria set out in Rule 3.13 of the Listing Rules. Thus, the Board considers that they are independent.

The Company has also received confirmations from all Directors that they have given sufficient time and attention to the affairs of the Company for the year. Directors have disclosed to the Company the number and nature of offices held in Hong Kong or overseas listed public companies or organizations and other significant commitments, with the identity of the public companies or organizations and an indication of the time involved. The Board regularly reviews whether each Director has devoted sufficient time to the discharge of his or her duties and responsibilities and the contribution he or she has made to the Company.

Except for the family relationship between Mr. Yeung Michael Wah Keung, Dr. Yeung Wo Fai and Mr. Yeung Andrew Kin as disclosed in Directors' Profile on pages 20 to 23 of this annual report, there is no financial, business, family or other material or relevant relationship between Board members.

DIRECTORS' TRAINING

During the year, all Directors participated in continuous professional development to develop and refresh their knowledge and skills by attending in-house briefings, attending training, giving talks and reading materials on topics relevant to the business of the Company and the director's duties and responsibilities, etc. The Directors had provided to the Company their records of training received. The areas of training received by each Director are set out in the table below.

	Area of Training
	Corporate
Name of Directors	governance and Listing Rules update
Executive Directors	
Mr. Yeung Michael Wah Keung	1
Dr. Yeung Wo Fai	1
Mr. Yeung Andrew Kin	\checkmark
Non-executive Director	
Dr. Lau Kin Shing, Charles	\checkmark
Independent Non-executive Directors	
Mr. Yeung Chi Tat	1
Mr. Kwan Po Chuen, Vincent	1
Mr. Lung Hung Cheuk	✓

CHAIRMAN AND CHIEF EXECUTIVE OFFICER

The roles of Chairman and the Chief Executive Officer are held separately by Mr. Yeung Michael Wah Keung and Dr. Yeung Wo Fai. The Chairman is responsible for leading the Board in respect of the overall development strategy of the Group. The Chief Executive Officer is delegated with the authorities to manage the day-to-day operation of the Company.

NON-EXECUTIVE DIRECTORS

Each of the independent non-executive Directors and the non-executive Director have entered into an appointment letter with the Company pursuant to which each of them is appointed for service with the Company for a term of three years until 5 December 2023 and 31 July 2024, respectively. Their terms of appointment shall be subject to the rotational retirement provision of the articles of association of the Company.

Pursuant to code provision B.2.3 of the CG Code as set out in Appendix 14 of the Listing Rules, for an independent nonexecutive director who has served more than nine years, the recommendation for the re-appointment of such independent non-executive director by the nomination committee to the Board for such independent non-executive director to stand for election at a general meeting shall state why the nomination committee believes he or she is still independent and should be re-elected, including the factors considered, the process and the discussion of the nomination committee in arriving such determination.

Pursuant to code provision B.2.4 of the CG Code as set out in Appendix 14 of the Listing Rules, the Company should appoint a new independent non-executive Director, if all independent non-executive Directors on Board are long serving independent non-executive Directors for more than 9 years for the financial year commencing on or after 1 January 2023. As all the INED of the Company have been served on the Board for more than 9 years, the Company is in the process of identifying suitable candidates and seeking to recruit one or more independent non-executive Director(s) to meet such requirement by 31 December 2023.

The Company has received annual confirmation in accordance to Rule 3.13 of the Listing Rules from each of the independent non-executive Directors of the Company as regards their independence to the Company and considers that each of the independent non-executive Directors of the Company is independent of the Company.

The independent non-executive Directors bring a wide range of business and financial expertise, experiences and independent judgement to the Board. Through serving on Board committees and active participation in Board meetings, taking the lead in managing issues involving potential conflicts of interest, all independent non-executive Directors make various contributions to the effective direction of the Company.

BOARD COMMITTEES

To assist the Board in the execution of its duties and to facilitate effective management, certain functions of the Board have been delegated by the Board to various Board committees, which review and make recommendations to the Board on specific areas. The Board has established a total of four Board committees, details of which are set out below.

Each committee consists of Directors and has its terms of reference. The terms of reference of the Board committees setting out their roles and the authority delegated to them by the Board have been posted on the designated website of the Hong Kong Exchanges and Clearing Limited at www.hkexnews.hk and the Company's website at www.sitoy.com.

AUDIT COMMITTEE

The Company has established an audit committee with written terms of reference in compliance with the CG Code. The primary duties of the audit committee are to review and supervise the financial reporting process, risk management over the financial reporting system and internal control systems of the Group. The audit committee comprises Mr. Yeung Chi Tat (chairman), Mr. Kwan Po Chuen, Vincent and Mr. Lung Hung Cheuk, all of whom are independent non-executive Directors. The audit committee has reviewed and discussed the annual report of the Group for FY2023.

During the year, the audit committee held two physical meetings. The respective attendances of the members of audit committee are presented as follows:

Members	Attendance
Mr. Yeung Chi Tat (Chairman)	2/2
Mr. Kwan Po Chuen, Vincent	2/2
Mr. Lung Hung Cheuk	2/2

During the year, the audit committee had performed the following duties:

- reviewed and commented on the annual results and report of the Group for the year ended 30 June 2022;
- reviewed and commented on the interim results and report of the Group for the six months ended 31 December 2022;
- discussed with the external auditors the financial matters of the Group, and reviewed their findings, recommendations and representations and the effectiveness of the Group's risk management and internal control systems;
- discussed with the independent internal control reviewer the internal control matters of the Group and reviewed the independent internal control reviewer's findings and recommendations;
- reviewed and recommended the re-appointment of the external auditors; and
- reviewed the arrangement for employees of the Group to raise concerns about possible impropriety in financial reporting, internal control and other matters.

NOMINATION COMMITTEE

The Company has established a nomination committee with written terms of reference in compliance with the CG Code. The primary duties of the nomination committee are to make recommendations to the Board on the appointment of Directors.

A member of the nomination committee shall abstain from voting and shall not be counted in the quorum of a meeting in respect of a resolution in which he or any of his associates has any material interest, including the recommendation on nomination for appointment of such person as a Director. The nomination committee comprises the executive Director, Mr. Yeung Michael Wah Keung (chairman) and the independent non-executive Directors, Mr. Kwan Po Chuen, Vincent and Mr. Lung Hung Cheuk.

During the year, the nomination committee had held one physical meeting. The respective attendance of the members of nomination committee is presented as follows:

Members	Attendance
Mr. Yeung Michael Wah Keung (Chairman)	1/1
Mr. Kwan Po Chuen, Vincent	1/1
Mr. Lung Hung Cheuk	1/1

During the year, the nomination committee had performed the following duties:

- reviewed the structure, size and composition (including the skills, knowledge and experience) of the Board and the board diversity policy, and made recommendations on any proposed changes to the Board to complement the Company's corporate strategy;
- assessed the independence of independent non-executive Directors;
- reviewed and made recommendation to the Board on re-election of retiring Directors; and
- reviewed and made recommendation to the Board on the renewal of service contracts and appointments letters of Directors.

NOMINATION POLICY

The Board has adopted the nomination policy (the "Nomination Policy") on 17 September 2018 which sets out the nomination criteria and procedures for the Company to select candidate(s) for possible inclusion in the Board. The Nomination Policy could assist the Company to achieve board diversity in the Company and enhance the effectiveness of the Board and its corporate governance standard.

When assessing the suitability of a candidate, factors such as the qualifications, skills, integrity and experience will be taken into consideration as a whole. In the case of independent non-executive Directors, they must further satisfy the independence criteria set out within Rule 3.13 of the Listing Rules. Since the selection of candidates should ensure that diversity remains a central feature of the Board, a range of diverse perspectives, including but not limited to gender, age, cultural and educational background, and professional experience would be considered.

The process to identify potential candidates for the Board would be as follows:

- (1) identifying potential candidates, including recommendations from the Board members, professional search firms and the shareholders of the Company;
- (2) evaluating the candidates based on the approved selection criteria through methods such as reviewing the resume and conducting the background checks;
- (3) reviewing the profiles of the shortlisted candidates and interview them; and
- (4) making recommendations to the Board on the selected candidates.

The Nomination Policy also includes the Board succession plan to assess whether vacancies on the Board would be created or expected due to the Directors' resignation, retirement, death and other circumstances and to identify candidates in advance if necessary. The Nomination Policy will be reviewed on a regular basis.

BOARD DIVERSITY POLICY

The Board has adopted a board diversity policy (the "Board Diversity Policy") on 3 June 2013.

Below is the summary of the Board Diversity Policy:

The Company recognizes and embraces the benefits of having a diverse Board, and sees increasing diversity at Board level as an essential element in maintaining a competitive advantage. A truly diverse Board will include and make good use of differences in the skills, regions, industry experience, background, race, gender, culture, personality, work-style and other qualities of Directors. These differences will be considered in determining the optimum composition of the Board and when possible should be balanced appropriately. All Board appointments are made on merit, in the context of the skills and experience the Board as a whole requires to be effective.

The nomination committee discusses annually the measurable objectives for achieving diversity of the Board taking into account the Company's business model and specific needs. During the year, the nomination committee reviewed the existing composition of the Board and highlighted the importance of maintaining an appropriate balance around the Board table through a diverse mix of skills, experience, knowledge and background to complement the Company's corporate strategy. Gender diversity is a significant element of this. The Board is committed to ensuring that women have an equal chance as men in developing their careers with the Company.

As at the date of this annual report, the Board comprises 7 Directors, of whom all of them are male. According to Rule 13.92, the Stock Exchange will not consider diversity to be achieved for a single gender board. Henceforth, the Board is planning to improve the gender diversity at board level and across the workforce, and is in the process of seeking one or more suitable candidates of different gender to join the Board as Director(s) on or before 31 December 2024.

REMUNERATION COMMITTEE

The Company established a remuneration committee with written terms of reference in compliance with the CG Code on 15 November 2011 and revised on 26 March 2012 and 27 February 2023 respectively.

The remuneration committee, with delegated responsibility, determines the remuneration package of individual executive Director and senior management of the Group and makes recommendations on the remuneration of non-executive Directors. The Board retains its power to determine the remuneration of non-executive Directors (including independent non-executive Directors).

The primary duties of the remuneration committee are to make recommendations to the Board on the remuneration policies and structure of the remuneration for the Directors and senior management and to set up a formal and transparent procedure for determination of such remuneration policies. A member of the remuneration committee shall abstain from voting in respect of a resolution regarding the remuneration payable to him. The remuneration committee comprises the independent non-executive Directors, Mr. Lung Hung Cheuk (chairman) and Mr. Yeung Chi Tat, and the executive Director, Mr. Yeung Michael Wah Keung.

During the year, the remuneration committee had held three physical meetings. The respective attendances of the members of remuneration committee and set out in the table below:

Members	Attendance
Mr. Lung Hung Cheuk (Chairman)	3/3
Mr. Yeung Michael Wah Keung	3/3
Mr. Yeung Chi Tat	3/3

During the year, the remuneration committee had performed the following duties:

- reviewed and approved the remuneration package to certain executive Directors;
- reviewed and approved year end bonus to the executive Directors; and
- reviewed and approved the remuneration package to a non-executive Director.

REMUNERATION POLICY

The remuneration of the employees and the Directors holding offices of the Group were based on internal equity factors and external market conditions and will be reviewed from time to time.

The remuneration of the employees including executive Directors generally consists of:

- fixed salary/allowance which is set according to the duties, responsibilities, skills, experiences and market influences;
- pension which is based on the Mandatory Provident Fund Contribution Scheme or the local statutory pension scheme;
- short-term variable incentive which may include commission, discretionary cash bonus depending on the achievement of short-term corporate objectives and/or personal targets;
- long-term variable incentive which may include share options and/or award shares designed to encourage long-term commitment; and
- other benefits in kind which may include accommodation, company car and related services.

The remuneration of independent non-executive Directors was fixed, payable on quarterly basis.

ENVIRONMENTAL, SOCIAL AND GOVERNANCE COMMITTEE

On 28 February 2022, the Board resolved to establish the environmental, social and governance (the "ESG") committee (the "ESG Committee") with written terms of reference available on the company website (www.sitoy.com) and the Stock Exchange website (www.hkexnews.hk).

The primary duties of the ESG Committee are to assist the Board in reviewing the policies and overseeing matters with respect to environmental, social and governance responsibility, including: a) workplace quality; b) environmental protection; c) operating practices; and d) community involvement and social responsibility. The ESG Committee comprises Dr. Yeung Wo Fai (Chairman), Dr. Lau Kin Shing, Charles, Mr. Yeung Chi Tat and Mr. Kwan Po Chuen, Vincent.

During the year, the ESG Committee had held two physical meetings. The respective attendances of the members of the ESG Committee are set out in the table below:

Members	Attendance
Dr. Yeung Wo Fai (Chairman)	2/2
Dr. Lau Kin Shing, Charles	2/2
Mr. Yeung Chi Tat	2/2
Mr. Kwan Po Chuen, Vincent	2/2

During the year, the ESG Committee had performed the following duties:

- reviewed the ESG events organized and potential ESG projects; and

- reviewed and made recommendation to the Board on the ESG projects.

ENVIRONMENTAL POLICY

The Group is committed to the development of sustainability of communities. An environmental policy has been adopted by the Group for implementation of environmentally friendly measures and practices in the operation of the Group's businesses. The Group adheres to the principle of Recycling and Reducing and implements green office practices, e.g. using recycled paper, setting up recycling bins, and double-sided printing and copying.

The Group will review the environmental policy from time to time and consider implementing further environmentally friendly measures and practices in the operation of the Group's businesses. A discussion and analysis of the Group's environmental policy can be found in the Environmental, Social and Governance Report, which is available on the company website (www.sitoy.com) and the Stock Exchange website (www.hkexnews.hk).

CORPORATE GOVERNANCE FUNCTION

The Board is entrusted with the overall responsibility of developing and maintaining sound and effective corporate governance within the Group and is committed to ensuring that an effective governance structure is put in place to continuously review and improve the corporate governance practices within the Group in light of the evolving operating environment and regulatory requirements.

The Board has undertaken the day-to-day responsibility for all corporate governance functions of the Group. All members of the Board are responsible for performing the corporate governance duties set out in the written terms of reference adopted by the Board.

During the year, the Board had reviewed the training and continuous professional development of the Directors and senior management, the Company's policy and practices on compliance with legal and regulatory requirements, the compliance with the CG Code for FY2023 and disclosure in this corporate governance report, as well as the code of conduct and compliance manual (if any) applicable to employees and Directors.

On 25 September 2023, the Board had reviewed the Company's compliance with the CG Code for the year and disclosure in this Corporate Governance Report.

AUDITOR'S REMUNERATION

The remunerations in respect of audit and non-audit services for FY2023 provided by the Company's auditors, Ernst & Young, are as follows:

	HK\$'000
Audit services	2,350
Non-audit services	_

ACKNOWLEDGEMENT OF RESPONSIBILITY FOR CONSOLIDATED FINANCIAL STATEMENTS

The Directors acknowledged their responsibilities for preparing the consolidated financial statements of the Group. In preparing the consolidated financial statements for the Year under Review, the Directors have:

- based on a going concern basis;
- selected suitable accounting policies and applied them consistently; and
- made judgments and estimates that were prudent, fair and reasonable.

The report of the auditors of the Company on their reporting responsibilities for the consolidated financial statements is set out in the Independent Auditor's Report from pages 55 to 59 of this annual report.

RISK MANAGEMENT AND INTERNAL CONTROL

During the year, the Group has complied with Principle D.2 of the CG Code by establishing appropriate and effective risk management and internal control systems. The Board is responsible for the design, implementation and monitoring of such systems, while the Board oversees management in performing its duties on an ongoing basis. Main features of the risk management and internal control systems are described in the sections below:

Risk Management System

The Group adopts a risk management system which manages the risk associated with its business and operations. The system comprises the following phases:

- *Identification:* Identify attribution of risks, business objectives and risks that could affect the achievement of objectives.
- *Evaluation:* Analyze the likelihood and impact of risks and evaluate the risk portfolio accordingly.
- *Management:* Consider the risk responses, ensure effective communication with the Board and on-going monitor the residual risks.

Based on the risk assessments conducted during the year, no significant risk was identified.

Internal Control System

The Group has in place an internal control system which is compatible with the Committee of Sponsoring Organizations of the Treadway Commission 2013 framework. The framework enables the Group to achieve objectives regarding effectiveness and efficiency of operations, reliability of financial reporting and compliance with applicable laws and regulations. The components of the framework are shown as follow:

- Control Environment: A set of standards, processes and structures that provide the basis for carrying out internal control across the Group.
- *Risk Assessment:* A dynamic and iterative process for identifying and analyzing risks to achieve the Group's objectives, forming a basis for determining how risks should be managed.
- *Control Activities:* Action established by policies and procedures to help ensure that management's directives to mitigate risks to the achievement of objectives are carried out.
- *Information and Communication:* Internal and external communication to provide the Group with the information needed to carry out day-to-day controls.
- *Monitoring:* Ongoing and independent evaluations to ascertain whether each component of internal control is present and functioning normally.

In order to enhance the Group's system of handling inside information, and to ensure the truthfulness, accuracy, completeness and timeliness of its public disclosures, the Group also adopts and implements an inside information policy and procedures. Certain reasonable measures have been taken from time to time to ensure that proper safeguards exist to prevent a breach of a disclosure requirement in relation to the Group, which include:

- The access of information is restricted to a limited number of employees on a need-to-know basis. Employees who are in possession of inside information are fully conversant with their obligations to preserve confidentiality.
- Confidentiality agreements are in place when the Group enters into significant negotiations.
- The executive Directors are designated persons who speak on behalf of the Company when communicating with external parties such as the media, analysts or investors.

Based on the internal control reviews conducted during the year, no significant control deficiency was identified.

Effectiveness of the Risk Management and Internal Control Systems

The Board is responsible for the risk management and internal control systems of the Group and reviewing their effectiveness and ensuring review of the effectiveness of these systems has been conducted semi-annually. Several areas have been considered during the Board's review, which include but not limited to (i) the changes in the nature and extent of significant risks since the last annual review, and the Group's ability to respond to changes in its business and the external environment and (ii) the scope and quality of management's ongoing monitoring of risks and of the internal control systems.

During FY2023, the Board has conducted semi-annual reviews of the effectiveness of the risk management and internal control systems of the Group. The Board, through its reviews and the reviews made by the audit committee, concluded that the risk management and internal control systems were effective and adequate. Such systems, however, are designed to manage rather than eliminate the risk of failure to achieve business objectives, and can only provide reasonable and not absolute assurance against material misstatement or loss. It is also considered that the resources, staff qualifications and experience of relevant staff were adequate and the training programs and budget provided were sufficient.

Internal Audit Function

The Company does not have an internal audit department. The Board has reviewed the need for an internal audit function and is of the view that in light of the size, nature and complexity of the business of the Group, as opposed to diverting resources to establish a separate internal audit department, it would be more cost effective to appoint external independent professionals to perform independent review of the adequacy and effectiveness of the risk management and internal control systems of the Group. Nevertheless, the Board will continue to review at least annually the need for an internal audit department.

SHAREHOLDERS' COMMUNICATION POLICY

The Board recognizes the importance of maintaining effective communication with the shareholders of the Company. The Company establishes various communication tools to ensure the shareholders of the Company are kept well informed of timely information of the Company. These include the annual general meeting, extraordinary general meetings, the annual and interim reports, announcements, circulars and notices. Such documents are accessible on the Company's website at (www.sitoy.com).

As part of its regular review, the Board has reviewed the Shareholders' Communication Policy during the year ended 30 June 2023 and is of the view that such policy is effective and adequately implemented.

DIVIDEND POLICY

The Board has adopted the dividend policy (the "Dividend Policy") on 17 September 2018 which sets out the appropriate procedure on declaring and recommending the dividend payment of the Company. The Company takes priority to distributing dividends in cash and shares its profits with the shareholders of the Company. The dividend distribution decision of the Company will depend on, among others, the financial results, the current and future operations, liquidity and capital requirements, financial condition and other factors as the Board may deem relevant. The Board may also declare special dividends from time to time. The Dividend Policy will be reviewed on a regular basis.

CHANGE OF COMPANY SECRETARY

Mr. Wong Yu Kit ("Mr. Wong") has tendered his resignation as the company secretary of the Company with effect from 12 December 2022. Following the resignation of Mr. Wong, the Board has resolved to appoint Mr. Cheung Kai Sun ("Mr. Cheung") as the company secretary of the Company with effect from 12 December 2022. For biographical details of Mr. Cheung, please refer to the Company's announcement on 12 December 2022. Mr. Cheung have informed the Company that he has taken at least 15 hours of training covering corporate governance to comply with the requirements under Rule 3.29 of the Listing Rules for FY2023. Mr. Cheung is delegated by an external service provider and his principal contact person of the Company is an executive Director, Dr. Yeung Wo Fai.

CONSTITUTIONAL DOCUMENTS

The Company has published its amended and restated memorandum and articles of association on the designated website of the Stock Exchange (www.hkexnews.hk) and the Company's website (www.sitoy.com). During the year, there was no alteration of the constitutional documents of the Company.

SHAREHOLDERS' RIGHTS

(a) Procedures for convening of an extraordinary general meeting and putting forward proposals at shareholders' meeting

Shareholders are encouraged to attend all general meetings of the Company. Pursuant to the articles of association of the Company, (i) two or more shareholders who hold in aggregate not less than one-tenth of the paid up capital of the Company which carries the right of voting at general meetings of the Company or (ii) any one shareholder which is a recognised clearing house (or its nominee(s)) and holds not less than one-tenth of the paid up capital of the Company which carries the right of voting at general meetings of the Company, may deposit a written request (the "Written Requisition") at the head office and principal place of business in Hong Kong of the Company (at 9th Floor, Sitoy Tower, 164 Wai Yip Street, Kwun Tong, Kowloon, Hong Kong) for attention of The Board of Directors to request the Board to convene an extraordinary general meeting of the Company. The Written Requisition should state the full name of the requisitionist(s), the matter(s) and the proposed resolution(s) to be considered at the general meeting of the Company, and must be signed by all the requisitionist(s).

The Board shall consider the Written Requisition and, if thought fit, shall within 21 days from the date of deposit of the Written Requisition proceed to convene a general meeting to be held within such number of days in accordance with the articles of association of the Company and in compliance with the requirements of the Listing Rules. Pursuant to the articles of association of the Company, an annual general meeting of the Company and an extraordinary general meeting of the Company called for the passing of a special resolution shall be called by not less than 21 days' notice in writing and any other extraordinary general meeting of the Company shall be called by not less than 14 days' notice in writing. Pursuant to the CG Code, written notice of an annual general meeting of the Company to all shareholders of the Company at least 20 clear business days and 10 clear business days respectively before the meeting. Business day under the Listing Rules means any day on which the Stock Exchange is open for business of dealing in securities.

If the Board does not proceed within 21 days from the date of deposit of the Written Requisition to convene a general meeting to be held within such number of days in accordance with the articles of association of the Company and in compliance with the Listing Rules, the requisitionist(s) themselves or any of them representing more than one-half of the total voting rights of all of them, may convene the general meeting in the same manner, as nearly as possible, as that in which meetings may be convened by the Board provided that any meeting so convened shall not be held after the expiration of three months from the date of deposit of the Written Requisition, and all reasonable expenses incurred by the requisitionist(s) as a result of the failure of the Board to convene a general meeting shall be reimbursed to them by the Company.

- (b) Procedures for members to propose a person for election as a director of the Company The procedures for the shareholders of the Company to propose a person for election as a Director of the Company are available and accessible on the Company's website at www.sitoy.com.
- (c) Procedures for directing enquiries to the Company

To direct enquiries to the Board, the shareholders of the Company should submit his/her/its enquiries in writing with contact details (including, the registered name, address and telephone number, etc.) to the Board of Directors as follows:

By post to the head office and principal place of business in Hong Kong at 9th Floor, Sitoy Tower, 164 Wai Yip Street, Kwun Tong, Kowloon, Hong Kong. Fax: (852) 2343 2808

(d) Matters relating to share registration

For share registration related matters, such as share transfer and registration, change of name and address of shareholders of the Company, loss of share certificates or dividend warrants, the shareholders of the Company can contact the Hong Kong branch share registrar and transfer office at the following:

Union Registrars Limited Suites 3301-04, 33/F., Two Chinachem Exchange Square, 338 King's Road, North Point, Hong Kong Tel: (852) 2849 3399 Fax: (852) 2849 3319

The Board of the Company is pleased to present the annual report and the audited consolidated financial statements of the Group for FY2023.

PRINCIPAL ACTIVITIES

The Company is an investment holding company and the principal activities of the Group are design, research, development, manufacturing, sales, retailing and wholesales of handbags, small leather goods, travel goods and footwear products, provision of advertising and marketing services and property investment. Particulars of the principal activities of the Company's major subsidiaries are set out in note 4 to the consolidated financial statements of the Group for FY2023.

RESULTS AND PROPOSED DIVIDENDS

The results of the Group for FY2023 are set out in the consolidated statement of profit or loss on page 60.

An interim dividend of HK4 cents per share was paid on 28 April 2023. The Directors proposed the payment of a final dividend of HK7 cents per share for FY2023 (30 June 2022: a final dividend of HK4 cents per share and a special dividend of HK2 cents per share) to the shareholders whose names appear on the register of members of the Company on Wednesday, 29 November 2023. The proposed dividends, subject to approval by the shareholders at the annual general meeting to be held on Monday, 20 November 2023 (the "2023 AGM"), will be paid on or before Thursday, 21 December 2023.

CLOSURE OF REGISTER OF MEMBERS

The register of members of the Company will be closed from Monday, 13 November 2023 to Monday, 20 November 2023 (both days inclusive), during which period no share transfer will be registered. The record date for determining shareholders of the Company entitled to attend the 2023 AGM will be Monday, 20 November 2023. In order to be eligible to attend and vote at the 2023 AGM, all completed transfer documents, accompanied by relevant share certificates, must be lodged with the Company's Hong Kong branch share registrar and transfer office, Union Registrars Limited (the "Hong Kong Branch Share Registrar"), at Suites 3301-04, 33/F., Two Chinachem Exchange Square, 338 King's Road, North Point, Hong Kong, for registration not later than 4:00 p.m. on Friday, 10 November 2023.

The register of members of the Company will be closed on Tuesday, 28 November 2023 and Wednesday, 29 November 2023, during which period no share transfer will be registered. The record date for determining shareholders of the Company entitled to receive the proposed dividends will be Wednesday, 29 November 2023. In order to qualify for the proposed dividends, all completed transfer documents, accompanied by relevant share certificates, must be lodged with the Hong Kong Branch Share Registrar at the address stated above, for registration not later than 4:00 p.m. on Monday, 27 November 2023.

SUMMARY FINANCIAL INFORMATION

A summary of the published results, assets and liabilities of the Group for the last five financial years is set out on page 154 of the annual report. This summary does not form part of the audited consolidated financial statements.

SHARE CAPITAL

Details of the share capital of the Company for FY2023 are set out in note 28 to the consolidated financial statements of the Group for FY2023.

PURCHASE, SALE OR REDEMPTION OF LISTED SECURITIES OF THE COMPANY

During FY2023, there was no purchase, sale or redemption of the Company's listed securities by the Company or any of its subsidiaries.

RESERVES AND DISTRIBUTABLE RESERVES

Details of the movements in reserves of the Group and the Company during the year and distributable reserves of the Company as at 30 June 2023 are set out on page 63 in the consolidated statement of changes in equity and note 31 to the consolidated financial statements of the Group for FY2023 respectively.

PRE-EMPTIVE RIGHTS

There are no provisions for pre-emptive rights under the Company's articles of association and the Companies Law of the Cayman Islands, which would oblige the Company to offer new shares on a pro rata basis to existing shareholders.

PROPERTY, PLANT AND EQUIPMENT, INVESTMENT PROPERTIES AND PREPAID LAND LEASE PAYMENTS/RIGHT-OF-USE ASSETS

Details of movements during the year in property, plant and equipment, investment properties and prepaid land lease payments/right-of-use assets of the Group are set out in notes 15, 16 and 17 to the consolidated financial statements of the Group for FY2023 respectively.

MAJOR CUSTOMERS AND SUPPLIERS

The percentage of revenue attributable to the Group's five largest customers to the total revenue of the Group was 59.3% for FY2023. The percentage of revenue attributable to the Group's largest customer to the total revenue of the Group was 18.3% for FY2023.

The percentage of purchases attributable to the Group's five largest suppliers to the total purchases of the Group was 24.8% for FY2023. The percentage of purchases attributable to the Group's largest supplier to the total purchases of the Group was 6.5% for FY2023.

To the best of the Directors' knowledge, none of the Directors, their close associates or any shareholder who owns more than 5% of the Company's share capital had an interest in any of the major customers or suppliers above.

MANAGEMENT CONTRACTS

No contracts concerning the management and administration of the whole or any substantial part of the business of the Company or its subsidiaries, which are not contracts of service with any Director or any person engaged in the full-time employment of the Company, were entered into or existed during the year.

DIRECTORS

The Directors of the Company during the year and up to the date of this report are as follows:

Executive Directors: Mr. Yeung Michael Wah Keung (*Chairman*) Dr. Yeung Wo Fai (*Chief Executive Officer*) Mr. Yeung Andrew Kin (*Deputy General Manager*)

Non-executive Director: Dr. Lau Kin Shing, Charles

Independent Non-executive Directors: Mr. Yeung Chi Tat Mr. Kwan Po Chuen, Vincent Mr. Lung Hung Cheuk

In accordance with article 16.18(B) of the Company's articles of association, Mr. Yeung Michael Wah Keung, Mr. Yeung Chi Tat and Mr. Kwan Po Chuen, Vincent will retire by rotation at the forthcoming annual general meeting of the Company and, being eligible, offer themselves for re-election.

Pursuant to code provision B.2.3 of the CG Code as set out in Appendix 14 of the Listing Rules, for an independent non-executive director who has served more than nine years, the recommendation for the re-appointment of such independent non-executive director by the nomination committee to the Board for such independent non-executive director to stand for election at a general meeting shall state why the nomination committee believes he or she is still independent and should be re-elected, including the factors considered, the process and the discussion of the nomination committee in arriving such determination. As Mr. Yeung Chi Tat and Mr. Kwan Po Chuen, Vincent have served as independent non-executive Directors for more than 9 years, their further appointment will be subject to a separate resolution to be approved by the shareholders at the 2023 AGM. With the expertise knowledge and experience of Mr. Yeung Chi Tat and Mr. Kwan Po Chuen, Vincent, the nomination committee and the Board consider that the long service of Mr. Yeung Chi Tat and Mr. Kwan Po Chuen, Vincent would not affect their exercise of independent judgement, and therefore recommend Mr. Yeung Chi Tat and Mr. Kwan Po Chuen, Vincent would not affect their exercise of independent judgement, and therefore recommend Mr. Yeung Chi Tat and Mr. Kwan Po Chuen, Vincent for re-election.

Pursuant to code provision B.2.4 of the CG Code as set out in Appendix 14 of the Listing Rules, the Company should appoint a new independent non-executive Director, if all independent non-executive Directors on Board are long serving independent non-executive Directors for more than 9 years for the financial year commencing on or after 1 January 2023.

As all the INED of the Company have been served on the Board for more than 9 years, the Company is in the process of identifying and seeking to recruit one or more independent non-executive Director(s) to meet such requirement by 31 December 2023.

The Company has received annual confirmation in accordance to Rule 3.13 of the Listing Rules from each of the independent non-executive Directors of the Company as regards their independence to the Company and considers that each of the independent non-executive Directors of the Company is independent of the Company.

DIRECTORS' SERVICE CONTRACTS

None of the Directors proposed for re-election at the forthcoming annual general meeting has a service contract which is not determinable by the Group within one year without payment of compensation, other than statutory compensation.

ESG POLICIES AND PERFORMANCE

During the FY2023, the Group has complied with the 'comply or explain' provisions set out in the Environmental, Social and Governance ("ESG") Reporting Guide. The information about the Company's ESG policies and performance during the FY2023 is set out in the environmental, social and governance report of the Company for the year ended 30 June 2023 published on the websites of the Stock Exchange and the Company.

ANTI-CORRUPTION AND WHISTLE-BLOWING POLICY

The Group strictly adheres to the rules and regulations relating to anti-corruption and fraudulent behaviors set out by the relevant authorities. At the same time, the Group maintains a high standard of business integrity throughout its operations. We require our employees to follow our employee manual and code of business conduct and ethics, which contains internal rules and guidelines regarding best commercial practice, work ethics, fraud prevention mechanisms, negligence and corruption. We also carry out regular on-the-job compliance training for our senior management and employees to maintain a healthy corporate culture and enhance their compliance perception and responsibility. Our staff can anonymously report any suspected corrupt incident to the Company.

The Group has established a whistle-blowing policy and communicated to its employees and those who deal with the Company (e.g. customers and suppliers) to raise concerns, in confidence and anonymity, about possible improprieties in any matter related to the Company.

DIRECTORS' AND CHIEF EXECUTIVE'S INTERESTS AND SHORT POSITIONS IN THE SHARES, UNDERLYING SHARES AND DEBENTURES

As at 30 June 2023, the interests and short positions of the directors and chief executive of the Company in the shares, underlying shares and debentures of the Company and its associated corporations (within the meaning of Part XV of the SFO), which had been notified to the Company and The Stock Exchange of Hong Kong Limited (the "Stock Exchange") pursuant to Divisions 7 and 8 of Part XV of the SFO (including interests and short positions which they were taken or deemed to have under such provisions of the SFO) or as recorded in the register required to be kept by the Company under Section 352 of the SFO or as otherwise notified to the Company and the Stock Exchange pursuant to the Model Code for Securities Transactions by Directors of Listed Issuers (the "Model Code") were as follows:

(a) Long positions

Name of Director	Capacity/ Nature of interest	Number of ordinary shares of the Company interested	Number of underlying shares of the Company interested pursuant to share options	Aggregate number of shares of the Company interested	Approximate percentage of the Company's issued shares
Mr. Yeung Michael Wah Keung	Beneficial owner/ personal interest	437,720,000	-	437,720,000	45.34%
Dr. Yeung Wo Fai	Beneficial owner/ personal interest	236,070,000	-	236,070,000	24.45%
Mr. Yeung Andrew Kin	Beneficial owner/ personal interest	10,500,000	-	10,500,000	1.09%
Dr. Lau Kin Shing, Charles	Beneficial owner/ personal interest	1,755,000	1,544,000	3,299,000	0.34%

Details of the Directors' interests in share options and the award shares granted by the Company are set out below under the heading "Share Option Scheme" and "Share Award Scheme" below.

(b) Rights to acquire shares of the Company

Save as disclosed in the sections headed "Share Option Scheme" and "Share Award Scheme" below, at no time during the year, the Directors or chief executive of the Company (including their spouse and children under 18 years of age) had any interest in, or had been granted, or had exercised, any rights to subscribe for shares (warrants or debentures, if applicable) of the Company or any of its associated corporation required to be disclosed pursuant to the SFO.

Other than as disclosed herein, at no time during the year was the Company, its subsidiaries or holding companies or fellow subsidiaries a party to any arrangements to enable the Directors to acquire benefits by means of acquisitions of shares in, or debentures of, the Company or any other body corporate.

Save as disclosed above, as at 30 June 2023, none of the Directors or chief executive of the Company had registered an interest or a short position in the shares, underlying shares and debentures of the Company and its associated corporations (within the meaning of Part XV of the SFO) which were required to be notified to the Company and the Stock Exchange pursuant to Divisions 7 and 8 of Part XV of the SFO (including interests and short positions which they were taken or deemed to have under such provisions of the SFO) or recorded in the register required to be kept by the Company under Section 352 of the SFO, or as otherwise notified to the Company and the Stock Exchange pursuant to the Model Code.

SUBSTANTIAL SHAREHOLDERS' AND OTHER PERSONS' INTERESTS AND SHORT POSITIONS IN THE SHARES AND UNDERLYING SHARES OF THE COMPANY

As at 30 June 2023, so far as the Directors are aware, the persons or corporations (other than the Directors or chief executive of the Company as disclosed above) who had interests or short positions in the shares and underlying shares of the Company as recorded in the register required to be kept by the Company under Section 336 of the SFO were as follows:

Name of substantial shareholders of the Company	Capacity/ Nature of interest	Number of ordinary shares of the Company interested	Approximate percentage of the Company's issued shares
SAMARANG UCITS	Beneficial Owner	48,543,000	5.03%
PRADA S.p.A.	Beneficial Owner	48,921,000	5.07%
Prada Holding S.p.A. ⁽¹⁾	Interest in controlled corporation	48,921,000	5.07%
Bellatrix S.p.A.	Interest in controlled corporation	48,921,000	5.07%
Ludo S.p.A.	Interest in controlled corporation	48,921,000	5.07%
PA BE 1 S.r.l.	Interest in controlled corporation	48,921,000	5.07%

Note: Prada Holding S.p.A. owns approximately 80% of PRADA S.p.A. As Ludo S.p.A. owns 53.8% of Bellatrix S.p.A., which in turn owns 65% of Prada Holding S.p.A. and PA BE 1 S.r.l. owns 35% of Prada Holding S.p.A., Bellatrix S.p.A., Ludo S.p.A. and PA BE 1 S.r.l. are all deemed to be interested in the shares of PRADA S.p.A. held by Prada Holding S.p.A..

Save as disclosed above, as at 30 June 2023, the Directors are not aware of any other person or corporation (other than the Directors or chief executive of the Company) having an interest or short position in the shares and underlying shares which would require to be recorded in the register required to be kept by the Company under section 336 of the SFO.

DIRECTORS' INTERESTS IN COMPETING BUSINESS

As at 30 June 2023, none of the Directors had any interest in any business which competes or may compete with the business of the Group.

DIRECTORS' INTERESTS IN TRANSACTIONS, ARRANGEMENTS OR CONTRACTS

Save as disclosed in this report, no Director or his connected entity has or had a material interest, either directly or indirectly, in any transactions, arrangements or contracts of significance to the business of the Group to which the Company or any of its subsidiaries, fellow subsidiaries or its parent company was a party subsisting during FY2023.

PERMITTED INDEMNITY PROVISION

Pursuant to the articles of association of the Company, every Director shall be entitled to be indemnified out of the assets of the Company against all losses or liabilities (to the fullest extent permitted by the Companies Law of the Cayman Islands) which he may sustain or incur in or about the execution of the duties of his office or otherwise in relation thereto. The Company has also arranged appropriate directors' and officers' liability insurance coverage for the Directors and officers of the Group during FY2023.

UPDATE ON DIRECTOR'S INFORMATION

Pursuant to Rule 13.51B(1) of the Listing Rules, changes in the information of the Director of the Company since the date of the last interim report are set out as follows:

On 9 May 2023, Mr. Yeung Chi Tat has been appointed as an independent non-executive director of Beijing Capital Grand Limited (stock code: 1329), a company whose shares are listed on Main Board of the Stock Exchange.

On 1 June 2023, Mr. Yeung Chi Tat ceased to serve as an independent director of New Hope Dairy Co., Ltd. (stock code: 002946), a company whose shares are listed on the Shenzhen Stock Exchange.

On 4 September 2023, Mr. Yeung Chi Tat has been appointed as an independent non-executive director of ImmuneOnco Biopharmaceuticals (Shanghai) Inc. (stock code: 1541), a company whose shares are listed on the Main Board of the Stock Exchange.

On 11 September 2023, Dr. Lau Kin Shing, Charles has been appointed as an independent non-executive director of China Financial Leasing Group Limited (stock code: 2312), a company whose shares are listed on Main Board of the Stock Exchange.

On 12 September 2023, Dr. Lau Kin Shing, Charles has been appointed as an independent director of Nature Wood Group Limited (stock code: NWGL), a company whose shares are listed on NASDAQ Stock Exchange of the United States.

EQUITY-LINKED AGREEMENTS

Details of the equity-linked agreement entered into during the year or subsisting at the end of the year are set out below.

SHARE OPTION SCHEME

A share option scheme was approved and adopted on 15 November 2011 (the "Share Option Scheme") to provide the Company with a flexible means of giving incentive to, rewarding, remunerating, compensating and/or providing benefits to the participants of the scheme.

The Board may, at its discretion, invite any Directors (excluding independent non-executive Directors), any senior managers or any employees (whether full-time or part-time) of each member of the Group provided that the Board shall have absolute discretion to determine whether or not one falls within the above categories (together, the "Participants" and each a "Participant"), to take up options to subscribe for shares of the Company at a price determined. In determining the eligibility of each Participant, the Board would take into account such factors as the Board may at its discretion consider appropriate.

The total number of shares which may be issued upon exercise of all options granted or to be granted under the Share Option Scheme and any other share option scheme of the Company, shall not in aggregate exceed 10% of the total number of shares in issue immediately following completion of the IPO and the Capitalization Issue (as defined in the prospectus issued by the Company on 24 November 2011), unless the Company obtains a prior approval from its shareholders. The options lapsed in accordance with the terms of the Share Option Scheme will not be counted for the purpose of calculating such 10% limit.

The limit on the number of shares which may be issued upon exercise of all outstanding options granted and yet to be exercised under the Share Option Scheme and any other share option schemes of the Company must not exceed 30% of total number of the shares in issue from time to time. No options may be granted under the Share Option Scheme and any other share option schemes of the Company (or its subsidiary) if this will result in such limit being exceeded.

The total number of shares available for issue under the Share Option Scheme is 95,340,000 (representing approximately 9.88% of the existing issued shares of the Company) and a total of 4,500,000 shares (representing approximately 0.47% of the existing issued shares of the Company) may be issued upon exercise of all options that have been granted but not yet lapsed or exercised under the Share Option Scheme.

Unless approved by shareholders of the Company in general meeting in the manner stipulated in the Listing Rules, the maximum entitlement for any one Participant (including both exercised and outstanding options) in any 12-month period shall not exceed 1% of the total number of shares in issue.

Where the Board proposes to grant any option to a Participant who is a substantial shareholder of the Company, or any of his/her/its respective associates, would result in the shares issued and to be issued upon exercise of all options already granted and to be granted under the Share Option Scheme and any other share option schemes of the Company (including options exercised, cancelled and outstanding) to him/her/it in the 12-month period up to and including the proposed offer date of such grant (the "Relevant Date"): (a) representing in aggregate more than 0.1% of the total number of shares in issue on the Relevant Date; and (b) having an aggregate value, based on the closing price of the shares as stated in the Stock Exchange's daily quotations sheet on the Relevant Date in excess of HK\$5,000,000, such proposed grant of options must be approved by the shareholders of the Company in general meeting.

The period under which an option must be exercised shall be such period as the Board may in its absolute discretion determine at the time of grant, save that such period shall not be longer than ten years from the date on which an offer is made to the Participant pursuant to the Share Option Scheme. The minimum period for which an option must be held before it can be exercised is determined by the Board upon the grant of an option. The amount payable upon acceptance of an offer of the grant of an option is HK\$1.00. The full amount of the exercise price for the subscription of shares must be paid upon exercise of an option.

The subscription price in respect of each share issued pursuant to the exercise of the options granted under the Share Option Scheme shall be a price solely determined by the Board and notified to a Participant and shall be at least the highest of: (a) the closing price of the shares as stated in the Stock Exchange's daily quotation sheet on the offer date; (b) a price being the average of the closing prices of the shares as stated in the Stock Exchange's daily quotation sheets for the 5 business days immediately preceding the offer date; and (c) the nominal value of a share. The Share Option Scheme shall be valid and effective for a period of 10 years commencing on 15 November 2011. The Share Option Scheme had expired on 14 November 2021. As such, no share options were available for grant under the Share Option Scheme as at 1 July 2022 and 30 June 2023.

During FY2023, no share options were conditionally or unconditionally (as the case may be) granted. Accordingly, share options to subscribe for 4,500,000 ordinary shares of HK\$0.10 each of the Company were outstanding as at 30 June 2023.

As at 30 June 2023, 4,500,000 share options have been vested and issuable for the outstanding share options granted under the Share Option Scheme.

Details of the movements of the share options under the Share Option Scheme during FY2023 are as follows:

				Number of Share Options					
Grantees	Date of Grant	Exercise Price	Exercise Period	Balance as at 1 July 2022	Granted during the year	Exercised during the year	Cancelled during the year	Lapsed during the year	Balance as at 30 June 2023
<i>Director:</i> Dr. Lau Kin Shing, Charles	21 September 2015	HK\$3.84	21 September 2016 to 20 September 2025 (ii)	1,544,000	-	-	-	-	1,544,000
Sub – total:				1,544,000	-	-	-	-	1,544,000
Eligible employees (i)	21 September 2015	HK\$3.84	21 September 2016 to 20 September 2025 (ii)	2,956,000	-	-	-	-	2,956,000
Grand Total:				4,500,000	-	-	-	-	4,500,000

Notes:

- (i) Share options were granted to certain eligible employees, all working under employment contracts that are regarded as "continuous contracts" for the purposes of the Employment Ordinance (Chapter 57 of the Laws of Hong Kong) and are participants of the Share Option Scheme with share options not exceeding the respective individual limits.
- (ii) The share options granted to the above Director and eligible employees shall be vested in three equal tranches subject to certain vesting conditions as set out in their respective offer letters, including, among others, financial targets of the Group. The vesting periods of the share options are between the date of grant and the dates of commencement of exercise periods. The vesting and exercise periods of the share options are as follows:

Share options	Vesting period	Exercise period
One-third of share options (rounded up to the nearest 1,000 share options)	21 September 2015 to 20 September 2016	21 September 2016 to 20 September 2025
One-third of share options (rounded up to the nearest 1,000 share options)	21 September 2015 to 20 September 2017	21 September 2017 to 20 September 2025
Remaining share options	21 September 2015 to 20 September 2018	21 September 2018 to 20 September 2025

(iii) The values of share options are subject to (i) subjectivity and uncertainty relating to the assumptions to which such values are subject; and (ii) limitation of the model used to estimate such values.

Except as disclosed above, no share option had lapsed or was granted, exercised or cancelled under the Share Option Scheme during FY2023. Further details of the Share Option Scheme are disclosed in note 29 to the consolidated financial statements.

SHARE AWARD SCHEME

On 12 July 2018, the Board adopted a share award scheme (the "Share Award Scheme") to provide the Company with flexible means of giving incentives to the participants of the scheme in order to retain them for continual operation and development of the Group and to attract suitable personnel for further development of the Group.

The Board may, at its discretion, determine from time to time the vesting criteria and conditions or periods for the award shares to be vested.

The total number of shares to be granted under the Share Award Scheme shall not exceed 10% of the total number of issued shares of the Company from time to time. The maximum number of award shares which may be granted to a selected participant but unvested under the Share Award Scheme shall not exceed 1% of the total number of issued shares of the Company from time to time.

On 12 July 2018, 9,000,000 shares awards were granted to nine grantees including an executive director and other senior managers under the Share Award Scheme. Vesting of the shares is conditional upon the fulfilment of certain vesting conditions. The fair value of each awarded share at the grant date was HK\$2.00, which was equal to the market price of the shares on the date of grant. As the vesting condition of the first tranche was fulfilled by the grantees, 2,792,000 shares awards were vested to the grantees on 12 July 2019. As the vesting condition of the second tranche was fulfilled by the grantees, 3,000,000 shares awards were vested to the grantees on 12 July 2020. As the vesting condition of the third tranche was not fulfilled by the grantees, 3,260,848 shares awards were lapsed.

On 10 March 2023, 3,260,848 shares awards were promised granted to twelve grantees including senior managers under the Share Award Scheme. Vesting of the shares is conditional upon the fulfilment of certain vesting conditions. The awards will entitle the grantees to a total of 3,260,848 ordinary shares of HK\$0.10 each in the capital of the Company, representing approximately 0.34% of the total issued shares of the Company. The fair value of each awarded share at the grant date was HK\$0.83, which was equal to the market price of the shares on the date of grant. The fair value of the share awards was HK\$2,707,000, of which the Group recognized an expense of approximately HK\$2,707,000 for the year ended 30 June 2023. As the vesting condition was fulfilled by the grantees, 3,260,848 treasury shares were vested to the grantees on 24 April 2023.

On 26 June 2023, 13,601,000 shares awards were granted to twelve grantees including senior managers under the Share Award Scheme. Vesting of the shares is conditional upon the fulfilment of certain vesting conditions. The awards will entitle the grantees to a total of 13,601,000 ordinary shares of HK\$0.10 each in the capital of the Company, representing approximately 1.41% of the total issued Shares of the Company. The fair value of each awarded share at the grant date was HK\$0.85, which was equal to the market price of the shares on the date of grant. The fair value of the share awards was approximately HK\$11,561,000, of which the Group recognized an expense of approximately HK\$117,000 for the year ended 30 June 2023.

As at 25 July 2023 and 26 July 2023, the trustee of the Share Award Scheme had purchased 550,000 and 140,000 shares respectively. At the date of approval of these consolidated financial statements, the Company had 690,000 shares held under the Share Award Scheme, which represented approximately 0.07% of the Company's shares in issue as at the relevant date of purchase.

During FY2023, 16,861,848 award shares were conditionally or unconditionally (as the case may be) granted. As at 30 June 2023, 3,260,848 award shares had been vested and 13,601,000 award shares were outstanding. The number of share awards available for grant under the Share Award Scheme was 87,543,000 as at 1 July 2022 and 70,681,152 as at 30 June 2023 respectively. The number of shares that may be issued in respect of share awards granted under the Share Award Scheme during FY2023 divided by the weighted average number of ordinary shares in issue is 1.75%.

Details of the movements of the share award under the Share Award Scheme during FY2023 are as follows:

Grantees	Date of grant	Closing price immediately before the date of grant	As at 1 July 2022	Granted during FY2023	Vested during FY2023	Lapsed during FY2023	As at 30 June 2023	Vesting Period
Non-connected Grantees (Note 1)							
12 grantees (Note 2)	10 March 2023	HK\$0.83	-	3,260,848	3,260,848	-	-	-
12 grantees (Note 3)	26 June 2023	HK\$0.85	-	13,601,000	-	-	13,601,000	26 June 2023 to 26 June 2025
			-	16,861,848	3,260,848	-	13,601,000	

Notes:

- 1. Selected participants who are not connected with the Company or a connected person of the Company.
- 2. The fair value per share granted on 10 March 2023: HKD0.83.
- 3. The fair value per share granted on 26 June 2023: HKD0.85.
- 4. A total of 3,260,848 shares were vested during FY2023, and the weighted average closing price of the relevant shares before the vesting date was HKD0.80.
- 5. During FY2023, no shares were cancelled under the Share Award Scheme.
- 6. As at 30 June 2023, the number of share awards available for grant under the Share Award Scheme was 70,681,152 shares, and the number of underlying shares was 70,681,152 shares, accounting for approximately 7.32% of the total issued shares of the Company.

For more details, please refer to the announcements of the Company dated 10 March 2023, 26 April 2023 and 26 June 2023 respectively.

Further details of the Share Award Scheme are disclosed in note 30 to the consolidated financial statements of the Group for FY2023.

RELATED PARTY TRANSACTIONS

On 1 June 2021, Sitoy (Hong Kong) Handbag Factory Limited (as tenant), an indirect wholly-owned subsidiary of the Company, entered into the renewal tenancy agreement with Maxon Properties Limited ("Maxon") (as landlord), a company incorporated in Hong Kong with limited liability which is directly wholly-owned by Mr. Yeung Michael Wah Keung ("Mr. Michael Yeung"), in relation to the lease of the residential unit situated at Kadoorie Avenue, Kowloon, Hong Kong for a term of three years commencing on 1 July 2021, at a monthly rental of HK\$200,000 per month (inclusive of government rent, government rates and management fees).

Mr. Michael Yeung is an executive Director, the Chairman and a controlling shareholder of the Company. Maxon being an associate of Mr. Michael Yeung, is therefore a connected person of the Company under Rule 14A.07 of the Listing Rules. Accordingly, the above constitutes a connected transaction of the Company under Chapter 14A of the Listing Rules. For further details, please refer to the announcement of the Company dated 1 June 2021.

The related party transactions of the Company for FY2023 are set out in note 35 to the consolidated financial statements of the Group for FY2023. Except for those disclosed in note 35 to the consolidated financial statements of the Group for FY2023, other related party transactions of the Company did not constitute connected transactions or continuing connected transactions of the Company under Chapter 14A of the Listing Rules which are required to comply with any of the reporting, announcement or independent shareholders' approval requirements under the Listing Rules. The Company has complied with the disclosure requirements in accordance with Chapter 14A of the Listing Rules in respect of the connected transactions and the continuing connected transactions entered into by the Group during FY2023.

SUFFICIENCY OF PUBLIC FLOAT

Based on information that is publicly available to the Company and within the knowledge of the Directors as at the latest practicable date prior to the issue of this report, the Company has maintained sufficient public float of not less than 25% of its shares in the hands of the public throughout the year and up to the date of this report.

EVENTS AFTER THE END OF THE REPORTING PERIOD

There are no material events affecting the Company and its subsidiaries which have occurred since the end of the financial year and up to the date of this annual report.

CORPORATE GOVERNANCE

Principal corporate governance practices adopted by the Company are set out in the Corporate Governance Report on pages 24 to 38 of this annual report.

BUSINESS REVIEW

A fair review of the business and outlook of the Company as well as a discussion and analysis of the Group's performance during FY2023 and the material factors underlying its results and financial position can be found in the Chairman's Statement on pages 8 to 11 and the Management Discussion & Analysis on pages 12 to 19 of this annual report. An analysis using financial key performance indicators can be found in the Financial Highlights on pages 6 to 7 of this annual report. These discussions and financial highlights form part of this Directors' Report.

COMPLIANCE WITH THE RELEVANT LAWS AND REGULATIONS

The Company complies with the requirements under the Companies Law of the Cayman Islands, the Listing Rules and the SFO for, among other things, the disclosure of information and corporate governance.

The PRC subsidiaries are governed by the laws and regulations relating to taxation, foreign exchange, product quality, trademarks, environmental protection, labor and social insurance. Any non-compliance will impose fines or other serious penalty actions against the PRC subsidiaries. We have implemented various measures to ensure compliance with such laws and regulations, including but not limited to consulting our PRC legal adviser and tax professional.

During FY2023, there was no material breach of or non-compliance with the applicable laws and regulations by the Group that have a significant impact on the Group's business.

PRINCIPAL RISKS AND UNCERTAINTIES

The Group's activities involve retail business, manufacturing business as well as property investment business. The principal types of risk faced by each business segment are listed below.

Retail business

For the retail business, the risks and uncertainties include:

- Falling consumer spending leading to excess inventory in the retail channels and the need for aggressive discounting activity, and/or inventory obsolescence and discounting due to rapid changes in fashion trends.
- Changes in government policy that reduce customers' desire to buy fashion products.
- The Group faces risks associated with the reliance on/potential loss of key management personnel.
- Impact on sales, costs, profit and cash:
 - Economic conditions in China
 - Change in market trends
 - Cost of wages and salaries, rents, services and utilities
 - Competitor activity
- The Group's operations and interests in other areas are subject to the risk of adverse movements in foreign currency exchange rates as the HK\$ is used as the reporting currency.
- Failure or unavailability of operational and/or IT infrastructure.

Manufacturing business

For the manufacturing business, the risks and uncertainties include:

- The Group faces risks and challenges associated with managing different production line staff.
- The Group faces risks associated with the reliance on/potential loss of key management personnel.
- Changes in government policy that may create adversity for the manufacturing industry.
- Fluctuations in commodities and other production inputs could impact the profitability of the Group.
- Impact on sales, costs, profit and cash:
 - Economic conditions
 - Rising cost of wages and salaries, rents, services and utilities
 - Change in market trends
 - Competitor activity
- Failure or unavailability of operational and/or IT infrastructure.

Property investment business

For property investment business, the risks and uncertainties include:

- The Group faces risks and challenges associated with locating potential tenants with acceptable price and other terms.
- Changes in government policy that may create adversity for the real estate market.
- The Group faces risks associated with the reliance on/potential loss of key management personnel.
- Impact on sales, costs, profit and cash:
 - Global market fluctuation and economic conditions in Hong Kong
 - Macroeconomic environment of Hong Kong
 - Interest rate of Hong Kong
 - Real estate market in Hong Kong
 - Cost of agency fee
- The Group faces the risk of declining fair value of the investment properties in the future.
- Possibility of realization of the assumption used in valuation of the properties.

KEY RELATIONSHIPS WITH EMPLOYEES, CUSTOMERS AND SUPPLIERS

Employees

We believe that our employees are important assets of the Group. We use our best efforts to attract and retain appropriate and suitable personnel. We assess the available human resources on a continuous basis and will determine the need to recruit additional personnel to cope with our business development from time to time. We also emphasise continuing education and quality training of our staff to enhance their work performance. We offer training programmes to our employees, which are designed to develop their skills to meet our enterprise goals and our customers' requirements.

The Group also values the knowledge and skills of its employees, and continues to provide favourable career development opportunities for its employees.

The Group offers attractive remuneration packages to its employees, which include salary, discretionary bonuses and allowance. We determine the salaries of our employees mainly on the basis of their qualifications, experience, position and seniority.

Customers

We maintain close and stable relationships with our major customers. However, due to the business nature, we do not have any long-term contracts with our major customers. To cope with this situation, we maintain our relationships with our customers by ensuring the quality of our products and services, on-time delivery and maintaining our reputation in the industry.

We strive to strengthen our market position and actively establish rapport with potential customers from time to time, introducing our expertise and experience in the industry.

We believe that our ability to maintain our retail services at a high standard would improve customer satisfaction and in turn enhance our capacity in the future.

The Group generally allows the credit terms from its manufacturing customers including telegraphic transfers before shipment, letters of credit at sight to 150 days and telegraphic transfers within 14 to 150 days. Please refer to the note 21 to the consolidated financial statements for more details of the trade receivables of the Group as at 30 June 2023.

During the year, the Group has not experienced any major disruption of business due to shipment delay or default of payment by our customers due to their financial difficulties. We did not have any major product dispute with our customers.

Suppliers

The Group has always paid great attention to and maintained a good working relationship with the upstream suppliers. We maintain a list of approved suppliers. We assess and evaluate the industry qualification, reference check, business scale, on-time delivery, financial stability and compliance history of the suppliers to determine whether a supplier is eligible for inclusion in the list of approved suppliers. We generally procure materials from suppliers in the list of approved suppliers to ensure the quality of the materials supplied.

We have not entered into long term agreements with our suppliers.

Close relationships with a stable list of reliable suppliers would enable us to obtain quotes in an efficient manner. It would also enable us to provide quality work in a timely manner, whereby we can procure the necessary materials and supplies as and when they are needed from time to time, reducing the risk of shortage or delay in delivery of materials causing disruption to our works. We believe that our reputation in the industry of on-time settlement of accounts payable helps us build a stable network of quality suppliers. We have therefore cultivated long term and well-established relationships with the major suppliers.

The payment terms granted by suppliers were generally from telegraphic transfers before shipment to 120 days. The payables were usually settled within the credit period. Please refer to the note 25 to the consolidated financial statements for more details of the trade payables of the Group as at 30 June 2023.

The Group did not have any significant disputes with its major suppliers during the year.

The aforementioned suppliers and customers are good working partners creating value for the Group.

AUDITORS

A resolution will be proposed at the forthcoming annual general meeting to re-appoint Ernst & Young as auditors of the Company to hold office until the conclusion of the next annual general meeting of the Company.

On behalf of the Board Sitoy Group Holdings Limited

Yeung Michael Wah Keung Chairman Hong Kong, 25 September 2023



Ernst & Young 27/F, One Taikoo Place 979 King's Road Quarry Bay, Hong Kong 安永會計師事務所 香港鰂魚涌英皇道979號 太古坊一座27樓 Tel 電話: +852 2846 9888 Fax 傳真: +852 2868 4432 ey.com

To the shareholders of Sitoy Group Holdings Limited (Incorporated in the Cayman Islands with limited liability)

OPINION

We have audited the consolidated financial statements of Sitoy Group Holdings Limited (the "Company") and its subsidiaries (the "Group") set out on pages 60 to 153 which comprise the consolidated statement of financial position as at 30 June 2023, and the consolidated statement of profit or loss, the consolidated statement of comprehensive income, the consolidated statement of changes in equity and the consolidated statement of cash flows for the year then ended, and notes to the consolidated financial statements, including a summary of significant accounting policies.

In our opinion, the consolidated financial statements give a true and fair view of the consolidated financial position of the Group as at 30 June 2023, and of its consolidated financial performance and its consolidated cash flows for the year then ended in accordance with International Financial Reporting Standards ("IFRSs") issued by the International Accounting Standards Board ("IASB") and have been properly prepared in compliance with the disclosure requirements of the Hong Kong Companies Ordinance.

BASIS FOR OPINION

We conducted our audit in accordance with Hong Kong Standards on Auditing ("HKSAs") issued by the Hong Kong Institute of Certified Public Accountants ("HKICPA"). Our responsibilities under those standards are further described in the *Auditor's responsibilities for the audit of the consolidated financial statements* section of our report. We are independent of the Group in accordance with the HKICPA's *Code of Ethics for Professional Accountants* (the "Code"), and we have fulfilled our other ethical responsibilities in accordance with the Code. We believe that the audit evidence we have obtained is sufficient and appropriate to provide a basis for our opinion.

KEY AUDIT MATTERS

Key audit matters are those matters that, in our professional judgement, were of most significance in our audit of the consolidated financial statements of the current period. These matters were addressed in the context of our audit of the consolidated financial statements as a whole, and in forming our opinion thereon, and we do not provide a separate opinion on these matters. For each matter below, our description of how our audit addressed the matter is provided in that context.

We have fulfilled the responsibilities described in the *Auditor's responsibilities for the audit of the consolidated financial statements* section of our report, including in relation to these matters. Accordingly, our audit included the performance of procedures designed to respond to our assessment of the risks of material misstatement of the consolidated financial statements. The results of our audit procedures, including the procedures performed to address the matters below, provide the basis for our audit opinion on the accompanying consolidated financial statements.

KEY AUDIT MATTERS (continued)

Key audit matter

Valuation of investment properties

As at 30 June 2023, investment properties amounted to We considered the objectivity, independence and expertise of approximately HK\$692,456,000, represented approximately the external appraiser. We assessed the valuation approach 32% of the total consolidated assets of the Group, which and the key assumptions used, which included market rent, was material to the consolidated financial statements. To market yield, term yield and estimated price, which were used support management's assessment of the fair value of the in developing the valuation through the income approach investment properties, it is the Group's policy that property or market approach. Our internal valuation specialists were valuations are performed by an external appraiser at least involved to assist us in evaluating the techniques and key once a year. The valuation of the investment properties assumptions used in the calculation based on valuation involving significant judgement was highly dependent on guidelines and industry practice. estimates and was based on a number of assumptions, such as market rent, market yield and term yield.

The related accounting policies, estimates and disclosures of the valuation of investment properties are included in notes 2.4, 3(iv) and 16 to the consolidated financial statements.

Provision for inventories

approximately HK\$214,441,000. Because of the rapidly inventories with reference to their ageing, the condition of changing market conditions, significant judgement and inventories, and the historical and prevailing sales trend. estimates made by management are involved in identifying We also evaluated sales forecasts prepared by management inventories with net realisable values that are lower than through benchmarking against market information and the their costs, and the obsolescence with reference to the selling historical sales trend of the Group. prices and saleability of inventories, and prevailing sales trend.

the provision for inventories are included in notes 2.4, 3(vii) reporting period and the Group's pricing strategy. and 20 to the consolidated financial statements.

How our audit addressed the key audit matter

As at 30 June 2023, the Group's inventories amounted to We evaluated management's assessment of obsolescence of

Our procedures included, among others, selecting samples of inventories and reviewing their net realisable values with The related accounting policies, estimates and disclosures of reference to their selling prices subsequent to the end of the

OTHER INFORMATION INCLUDED IN THE ANNUAL REPORT

The directors of the Company (the "Directors") are responsible for the other information. The other information comprises the information included in the Annual Report, other than the consolidated financial statements and our auditor's report thereon.

Our opinion on the consolidated financial statements does not cover the other information and we do not express any form of assurance conclusion thereon.

In connection with our audit of the consolidated financial statements, our responsibility is to read the other information and, in doing so, consider whether the other information is materially inconsistent with the consolidated financial statements, or our knowledge obtained in the audit or otherwise appears to be materially misstated. If, based on the work we have performed, we conclude that there is a material misstatement of this other information, we are required to report that fact. We have nothing to report in this regard.

RESPONSIBILITIES OF THE DIRECTORS FOR THE CONSOLIDATED FINANCIAL STATEMENTS

The directors of the Company are responsible for the preparation of the consolidated financial statements that give a true and fair view in accordance with IFRSs issued by the IASB and the disclosure requirements of the Hong Kong Companies Ordinance, and for such internal control as the directors determine is necessary to enable the preparation of consolidated financial statements that are free from material misstatement, whether due to fraud or error.

In preparing the consolidated financial statements, the directors of the Company are responsible for assessing the Group's ability to continue as a going concern, disclosing, as applicable, matters related to going concern and using the going concern basis of accounting unless the directors of the Company either intend to liquidate the Group or to cease operations or have no realistic alternative but to do so.

The directors of the Company are assisted by the Audit Committee in discharging their responsibilities for overseeing the Group's financial reporting process.

AUDITOR'S RESPONSIBILITIES FOR THE AUDIT OF THE CONSOLIDATED FINANCIAL STATEMENTS

Our objectives are to obtain reasonable assurance about whether the consolidated financial statements as a whole are free from material misstatement, whether due to fraud or error, and to issue an auditor's report that includes our opinion. Our report is made solely to you, as a body, and for no other purpose. We do not assume responsibility towards or accept liability to any other person for the contents of this report.

Reasonable assurance is a high level of assurance, but is not a guarantee that an audit conducted in accordance with HKSAs will always detect a material misstatement when it exists. Misstatements can arise from fraud or error and are considered material if, individually or in the aggregate, they could reasonably be expected to influence the economic decisions of users taken on the basis of these consolidated financial statements.

AUDITOR'S RESPONSIBILITIES FOR THE AUDIT OF THE CONSOLIDATED FINANCIAL STATEMENTS (continued)

As part of an audit in accordance with HKSAs, we exercise professional judgement and maintain professional scepticism throughout the audit. We also:

- Identify and assess the risks of material misstatement of the consolidated financial statements, whether due to fraud or error, design and perform audit procedures responsive to those risks, and obtain audit evidence that is sufficient and appropriate to provide a basis for our opinion. The risk of not detecting a material misstatement resulting from fraud is higher than for one resulting from error, as fraud may involve collusion, forgery, intentional omissions, misrepresentations, or the override of internal control.
- Obtain an understanding of internal control relevant to the audit in order to design audit procedures that are appropriate in the circumstances, but not for the purpose of expressing an opinion on the effectiveness of the Group's internal control.
- Evaluate the appropriateness of accounting policies used and the reasonableness of accounting estimates and related disclosures made by the directors.
- Conclude on the appropriateness of the directors' use of the going concern basis of accounting and, based on the audit evidence obtained, whether a material uncertainty exists related to events or conditions that may cast significant doubt on the Group's ability to continue as a going concern. If we conclude that a material uncertainty exists, we are required to draw attention in our auditor's report to the related disclosures in the consolidated financial statements or, if such disclosures are inadequate, to modify our opinion. Our conclusions are based on the audit evidence obtained up to the date of our auditor's report. However, future events or conditions may cause the Group to cease to continue as a going concern.
- Evaluate the overall presentation, structure and content of the consolidated financial statements, including the disclosures, and whether the consolidated financial statements represent the underlying transactions and events in a manner that achieves fair presentation.
- Obtain sufficient appropriate audit evidence regarding the financial information of the entities or business activities within the Group to express an opinion on the consolidated financial statements. We are responsible for the direction, supervision and performance of the group audit. We remain solely responsible for our audit opinion.

We communicate with the Audit Committee regarding, among other matters, the planned scope and timing of the audit and significant audit findings, including any significant deficiencies in internal control that we identify during our audit.

We also provide the Audit Committee with a statement that we have complied with relevant ethical requirements regarding independence and to communicate with them all relationships and other matters that may reasonably be thought to bear on our independence, and where applicable, actions taken to eliminate threats or safeguards applied.

AUDITOR'S RESPONSIBILITIES FOR THE AUDIT OF THE CONSOLIDATED FINANCIAL STATEMENTS (continued)

From the matters communicated with the Audit Committee, we determine those matters that were of most significance in the audit of the consolidated financial statements of the current period and are therefore the key audit matters. We describe these matters in our auditor's report unless law or regulation precludes public disclosure about the matter or when, in extremely rare circumstances, we determine that a matter should not be communicated in our report because the adverse consequences of doing so would reasonably be expected to outweigh the public interest benefits of such communication.

The engagement partner on the audit resulting in this independent auditor's report is Ho Siu Fung, Terence.

Ernst & Young Certified Public Accountants Hong Kong

25 September 2023

CONSOLIDATED STATEMENT OF PROFIT OR LOSS

Year ended 30 June 2023

		Year ended	30 June
	Notes	2023 HK\$'000	2022 HK\$'000 (restated)
CONTINUING OPERATIONS			
REVENUE Cost of sales	6	1,827,792 (1,222,076)	1,845,875 (1,311,900)
Gross profit		605,716	533,975
Other income and gains	6	57,835	37,594
Selling and distribution expenses	0	(182,305)	(157,243)
Administrative expenses		(206,420)	(216,526)
Other expenses		(13,016)	(1,456)
Impairment losses on financial assets, net		(97)	(6,110)
Finance costs	8	(3,058)	(5,539)
PROFIT BEFORE TAX FROM CONTINUING			
OPERATIONS	7	258,655	184,695
Income tax expense	11	(55,859)	(34,306)
PROFIT FOR THE YEAR FROM CONTINUING OPERATIONS		202,796	150,389
DISCONTINUED OPERATION			
Loss for the year from a discontinued operation	12	-	(38,859)
PROFIT FOR THE YEAR		202,796	111,530
Attributable to:			
Owners of the Company Non-controlling interests		202,796	111,647 (117)
		202,796	111,530
EARNINGS PER SHARE ATTRIBUTABLE TO ORDINARY EQUITY HOLDERS OF THE PARENT	14		
Basic			
– For profit for the year (HK cents)		21.05	11.60
- For profit from continuing operations (HK cents)		21.05	15.62
Diluted – For profit for the year (HK cents)		21.05	11.56
- For profit from continuing operations (HK cents)		21.05	15.58

CONSOLIDATED STATEMENT OF COMPREHENSIVE INCOME Year ended 30 June 2023

	Year ended 3	0 June
	2023 HK\$'000	2022 HK\$'000 (restated)
PROFIT FOR THE YEAR	202,796	111,530
OTHER COMPREHENSIVE INCOME/(LOSS)		
Other comprehensive income that may be reclassified to profit or loss in subsequent periods: Exchange differences:		
Exchange differences on translation of foreign operations	(95,253)	(57,668)
Net other comprehensive loss that may be reclassified to profit or loss in subsequent periods	(95,253)	(57,668)
OTHER COMPREHENSIVE LOSS FOR THE YEAR, NET OF TAX	(95,253)	(57,668)
TOTAL COMPREHENSIVE INCOME FOR THE YEAR	107,543	53,862
Attributable to: Owners of the Company Non-controlling interests	107,543	53,979 (117)
	107,543	53,862

CONSOLIDATED STATEMENT OF FINANCIAL POSITION

30 June 2023

	Notes	As at 30 June 2023 HK\$'000	As at 30 June 2022 HK\$'000 (restated)
NON-CURRENT ASSETS			
Property, plant and equipment	15	281,499	319,796
Investment properties	16	692,456	699,756
Right-of-use assets	17(a)	59,227	58,773
Other intangible assets	18	2,424	2,424
Deferred tax assets	19	15,315	20,950
Other non-current assets	22	163	554
Total non-current assets		1,051,084	1,102,253
CURRENT ASSETS			
Inventories	20	214,441	286,719
Trade receivables	21	381,831	382,874
Prepayments, other receivables and other assets	22	62,735	82,694
Pledged deposits	23	24,793	46,858
Cash and cash equivalents	23	403,855	314,783
Total current assets		1,087,655	1,113,928
CURRENT LIABILITIES			
Interest-bearing bank borrowings	24	_	62,544
Trade and bills payables	25	161,661	225,256
Other payables and accruals	26	91,557	96,282
Lease liabilities	17(b)	23,453	23,866
Tax payable	()	51,992	11,338
Total current liabilities		328,663	419,286
NET CURRENT ASSETS		758,992	694,642
TOTAL ASSETS LESS CURRENT LIABILITIES		1,810,076	1,796,895
NON-CURRENT LIABILITIES			
Lease liabilities	17(b)	24,057	22,186
Deferred tax liabilities	19	5,160	7,135
Deferred income	27	1,111	1,923
Total non-current liabilities		30,328	31,244
Net assets		1,779,748	1,765,651
EQUITY			
Share capital	28	96,543	96,543
Treasury shares	20		(6,375)
Reserves	31	1,683,205	1,675,483
Equity attributable to owners of the Company Non-controlling interests		1,779,748	1,765,651
Total equity		1,779,748	1,765,651

Yeung Andrew Kin Director

CONSOLIDATED STATEMENT OF CHANGES IN EQUITY Year ended 30 June 2023

	Attributable to owners of the Company												
	Share capital HK\$'000 (note 28)	Treasury shares HK\$'000	Share premium account* HK\$'000 (note 31)	Share option/ award reserve* HK\$'000 (notes 29, 30)	Merger reserve* HK\$'000 (note 31)	Statutory reserve fund* HK\$'000 (note 31)	Asset revaluation reserve* HKS'000	Other reserve* HKS'000	Exchange fluctuation reserve* HKS'000	Retained profits* HKS'000	Total HK\$'000	Non- controlling interests HK\$'000	Total equity HK\$'000
At 1 July 2022 (audited)	%,543	(6,375)	922,063	11,137	4,030	87,092	24,688	(29,050)	(97,857)	753,265	1,765,536	-	1,765,536
Effect of adoption of amendments to IAS 12 (note 2.2(e))	-	-	-	-	-	-	-	-	-	115	115	-	115
At 1 July 2022 (restated)	%,543	(6,375)	922,063	11,137	4,030	87,092	24,688	(29,050)	(97,857)	753,380	1,765,651	-	1,765,651
Profit for the year	-	-	-	-	-	-	-	-	-	202,796	202,796	-	202,796
Other comprehensive income for the year:													
Exchange differences related to													
foreign operations	-	-	-	-	-	-	-	-	(95,253)	-	(95,253)	-	(95,253)
Total comprehensive income/(loss)													
for the year	-	-	-	-	-	-	-	-	(95,253)	202,796	107,543	-	107,543
Equity-settled share award arrangement	-	-	-	117	-	-	-	-	-	-	117	-	117
Equity-settled share award vested	-	6,375	2,748	(6,416)	-	-	-	-	-	-	2,707	-	2,707
2022 special and final dividend	-	-	-	-	-	-	-	-	-	(57,762)	(57,762)	-	(57,762)
2023 interim dividend declared	-	-	-	-	-	-	-	-	-	(38,508)	(38,508)	-	(38,508)
Transfer from retained profits	-	-	-	-	-	4,112	-	-	-	(4,112)	-	-	-
At 30 June 2023	96,543	-	924,811	4,838	4,030	91,204	24,688	(29,050)	(193,110)	855,794	1,779,748	-	1,779,748

CONSOLIDATED STATEMENT OF CHANGES IN EQUITY

Year ended 30 June 2023

					ł	Attributable to ow	ners of the Compa	ny						
	Share capital HK\$'000 (note 28)	Treasury shares HKS'000	Share premium account ⁶ HK\$'000 (note 31)	Share option/ award reserve* HK\$'000 (notes 29, 30)	Merger reserve ⁴ HKS'000 (note 31)	Statutory reserve fund* HK\$*000 (note 31)	Asset revaluation reserve ⁴ HK\$'000	Other reserve* HK\$'000	Fair value reserve of financial assets at fair value through other comprehensive income* HK\$'000	Exchange fluctuation reserve ⁴ HK\$'000	Retained profits* HK\$'000	Total HK\$'000	Non- controlling interests HK\$'000	Total equity HK\$'000
At 1 July 2021 (audited)	96,543	(6,375)	922,063	11,137	4,030	78,160	24,688	(29,050)	1,492	(40,189)	679,449	1,741,948	6,787	1,748,735
Effect of adoption of amendments to														
IAS 12 (note 2.2(e))	-	-	-	-	-	-	-	-	-	-	97	97	-	97
At 1 July 2021 (restated)	96,543	(6,375)	922,063	11,137	4,030	78,160	24,688	(29,050)	1,492	(40,189)	679,546	1,742,045	6,787	1,748,832
Profit for the year (restated)	-	-	-	-	-	-	-	-	-	-	111,647	111,647	(117)	111,530
Other comprehensive income for the year: Exchange differences related to										(57 (20)		(77 (70)		(57.770)
foreign operations	-	-	-	-	-	-	-	-	-	(57,668)	-	(57,668)	-	(57,668)
Total comprehensive income/(loss)														
for the year (restated)	-	-	-	-	-	-	-	-	-	(57,668)	111,647	53,979	(117)	53,862
Disposal of a subsidiary	-	-	-	-	-	-	-	-	(1,492)	-	-	(1,492)	(6,670)	(8,162)
2021 special dividend declared	-	-	-	-	-	-	-	-	-	-	(9,627)	(9,627)	-	(9,627)
2022 interim dividend declared	-	-	-	-	-	-	-	-	-	-	(19,254)	(19,254)	-	(19,254)
Transfer from retained profits	-	-	-	-	-	8,932	-	-	-	-	(8,932)	-	-	-
At 30 June 2022 (restated)	96,543	(6,375)	922,063	11,137	4,030	87,092	24,688	(29,050)	-	(97,857)	753,380	1,765,651	-	1,765,651

* These reserve accounts comprise the consolidated reserves of HK\$1,683,205,000 (30 June 2022 (restated): HK\$1,675,483,000) in the consolidated statement of financial position.

CONSOLIDATED STATEMENT OF CASH FLOWS Year ended 30 June 2023

		Year ended 3	0 June
	Notes	2023 HK\$'000	2022 HK\$'000
CASH FLOWS FROM OPERATING ACTIVITIES			
Profit before tax:			
From continuing operations		258,655	184,695
From a discontinued operation		_	(44,357
Adjustments for:			
Finance costs	8, 12	3,058	7,289
Loss on disposal of items of property, plant and equipment	7	4,573	497
Depreciation of property, plant and equipment	15	32,500	37,697
Depreciation of right-of-use assets	17	29,683	34,976
Amortisation of other intangible assets	18	_	253
Amortisation of deferred income	27	(698)	(423)
Covid-19-related rent concessions from lessors	17	(1,780)	(2,090)
Changes in fair value of investment properties	7	7,300	200
Equity-settled share award expense	30	2,824	-
Impairment of trade receivables and other receivables, net		97	6,037
Loss on disposal of the discontinued operation	12	_	2,894
Reclassification to profit or loss in respect of debt investments at			
fair value through other comprehensive income upon disposal	12	_	(1,492)
Loss recognised on the remeasurement to fair value	12	_	9,165
Reversal of write-down of inventories to net realisable value		(14,562)	(21,037)
		321,650	214,304
Decrease/(increase) in trade receivables		6,368	(167,398)
Decrease in prepayments, other receivables and other assets		19,496	1,254
Decrease/(increase) in inventories		58,561	(48,927)
(Decrease)/increase in trade and bills payables		(50,451)	21,167
(Decrease)/increase in other payables and accruals		(59,013)	(28,262)
Cash generated from/(used in) operations		296,611	(7,862)
Hong Kong profits tax paid		(1,235)	(4,352)
PRC corporate income tax paid		(11,093)	(17,761)
Other regions tax paid		(438)	_
NET CASH FLOWS FROM/(USED IN) OPERATING ACTIVITIES		283,845	(29,975)

CONSOLIDATED STATEMENT OF CASH FLOWS

Year ended 30 June 2023

		Year ended 3	0 June
	Note	2023 HK\$'000	2022 HK\$'000
CASH FLOWS FROM INVESTING ACTIVITIES			
Purchases of items of property, plant and equipment		(14,665)	(12,982)
Proceeds from disposal of items of property, plant and equipment		1,867	2,152
Disposal of a subsidiary		6,567	42,442
NET CASH FLOWS (USED IN)/FROM INVESTING ACTIVITIES		(6,231)	31,612
CASH FLOWS FROM FINANCING ACTIVITIES			
New interest-bearing bank borrowings raised		_	204,657
Repayment of interest-bearing bank borrowings		(62,645)	(266,506)
Dividends paid		(96,270)	(28,881)
Interest paid		(3,058)	(7,289)
Decrease/(increase) in pledged deposits		21,215	(21,639)
Principal portion of lease payments		(27,891)	(37,132)
NET CASH FLOWS USED IN FINANCING ACTIVITIES		(168,649)	(156,790)
NET INCREASE/(DECREASE) IN CASH AND CASH EQUIVALENTS		108,965	(155,153)
Cash and cash equivalents at beginning of year		314,783	477,820
Effect of foreign exchange rate changes, net		(19,893)	(7,884)
CASH AND CASH EQUIVALENTS AT END OF YEAR		403,855	314,783
ANALYSIS OF BALANCES OF CASH AND CASH EQUIVALENTS			
Cash and cash equivalents as stated in the statement of financial position		403,855	314,783
CASH AND CASH EQUIVALENTS AS STATED IN THE STATEMENT			
OF FINANCIAL POSITION	23	403,855	314,783

Year ended 30 June 2023

1. CORPORATE AND GROUP INFORMATION

Sitoy Group Holdings Limited (the "Company") was incorporated as an exempted company with limited liability in the Cayman Islands on 21 February 2008 under the Companies Law, Chapter 22 (Law 3 of 1961, as consolidated and revised) of the Cayman Islands. The registered address of the Company is Grand Pavilion, Hibiscus Way, 802 West Bay Road, P.O. Box 31119, KY1-1205, Cayman Islands. In the opinion of the Directors, the Company's controlling shareholders are Mr. Yeung Michael Wah Keung and Dr. Yeung Wo Fai.

The principal activities of the Company and its subsidiaries (collectively referred to as the "Group") are the design, research, development, manufacture, sale, retailing and wholesale of handbags, small leather goods, travel goods and footwear products, the provision of advertising and marketing services and property investment.

The Company's shares were listed on the Main Board of The Stock Exchange of Hong Kong Limited (the "Hong Kong Exchange") on 6 December 2011.

2.1 BASIS OF PREPARATION

These consolidated financial statements have been prepared in accordance with International Financial Reporting Standards ("IFRSs") (which include all International Financial Reporting Standards, International Accounting Standards ("IASs") and Interpretations) issued by the International Accounting Standards Board ("IASB") and the disclosure requirements of the Hong Kong Companies Ordinance. They have been prepared under the historical cost convention, except for investment properties which have been measured at fair value. The consolidated financial statements are presented in Hong Kong dollars ("HK\$") and all values are rounded to the nearest thousand except when otherwise indicated.

Basis of consolidation

The consolidated financial statements include the financial statements of the Group for the year ended 30 June 2023. A subsidiary is an entity (including a structured entity), directly or indirectly, controlled by the Company. Control is achieved when the Group is exposed, or has rights, to variable returns from its involvement with the investee and has the ability to affect those returns through its power over the investee (i.e., existing rights that give the Group the current ability to direct the relevant activities of the investee).

Generally, there is a presumption that a majority of voting rights results in control. When the Company has, directly or indirectly, less than a majority of the voting or similar rights of an investee, the Group considers all relevant facts and circumstances in assessing whether it has power over an investee, including:

- (a) the contractual arrangement with the other vote holders of the investee;
- (b) rights arising from other contractual arrangements; and
- (c) the Group's voting rights and potential voting rights.

Year ended 30 June 2023

2.1 BASIS OF PREPARATION (continued)

Basis of consolidation (continued)

The financial statements of the subsidiaries are prepared for the same reporting period as the Company, using consistent accounting policies. The results of subsidiaries are consolidated from the date, on which the Group obtains control, and continue to be consolidated until the date that such control ceases.

Profit or loss and each component of other comprehensive income are attributed to the owners of the parent of the Group. All intra-group assets and liabilities, equity, income, expenses and cash flows relating to transactions between members of the Group are eliminated in full on consolidation.

The Group reassesses whether or not it controls an investee if facts and circumstances indicate that there are changes to one or more of the three elements of control described above. A change in the ownership interest of a subsidiary, without a loss of control, is accounted for as an equity transaction.

If the Group loses control over a subsidiary, it derecognises (i) the assets (including goodwill) and liabilities of the subsidiary, (ii) the carrying amount of any non-controlling interest and (iii) the cumulative translation differences recorded in equity; and recognises (i) the fair value of the consideration received, (ii) the fair value of any investment retained and (iii) any resulting surplus or deficit in profit or loss. The Group's share of components previously recognised in other comprehensive income is reclassified to profit or loss or retained profits, as appropriate, on the same basis as would be required if the Group had directly disposed of the related assets or liabilities.

2.2 CHANGES IN ACCOUNTING POLICIES AND DISCLOSURES

The Group has adopted the following revised IFRSs for the first time for the current year's financial statements.

Amendments to IFRS 3	Reference to the Conceptual Framework
Amendment to IAS 16	Property, Plant and Equipment: Proceeds before Intended Use
Amendments to IAS 37	Onerous Contracts – Cost of Fulfilling a Contract
Annual Improvements to IFRSs 2018-2020	Amendments to IFRS 1, IFRS 9, Illustrative Examples
	accompanying IFRS 16, and IAS 41
Amendments to IAS 12	Deferred Tax related to Assets and Liabilities arising from a Single
	Transaction

Year ended 30 June 2023

2.2 CHANGES IN ACCOUNTING POLICIES AND DISCLOSURES (continued)

The nature and the impact of the new and revised IFRSs that are applicable to the Group are described below:

- (a) Amendments to IFRS 3 replace a reference to the previous Framework for the Preparation and Presentation of Financial Statements with a reference to the Conceptual Framework for Financial Reporting (the "Conceptual Framework") issued in June 2018 without significantly changing its requirements. The amendments also add to IFRS 3 an exception to its recognition principle for an entity to refer to the Conceptual Framework to determine what constitutes an asset or a liability. The exception specifies that, for liabilities and contingent liabilities that would be within the scope of IAS 37 or IFRIC-Int 21 if they were incurred separately rather than assumed in a business combination, an entity applying IFRS 3 should refer to IAS 37 or IFRIC-Int 21 respectively instead of the Conceptual Framework. Furthermore, the amendments clarify that contingent assets do not qualify for recognition at the acquisition date. The Group has applied the amendments prospectively to business combinations that occurred on or after 1 January 2022. As there were no contingent assets, liabilities and contingent liabilities within the scope of the amendments arising in the business combination that occurred during the period, the amendments did not have any impact on the financial position and performance of the Group.
- (b) Amendments to IAS 16 prohibit an entity from deducting from the cost of an item of property, plant and equipment any proceeds from selling items produced while bringing that asset to the location and condition necessary for it to be capable of operating in the manner intended by management. Instead, an entity recognises the proceeds from selling any such items, and the cost of those items, in profit or loss. The Group has applied the amendments retrospectively to items of property, plant and equipment made available for use on or after 1 January 2021. Since there was no sale of items produced while making property, plant and equipment available for use on or after 1 January 2021, the amendments did not have any impact on the financial position or performance of the Group.
- (c) Amendments to IAS 37 clarify that for the purpose of assessing whether a contract is onerous under IAS 37, the cost of fulfilling the contract comprises the costs that relate directly to the contract. Costs that relate directly to a contract include both the incremental costs of fulfilling that contract (e.g., direct labour and materials) and an allocation of other costs that relate directly to fulfilling that contract (e.g., an allocation of the depreciation charge for an item of property, plant and equipment used in fulfilling the contract as well as contract management and supervision costs). General and administrative costs do not relate directly to a contract and are excluded unless they are explicitly chargeable to the counterparty under the contract. The Group has applied the amendments prospectively to contracts for which it has not yet fulfilled all its obligations at 1 January 2022 and no onerous contracts were identified. Therefore, the amendments did not have any impact on the financial position or performance of the Group.

Year ended 30 June 2023

2.2 CHANGES IN ACCOUNTING POLICIES AND DISCLOSURES (continued)

The nature and the impact of the new and revised IFRSs that are applicable to the Group are described below (continued):

(d) Annual Improvements to IFRSs 2018-2020 sets out amendments *to IFRS 1*, *IFRS 9*, *Illustrative Examples accompanying IFRS 16*, *and IAS 41*. Details of the amendments that are applicable to the Group are as follows:

IFRS 9 *Financial Instruments*: clarifies the fees that an entity includes when assessing whether the terms of a new or modified financial liability are substantially different from the terms of the original financial liability. These fees include only those paid or received between the borrower and the lender, including fees paid or received by either the borrower or lender on the other's behalf. The Group has applied the amendment prospectively to financial liabilities that are modified or exchanged on or after January 2022. As there was no modification of the Group's financial liabilities during the period, the amendment did not have any impact on the financial position or performance of the Group.

(e) Amendments to IAS 12 Deferred Tax related to Assets and Liabilities arising from a Single Transaction narrow the scope of the initial recognition exception in IAS 12 so that it no longer applies to transactions that give rise to equal taxable and deductible temporary differences, such as leases and decommissioning obligations. Therefore, entities are required to recognise a deferred tax asset (provided that sufficient taxable profit is available) and a deferred tax liability for temporary differences arising from these transactions. The Group has applied the amendments on temporary differences related to leases as at 1 January 2022, with any cumulative effect recognised as an adjustment to the balance of retained profits or other component of equity as appropriate at that date. In addition, the Group has applied the amendments prospectively to transactions other than leases that occurred on or after 1 January 2022, if any.

Prior to the initial application of these amendments, the Group applied the initial recognition exception and did not recognise a deferred tax asset and a deferred tax liability for temporary differences for transactions related to leases. Upon initial application of these amendments, the Group recognised (i) a deferred tax asset for all deductible temporary differences associated with lease liabilities (provided that sufficient taxable profit is available), and (ii) a deferred tax liability for all taxable temporary differences associated with right-of-use assets as at 1 January 2022. The quantitative impact on the financial information is summarised below.

Year ended 30 June 2023

2.2 CHANGES IN ACCOUNTING POLICIES AND DISCLOSURES (continued)

The nature and the impact of the new and revised IFRSs that are applicable to the Group are described below (continued):

Impact on the consolidated statement of financial position:

			Increase	
		As at 30 June	As at 30 June	As at 1 July
		2023 HK\$'000	2022 HK\$'000	2021 HK\$'000
Assets				
Deferred tax assets	(i)	142	115	97
Total non-current assets		142	115	97
Total assets		142	115	97
Net assets		142	115	97
Equity				
Retained profits		142	115	97
Total equity		142	115	97

Note (i): The deferred tax asset and the deferred tax liability arising from lease contracts of the same subsidiary have been offset in the statement of financial position for presentation purposes.

Impact on the consolidated statement of profit or loss:

		Increase Year ended 30 June	
	2023 HK\$'000	2022 HK\$'000	
Income tax credit	27	18	
Profit for the year	27	18	
Attributable to:			
Owners of the Company	27	18	
Total comprehensive income for the year	27	18	
Attributable to:			
Owners of the Company	27	18	

Year ended 30 June 2023

2.3 ISSUED BUT NOT YET EFFECTIVE INTERNATIONAL FINANCIAL REPORTING STANDARDS

The Group has not applied the following new and revised IFRSs, that have been issued but are not yet effective, in these financial statements.

Amendments to IFRS 10 and IAS 28	Sale or Contribution of Assets between an Investor and its Associate or Joint Venture ³
Amendments to IFRS 16	
Amendments to IFK5 16	<i>Lease Liability in a Sale and Leaseback</i> ²
IFRS 17	Insurance Contracts ¹
Amendments to IFRS 17	Insurance Contracts ^{1,5}
Amendment to IFRS 17	Initial Application of IFRS 17 and IFRS 9 – Comparative Information ⁶
Amendments to IAS 1	Classification of Liabilities as Current or Non-current (the "2020 Amendments") ^{2,4}
Amendments to IAS 1	Non-current Liabilities with Covenants (the "2022 Amendments") ²
Amendments to IAS 1 and	Disclosure of Accounting Policies ¹
IFRS Practice Statement 2	
Amendments to IAS 8	Definition of Accounting Estimates ¹

¹ Effective for annual periods beginning on or after 1 January 2023

² Effective for annual periods beginning on or after 1 January 2024

³ No mandatory effective date yet determined but available for adoption

⁴ As a consequence of the 2022 Amendments, the effective date of the 2020 Amendments was deferred to annual periods beginning on or after 1 January 2024. In addition, as a consequence of the 2020 Amendments and 2022 Amendments, Hong Kong Interpretation 5 *Presentation of Financial Statements – Classification by the Borrower of a Term Loan that Contains a Repayment on Demand Clause* was revised to align the corresponding wording with no change in conclusion

⁵ As a consequence of the amendments to IFRS 17 issued in October 2020, IFRS 4 was amended to extend the temporary exemption that permits insurers to apply IAS 39 rather than IFRS 9 for annual periods beginning before 1 January 2023

⁶ An entity that chooses to apply the transition option relating to the classification overlay set out in this amendment shall apply it on initial application of IFRS 17

Further information about those IFRSs that are expected to be applicable to the Group is described below.

Amendments to IFRS 10 and IAS 28 address an inconsistency between the requirements in IFRS 10 and in IAS 28 in dealing with the sale or contribution of assets between an investor and its associate or joint venture. The amendments require a full recognition of a gain or loss resulting from a downstream transaction when the sale or contribution of assets between an investor and its associate or joint venture constitutes a business. For a transaction involving assets that do not constitute a business, a gain or loss resulting from the transaction is recognised in the investor's profit or loss only to the extent of the unrelated investor's interest in that associate or joint venture. The amendments are to be applied prospectively. The previous mandatory effective date of amendments to IFRS 10 and IAS 28 was removed by the IASB in December 2015 and a new mandatory effective date will be determined after the completion of a broader review of accounting for associates and joint ventures. However, the amendments are available for adoption now.

Amendments to IFRS 16 specify the requirements that a seller-lessee uses in measuring the lease liability arising in a sale and leaseback transaction to ensure the seller-lessee does not recognise any amount of the gain or loss that relates to the right of use it retains. The amendments are effective for annual periods beginning on or after 1 January 2024 and shall be applied retrospectively to sale and leaseback transactions entered into after the date of initial application of IFRS 16 (i.e., 1 January 2019). Earlier application is permitted. The amendments are not expected to have any significant impact on the Group's financial statements.

Year ended 30 June 2023

2.3 ISSUED BUT NOT YET EFFECTIVE INTERNATIONAL FINANCIAL REPORTING STANDARDS (continued)

Amendments to IAS 1 *Classification of Liabilities as Current or Non-current* clarify the requirements for classifying liabilities as current or non-current, in particular the determination over whether an entity has a right to defer settlement of the liabilities for at least 12 months after the reporting period. Classification of a liability is unaffected by the likelihood that the entity will exercise its right to defer settlement of the liability. The amendments also clarify the situations that are considered a settlement of a liability. In 2022, the IASB issued the 2022 Amendments to further clarify that, among covenants of a liability arising from a loan arrangement, only those with which an entity must comply on or before the reporting date affect the classification of that liability as current or non-current. In addition, the 2022 Amendments require additional disclosures by an entity that classifies liabilities arising from loan arrangements as non-current when it has a right to defer settlement of those liabilities that are subject to the entity complying with future covenants within 12 months after the reporting period. The amendments are effective for annual periods beginning on or after 1 January 2024 and shall be applied retrospectively. Earlier application is permitted. An entity that applies the 2020 Amendments early is required to apply simultaneously the 2022 Amendments, and vice versa. The Group is currently assessing the impact of the amendments and whether existing loan agreements may require revision. Based on a preliminary assessment, the amendments are not expected to have any significant impact on the Group's financial statements.

Amendments to IAS 1 *Disclosure of Accounting Policies* require entities to disclose their material accounting policy information rather than their significant accounting policies. Accounting policy information is material if, when considered together with other information included in an entity's financial statements, it can reasonably be expected to influence decisions that the primary users of general purpose financial statements make on the basis of those financial statements. Amendments to IFRS Practice Statement 2 provide non-mandatory guidance on how to apply the concept of materiality to accounting policy disclosures. Amendments to IAS 1 are effective for annual periods beginning on or after 1 January 2023 and earlier application is permitted. Since the guidance provided in the amendments to IFRS Practice Statement 2 is non-mandatory, an effective date for these amendments is not necessary. The Group is currently revisiting the accounting policy disclosures to ensure consistency with the amendments.

Amendments to IAS 8 clarify the distinction between changes in accounting estimates and changes in accounting policies. Accounting estimates are defined as monetary amounts in financial statements that are subject to measurement uncertainty. The amendments also clarify how entities use measurement techniques and inputs to develop accounting estimates. The amendments are effective for annual reporting periods beginning on or after 1 January 2023 and apply to changes in accounting policies and changes in accounting estimates that occur on or after the start of that period. Earlier application is permitted. The amendments are not expected to have any significant impact on the Group's financial statements.

Year ended 30 June 2023

2.4 SUMMARY OF SIGNIFICANT ACCOUNTING POLICIES

Business combinations and goodwill

Business combinations are accounted for using the acquisition method. The consideration transferred is measured at the acquisition date fair value which is the sum of the acquisition date fair values of assets transferred by the Group, liabilities assumed by the Group to the former owners of the acquiree and the equity interests issued by the Group in exchange for control of the acquiree. For each business combination, the Group elects whether to measure the non-controlling interests in the acquiree that are present ownership interests and entitle their holders to a proportionate share of net assets in the event of liquidation at fair value or at the proportionate share of the acquiree's identifiable net assets. All other components of non-controlling interests are measured at fair value. Acquisition-related costs are expensed as incurred.

The Group determines that it has acquired a business when the acquired set of activities and assets includes an input and a substantive process that together significantly contribute to the ability to create outputs.

When the Group acquires a business, it assesses the financial assets and liabilities assumed for appropriate classification and designation in accordance with the contractual terms, economic circumstances and pertinent conditions as at the acquisition date. This includes the separation of embedded derivatives in host contracts of the acquiree.

If the business combination is achieved in stages, the previously held equity interest is remeasured at its acquisition date fair value and any resulting gain or loss is recognised in profit or loss.

Any contingent consideration to be transferred by the acquirer is recognised at fair value at the acquisition date. Contingent consideration classified as an asset or liability is measured at fair value with changes in fair value recognised in profit or loss. Contingent consideration that is classified as equity is not remeasured and subsequent settlement is accounted for within equity.

Goodwill is initially measured at cost, being the excess of the aggregate of the consideration transferred, the amount recognised for non-controlling interests and any fair value of the Group's previously held equity interests in the acquiree over the identifiable assets acquired and liabilities assumed. If the sum of this consideration and other items is lower than the fair value of the net assets acquired, the difference is, after reassessment, recognised in profit or loss as a gain on bargain purchase.

After initial recognition, goodwill is measured at cost less any accumulated impairment losses. Goodwill is tested for impairment annually or more frequently if events or changes in circumstances indicate that the carrying value may be impaired. The Group performs its annual impairment test of goodwill as at 30 June. For the purpose of impairment testing, goodwill acquired in a business combination is, from the acquisition date, allocated to each of the Group's cash-generating units, or groups of cash-generating units, that are expected to benefit from the synergies of the combination, irrespective of whether other assets or liabilities of the Group are assigned to those units or groups of units.

Impairment is determined by assessing the recoverable amount of the cash-generating unit (group of cash-generating units) to which the goodwill relates. Where the recoverable amount of the cash-generating unit (group of cash-generating units) is less than the carrying amount, an impairment loss is recognised. An impairment loss recognised for goodwill is not reversed in a subsequent period.

Where goodwill has been allocated to a cash-generating unit (or group of cash-generating units) and part of the operation within that unit is disposed of, the goodwill associated with the operation disposed of is included in the carrying amount of the operation when determining the gain or loss on the disposal. Goodwill disposed of in these circumstances is measured based on the relative value of the operation disposed of and the portion of the cash-generating unit retained.

Year ended 30 June 2023

2.4 SUMMARY OF SIGNIFICANT ACCOUNTING POLICIES (continued)

Fair value measurement

The Group measures its financial instruments and equity investments at fair value at the end of each reporting period. Fair value is the price that would be received to sell an asset or paid to transfer a liability in an orderly transaction between market participants at the measurement date. The fair value measurement is based on the presumption that the transaction to sell the asset or transfer the liability takes place either in the principal market for the asset or liability, or in the absence of a principal market, in the most advantageous market for the asset or a liability is measured using the assumptions that market participants would use when pricing the asset or liability, assuming that market participants act in their economic best interest.

A fair value measurement of a non-financial asset takes into account a market participant's ability to generate economic benefits by using the asset in its highest and best use or by selling it to another market participant that would use the asset in its highest and best use.

The Group uses valuation techniques that are appropriate in the circumstances and for which sufficient data are available to measure fair value, maximising the use of relevant observable inputs and minimising the use of unobservable inputs.

All assets and liabilities for which fair value is measured or disclosed in the financial statements are categorised within the fair value hierarchy, described as follows, based on the lowest level input that is significant to the fair value measurement as a whole:

- Level 1 based on quoted prices (unadjusted) in active markets for identical assets or liabilities
- Level 2 based on valuation techniques for which the lowest level input that is significant to the fair value measurement is observable, either directly or indirectly
- Level 3 based on valuation techniques for which the lowest level input that is significant to the fair value measurement is unobservable

For assets and liabilities that are recognised in the consolidated financial statements on a recurring basis, the Group determines whether transfers have occurred between levels in the hierarchy by reassessing categorisation (based on the lowest level input that is significant to the fair value measurement as a whole) at the end of each reporting period.

Year ended 30 June 2023

2.4 SUMMARY OF SIGNIFICANT ACCOUNTING POLICIES (continued)

Impairment of non-financial assets

Where an indication of impairment exists, or when annual impairment testing for an asset is required (other than inventories, contract assets, deferred tax assets, financial assets, investment properties and non-current assets/a disposal group classified as held for sale), the asset's recoverable amount is estimated. An asset's recoverable amount is the higher of the asset's or cash-generating unit's value in use and its fair value less costs of disposal, and is determined for an individual asset, unless the asset does not generate cash inflows that are largely independent of those from other assets or groups of assets, in which case the recoverable amount is determined for the cash-generating unit to which the asset belongs. In testing a cash-generating unit for impairment, a portion of the carrying amount of a corporate asset (e.g., a headquarters building) is allocated to an individual cash-generating unit if it can be allocated on a reasonable and consistent basis or, otherwise, to the smallest group of cash-generating units.

An impairment loss is recognised only if the carrying amount of an asset exceeds its recoverable amount. In assessing value in use, the estimated future cash flows are discounted to their present value using a pre-tax discount rate that reflects current market assessments of the time value of money and the risks specific to the asset. An impairment loss is charged to the statement of profit or loss in the period in which it arises in those expense categories consistent with the function of the impaired asset.

An assessment is made at the end of each reporting period as to whether there is any indication that previously recognised impairment losses may no longer exist or may have decreased. If such an indication exists, the recoverable amount is estimated. A previously recognised impairment loss of an asset other than goodwill is reversed only if there has been a change in the estimates used to determine the recoverable amount of that asset, but not to an amount higher than the carrying amount that would have been determined (net of depreciation/amortisation) had no impairment loss been recognised for the asset in prior years. A reversal of such an impairment loss is credited to the statement of profit or loss in the period in which it arises, unless the asset is carried at a revalued amount, in which case the reversal of the impairment loss is accounted for in accordance with the relevant accounting policy for that revalued asset.

Year ended 30 June 2023

2.4 SUMMARY OF SIGNIFICANT ACCOUNTING POLICIES (continued)

Related parties

A party is considered to be related to the Group if:

- (a) the party is a person or a close member of that person's family and that person
 - (i) has control or joint control over the Group;
 - (ii) has significant influence over the Group; or
 - (iii) is a member of the key management personnel of the Group or of a parent of the Group;

or

- (b) the party is an entity where any of the following conditions applies:
 - (i) the entity and the Group are the members of the same group;
 - (ii) one entity is an associate or joint venture of the other entity (or of a parent, subsidiary or fellow subsidiary of the other entity);
 - (iii) the entity and the Group are joint ventures of the same third party;
 - (iv) one entity is a joint venture of a third entity and the other entity is an associate of the third entity;
 - (v) the entity is a post-employment benefit plan for the benefit of employees of either the Group or an entity related to the Group;
 - (vi) the entity is controlled or jointly controlled by a person identified in (a);
 - (vii) a person identified in (a)(i) has significant influence over the entity or is a member of the key management personnel of the entity (or of a parent of the entity); and
 - (viii) the entity, or any member of a group of which it is a part, provides key management personnel services to the Group or to the parent of the Group.

Year ended 30 June 2023

2.4 SUMMARY OF SIGNIFICANT ACCOUNTING POLICIES (continued)

Property, plant and equipment and depreciation

Property, plant and equipment, other than construction in progress, are stated at cost less accumulated depreciation and any impairment losses. The cost of an item of property, plant and equipment comprises its purchase price and any directly attributable costs of bringing the asset to its working condition and location for its intended use.

Expenditures incurred after items of property, plant and equipment have been put into operation, such as repairs and maintenance, is normally charged to the statement of profit or loss in the period in which it is incurred. In situations where the recognition criteria are satisfied, the expenditure for a major inspection is capitalised in the carrying amount of the asset or as a replacement. Where significant parts of property, plant and equipment are required to be replaced at intervals, the Group recognises such parts as individual assets with specific useful lives and depreciates them accordingly.

Depreciation is calculated on the straight-line basis to write off the cost of each item of property, plant and equipment to its residual value over its estimated useful life. The principal annual rates used for this purpose are as follows:

Buildings	2% to 5%
Leasehold improvements	Over the shorter of the lease terms and estimated useful lives
Plant and machinery	10% to $33\frac{1}{3}\%$
Office equipment	10% to 25%
Motor vehicles	10% to 20%

Where parts of an item of property, plant and equipment have different useful lives, the cost of that item is allocated on a reasonable basis among the parts and each part is depreciated separately. Residual values, useful lives and the depreciation method are reviewed, and adjusted if appropriate, at least at each financial year end.

An item of property, plant and equipment including any significant part initially recognised is derecognised upon disposal or when no future economic benefits are expected from its use or disposal. Any gain or loss on disposal or retirement recognised in the consolidated statement of profit or loss in the year the asset is derecognised is the difference between the net sales proceeds and the carrying amount of the relevant asset.

Construction in progress represents buildings, plant, machinery and equipment under construction or installation, which is stated at cost less any impairment losses, and is not depreciated. Cost comprises the direct costs and capitalised borrowing costs on related borrowed funds. Construction in progress is reclassified to the appropriate category of property, plant and equipment when completed and ready for use.

Year ended 30 June 2023

2.4 SUMMARY OF SIGNIFICANT ACCOUNTING POLICIES (continued)

Investment properties

Investment properties are interests in land and buildings (including the leasehold property held as a right-of-use asset which would otherwise meet the definition of an investment property) held to earn rental income and/or for capital appreciation, rather than for use in the production or supply of goods or services or for administrative purposes; or for sale in the ordinary course of business. Such properties are measured initially at cost, including transaction costs. Subsequent to initial recognition, investment properties are stated at fair value, which reflects market conditions at the end of the reporting period.

Gains or losses arising from changes in the fair values of investment properties are included in the statement of profit or loss in the year in which they arise.

Any gains or losses on the retirement or disposal of an investment property are recognised in the statement of profit or loss in the year of the retirement or disposal.

If a property occupied by the Group as an owner-occupied property becomes an investment property, the Group accounts for such property in accordance with the policy stated under "Property, plant and equipment and depreciation" up to the date of change in use, and any difference at that date between the carrying amount and the fair value of the property is accounted for as a revaluation in accordance with the policy stated under "Property, plant and equipment and equipment and depreciation" above.

Intangible assets (other than goodwill)

Intangible assets acquired separately are measured on initial recognition at cost. The cost of intangible assets acquired in a business combination is the fair value at the date of acquisition. The useful lives of intangible assets are assessed to be finite. Intangible assets with finite lives are subsequently amortised over the useful economic life and assessed for impairment whenever there is an indication that the intangible asset may be impaired. The amortisation period and the amortisation method for an intangible asset with a finite useful life are reviewed at least at each financial year end.

Intangible assets with indefinite useful lives are tested for impairment annually either individually or at the cashgenerating unit level. Such intangible assets are not amortised. The useful life of an intangible asset with an indefinite life is reviewed annually to determine whether the indefinite life assessment continues to be supportable. If not, the change in the useful life assessment from indefinite to finite is accounted for on a prospective basis.

Year ended 30 June 2023

2.4 SUMMARY OF SIGNIFICANT ACCOUNTING POLICIES (continued)

Intangible assets (other than goodwill) (continued)

Patents and licences

Purchased patents and licences are stated at cost less any impairment losses and are amortised on the straight-line basis over their estimated useful lives of 10 to 15 years.

Research and development costs

All research costs are charged to the consolidated statement of profit or loss as incurred.

Expenditure incurred on projects to develop new products is capitalised and deferred only when the Group can demonstrate the technical feasibility of completing the intangible asset so that it will be available for use or sale, its intention to complete and its ability to use or sell the asset, how the asset will generate future economic benefits, the availability of resources to complete the project and the ability to measure reliably the expenditure during the development. Product development expenditure which does not meet these criteria is expensed when incurred.

Deferred development costs are stated at cost less any impairment losses and are amortised using the straight-line basis over the commercial lives of the underlying products not exceeding five to seven years, commencing from the date when the products are put into commercial production.

Leases

The Group assesses at contract inception whether a contract is, or contains, a lease. A contract is, or contains, a lease if the contract conveys the right to control the use of an identified asset for a period of time in exchange for consideration.

Group as a lessee

The Group applies a single recognition and measurement approach for all leases, except for short-term leases and leases of low-value assets. The Group recognises lease liabilities to make lease payments and right-of-use assets representing the right to use the underlying assets.

At inception or on reassessment of a contract that contains a lease component and non-lease component(s), the Group adopts the practical expedient not to separate non-lease component(s) and to account for the lease component and the associated non-lease component(s) (e.g., property management services for leases of properties) as a single lease component.

Year ended 30 June 2023

2.4 SUMMARY OF SIGNIFICANT ACCOUNTING POLICIES (continued)

Lease (continued)

Group as a lessee (continued)

(a) Right-of-use assets

Right-of-use assets are recognised at the commencement date of the lease (that is the date the underlying asset is available for use). Right-of-use assets are measured at cost, less any accumulated depreciation and any impairment losses, and adjusted for any remeasurement of lease liabilities. The cost of right-of-use assets includes the amount of lease liabilities recognised, initial direct costs incurred, and lease payments made at or before the commencement date less any lease incentives received. Where applicable, the cost of a right-of-use asset also includes an estimate of costs to dismantle and remove the underlying asset or to restore the underlying asset or the site on which it is located. Right-of-use assets are depreciated on a straight-line basis over the shorter of the lease terms and the estimated useful lives of the assets as follows:

Prepaid land lease payments	50 years
Plants	2 to 5 years
Retailing stores	2 to 10 years

If ownership of the leased asset transfers to the Group by the end of the lease term or the cost reflects the exercise of a purchase option, depreciation is calculated using the estimated useful life of the asset.

When the right-of-use assets relate to interests in leasehold land held as inventories, they are subsequently measured at the lower of cost and net realisable value in accordance with the Group's policy for "inventories". When a right-of-use asset meets the definition of investment property, it is included in investment properties. The corresponding right-of-use asset is initially measured at cost, and subsequently measured at fair value, in accordance with the Group's policy for "investment properties".

(b) Lease liabilities

Lease liabilities are recognised at the commencement date of the lease at the present value of lease payments to be made over the lease term. The lease payments include fixed payments (including in-substance fixed payments) less any lease incentives receivable, variable lease payments that depend on an index or a rate, and amounts expected to be paid under residual value guarantees. The lease payments also include the exercise price of a purchase option reasonably certain to be exercised by the Group and payments of penalties for termination of a lease, if the lease term reflects the Group exercising the option to terminate the lease. The variable lease payments that do not depend on an index or a rate are recognised as an expense in the period in which the event or condition that triggers the payment occurs.

In calculating the present value of lease payments, the Group uses its incremental borrowing rate at the lease commencement date because the interest rate implicit in the lease is not readily determinable. After the commencement date, the amount of lease liabilities is increased to reflect the accretion of interest and reduced for the lease payments made. In addition, the carrying amount of lease liabilities is remeasured if there is a modification, a change in the lease term, a change in lease payments (e.g., a change to future lease payments resulting from a change in an index or rate) or a change in assessment of an option to purchase the underlying asset.

The Group's lease liabilities are included in interest-bearing bank and other borrowings.

Year ended 30 June 2023

2.4 SUMMARY OF SIGNIFICANT ACCOUNTING POLICIES (continued)

Lease (continued)

Group as a lessee (continued)

(c) Short-term leases and leases of low-value assets

The Group applies the short-term lease recognition exemption to its short-term leases of machinery and equipment (that is those leases that have a lease term of 12 months or less from the commencement date and do not contain a purchase option). It also applies the recognition exemption for leases of low-value assets to leases of office equipment and laptop computers that are considered to be of low value. When the Group enters into a lease in respect of a low-value asset, the Group decides whether to capitalise the lease on a lease-by-lease basis.

Lease payments on short-term leases and leases of low-value assets are recognised as an expense on a straightline basis over the lease term.

Group as a lessor

When the Group acts as a lessor, it classifies at lease inception (or when there is a lease modification) each of its leases as either an operating lease or a finance lease.

Leases in which the Group does not transfer substantially all the risks and rewards incidental to ownership of an asset are classified as operating leases. When a contract contains lease and non-lease components, the Group allocates the consideration in the contract to each component on a relative stand-alone selling price basis. Rental income is accounted for on a straight-line basis over the lease terms and is included in revenue in the statement of profit or loss due to its operating nature. Initial direct costs incurred in negotiating and arranging an operating lease are added to the carrying amount of the leased asset and recognised over the lease term on the same basis as rental income. Contingent rents are recognised as revenue in the period in which they are earned.

Leases that transfer substantially all the risks and rewards incidental to ownership of an underlying asset to the lessee are accounted for as finance leases.

Year ended 30 June 2023

2.4 SUMMARY OF SIGNIFICANT ACCOUNTING POLICIES (continued)

Investments and other financial assets

Initial recognition and measurement

Financial assets are classified, at initial recognition, as subsequently measured at amortised cost, fair value through other comprehensive income, and fair value through profit or loss.

The classification of financial assets at initial recognition depends on the financial asset's contractual cash flow characteristics and the Group's business model for managing them. With the exception of trade receivables that do not contain a significant financing component or for which the Group has applied the practical expedient of not adjusting the effect of a significant financing component, the Group initially measures a financial asset at its fair value plus in the case of a financial asset not at fair value through profit or loss, transaction costs. Trade receivables that do not contain a significant financing component or for which the Group has applied the practical expedient are measured at the transaction price determined under IFRS 15 in accordance with the policies set out for "Revenue recognition" below.

In order for a financial asset to be classified and measured at amortised cost or fair value through other comprehensive income, it needs to give rise to cash flows that are solely payments of principal and interest ("SPPI") on the principal amount outstanding. Financial assets with cash flows that are not SPPI are classified and measured at fair value through profit or loss, irrespective of the business model.

The Group's business model for managing financial assets refers to how it manages its financial assets in order to generate cash flows. The business model determines whether cash flows will result from collecting contractual cash flows, selling the financial assets, or both. Financial assets classified and measured at amortised cost are held within a business model with the objective to hold financial assets in order to collect contractual cash flows, while financial assets classified and measured at fair value through other comprehensive income are held within a business model with the objective of both holding to collect contractual cash flows and selling. Financial assets which are not held within the aforementioned business models are classified and measured at fair value through profit or loss.

All regular way purchases and sales of financial assets are recognised on the trade date, that is, the date that the Group commits to purchase or sell the asset. Regular way purchases or sales are purchases or sales of financial assets that require delivery of assets within the period generally established by regulation or convention in the marketplace.

Subsequent measurement

The subsequent measurement of financial assets depends on their classification as follows:

Financial assets at amortised cost (debt instruments)

Financial assets at amortised cost are subsequently measured using the effective interest method and are subject to impairment. Gains and losses are recognised in the statement of profit or loss when the asset is derecognised, modified or impaired.

Year ended 30 June 2023

2.4 SUMMARY OF SIGNIFICANT ACCOUNTING POLICIES (continued)

Derecognition of financial assets

A financial asset (or, where applicable, a part of a financial asset or part of a group of similar financial assets) is primarily derecognised (i.e., removed from the Group's consolidated statement of financial position) when:

- the rights to receive cash flows from the asset have expired; or
- the Group has transferred its rights to receive cash flows from the asset or has assumed an obligation to pay the received cash flows in full without material delay to a third party under a "pass-through" arrangement; and either (a) the Group has transferred substantially all the risks and rewards of the asset, or (b) the Group has neither transferred nor retained substantially all the risks and rewards of the asset, but has transferred control of the asset.

When the Group has transferred its rights to receive cash flows from an asset or has entered into a pass-through arrangement, it evaluates if, and to what extent, it has retained the risk and rewards of ownership of the asset. When it has neither transferred nor retained substantially all the risks and rewards of the asset nor transferred control of the asset, the Group continues to recognise the transferred asset to the extent of the Group's continuing involvement. In that case, the Group also recognises an associated liability. The transferred asset and the associated liability are measured on a basis that reflects the rights and obligations that the Group has retained.

Continuing involvement that takes the form of a guarantee over the transferred asset is measured at the lower of the original carrying amount of the asset and the maximum amount of consideration that the Group could be required to repay.

Year ended 30 June 2023

2.4 SUMMARY OF SIGNIFICANT ACCOUNTING POLICIES (continued)

Impairment of financial assets

The Group recognises an allowance for expected credit losses ("ECLs") for all debt instruments not held at fair value through profit or loss. ECLs are based on the difference between the contractual cash flows due in accordance with the contract and all the cash flows that the Group expects to receive, discounted at an approximation of the original effective interest rate. The expected cash flows will include cash flows from the sale of collateral held or other credit enhancements that are integral to the contractual terms.

General approach

ECLs are recognised in two stages. For credit exposures for which there has not been a significant increase in credit risk since initial recognition, ECLs are provided for credit losses that result from default events that are possible within the next 12 months (a 12-month ECL). For those credit exposures for which there has been a significant increase in credit risk since initial recognition, a loss allowance is required for credit losses expected over the remaining life of the exposure, irrespective of the timing of the default (a lifetime ECL).

At each reporting date, the Group assesses whether the credit risk on a financial instrument has increased significantly since initial recognition. When making the assessment, the Group compares the risk of a default occurring on the financial instrument as at the reporting date with the risk of a default occurring on the financial instrument as at the date of initial recognition and considers reasonable and supportable information that is available without undue cost or effort, including historical and forward-looking information. The Group considers that there has been a significant increase in credit risk when contractual payments are more than 30 days past due.

The Group considers a financial asset in default when contractual payments are 180 days past due. However, in certain cases, the Group may also consider a financial asset to be in default when internal or external information indicates that the Group is unlikely to receive the outstanding contractual amounts in full before taking into account any credit enhancements held by the Group.

A financial asset is written off when there is no reasonable expectation of recovering the contractual cash flows.

Debt investments at fair value through other comprehensive income and financial assets at amortised cost are subject to impairment under the general approach and they are classified within the following stages for measurement of ECLs except for trade receivables which apply the simplified approach as detailed below.

Year ended 30 June 2023

2.4 SUMMARY OF SIGNIFICANT ACCOUNTING POLICIES (continued)

Impairment of financial assets (continued)

General approach (continued)

- Stage 1 Financial instruments for which credit risk has not increased significantly since initial recognition and for which the loss allowance is measured at an amount equal to 12-month ECLs
- Stage 2 Financial instruments for which credit risk has increased significantly since initial recognition but that are not credit-impaired financial assets and for which the loss allowance is measured at an amount equal to lifetime ECLs
- Stage 3 Financial assets that are credit-impaired at the reporting date (but that are not purchased or originated credit-impaired) and for which the loss allowance is measured at an amount equal to lifetime ECLs

Simplified approach

For trade receivables that do not contain a significant financing component or when the Group applies the practical expedient of not adjusting the effect of a significant financing component, the Group applies the simplified approach in calculating ECLs. Under the simplified approach, the Group does not track changes in credit risk, but instead recognises a loss allowance based on lifetime ECLs at each reporting date. The Group has established a provision matrix that is based on its historical credit loss experience, adjusted for forward-looking factors specific to the debtors and the economic environment.

Financial liabilities

Initial recognition and measurement

Financial liabilities are classified, at initial recognition, as loans and borrowings, or payables.

All financial liabilities are recognised initially at fair value and, in the case of loans and borrowings, and payables, net of directly attributable transaction costs.

The Group's financial liabilities include trade and other payables, and interest-bearing bank borrowings.

Subsequent measurement

The subsequent measurement of financial liabilities depends on their classification as follows:

Financial liabilities at amortised cost (loans and borrowings)

After initial recognition, interest-bearing loans and borrowings are subsequently measured at amortised cost, using the effective interest rate method unless the effect of discounting would be immaterial, in which case they are stated at cost. Gains and losses are recognised in the statement of profit or loss when the liabilities are derecognised as well as through the effective interest rate amortisation process.

Amortised cost is calculated by taking into account any discount or premium on acquisition and fees or costs that are an integral part of the effective interest rate. The effective interest rate amortisation is included in finance costs in the statement of profit or loss.

Year ended 30 June 2023

2.4 SUMMARY OF SIGNIFICANT ACCOUNTING POLICIES (continued)

Derecognition of financial liabilities

A financial liability is derecognised when the obligation under the liability is discharged or cancelled, or expires.

When an existing financial liability is replaced by another from the same lender on substantially different terms, or the terms of an existing liability are substantially modified, such an exchange or modification is treated as a derecognition of the original liability and a recognition of a new liability, and the difference between the respective carrying amounts is recognised in the statement of profit or loss.

Offsetting of financial instruments

Financial assets and financial liabilities are offset and the net amount is reported in the statement of financial position if there is a currently enforceable legal right to offset the recognised amounts and there is an intention to settle on a net basis, or to realise the assets and settle the liabilities simultaneously.

Treasury shares

Own equity instruments which are reacquired and held by the Company or the Group (treasury shares) are recognised directly in equity at cost. No gain or loss is recognised in the statement of profit or loss on the purchase, sale, issue or cancellation of the Group's own equity instruments.

Inventories

Inventories are stated at the lower of cost and net realizable value. Cost is determined on the specific identification basis and, in the case of work in progress and finished goods, comprises direct materials, direct labor and an appropriate proportion of overheads. Net realisable value is based on estimated selling prices less any estimated costs to be incurred to completion and disposal.

Cash and cash equivalents

For the purpose of the consolidated statement of cash flows, cash and cash equivalents comprise cash on hand and demand deposits, and short term highly liquid investments that are readily convertible into known amounts of cash, are subject to an insignificant risk of changes in value, and have a short maturity of generally within three months when acquired.

For the purpose of presenting the consolidated statement of financial position, cash and cash equivalents comprise cash on hand and at banks, including term deposits, which are not restricted to use.

Year ended 30 June 2023

2.4 SUMMARY OF SIGNIFICANT ACCOUNTING POLICIES (continued)

Provisions

A provision is recognised when a present obligation (legal or constructive) has arisen as a result of a past event and it is probable that a future outflow of resources will be required to settle the obligation, provided that a reliable estimate can be made of the amount of the obligation.

When the effect of discounting is material, the amount recognised for a provision is the present value at the end of the reporting period of the future expenditures expected to be required to settle the obligation. The increase in the discounted present value amount arising from the passage of time is included in finance costs in the statement of profit or loss.

The Group provides for warranties in relation to the sale of certain products and the provision of construction services for general repairs of defects occurring during the warranty period. Provisions for these assurance-type warranties granted by the Group are recognised based on sales volume and past experience of the level of repairs and returns, discounted to their present values as appropriate.

Income tax

Income tax comprises current and deferred tax. Income tax relating to items recognised outside profit or loss is recognised outside profit or loss, either in other comprehensive income or directly in equity.

Current tax assets and liabilities are measured at the amount expected to be recovered from or paid to the taxation authorities, based on tax rates (and tax laws) that have been enacted or substantively enacted by the end of the reporting period, taking into consideration interpretations and practices prevailing in the countries in which the Group operates.

Deferred tax is provided, using the liability method, on all temporary differences at the end of the reporting period between the tax bases of assets and liabilities and their carrying amounts for financial reporting purposes.

Deferred tax liabilities are recognised for all taxable temporary differences, except:

- where the deferred tax liability arises from the initial recognition of an asset or liability in a transaction that is not a business combination and, at the time of the transaction, affects neither the accounting profit nor taxable profit or loss; and
- in respect of taxable temporary differences associated with investments in subsidiaries when the timing of the reversal of the temporary differences can be controlled and it is probable that the temporary differences will not reverse in the foreseeable future.

Year ended 30 June 2023

2.4 SUMMARY OF SIGNIFICANT ACCOUNTING POLICIES (continued)

Income tax (continued)

Deferred tax assets are recognised for all deductible temporary differences, and the carryforward of unused tax credits and any unused tax losses. Deferred tax assets are recognised to the extent that it is probable that taxable profit will be available against which the deductible temporary differences, and the carryforward of unused tax credits and unused tax losses can be utilised, except:

- when the deferred tax asset relating to the deductible temporary differences arises from the initial recognition of an asset or liability in a transaction that is not a business combination and, at the time of the transaction, affects neither the accounting profit nor taxable profit or loss; and
- in respect of deductible temporary differences associated with investments in subsidiaries, deferred tax assets are only recognised to the extent that it is probable that the temporary differences will reverse in the foreseeable future and taxable profit will be available against which the temporary differences can be utilised.

The carrying amount of deferred tax assets is reviewed at the end of each reporting period and reduced to the extent that it is no longer probable that sufficient taxable profit will be available to allow all or part of the deferred tax asset to be utilised. Unrecognised deferred tax assets are reassessed at the end of each reporting period and are recognised to the extent that it has become probable that sufficient taxable profit will be available to allow all or part of the deferred tax asset to be recovered.

Deferred tax assets and liabilities are measured at the tax rates that are expected to apply to the period when the asset is realised or the liability is settled, based on tax rates (and tax laws) that have been enacted or substantively enacted by the end of the reporting period.

Deferred tax assets and deferred tax liabilities are offset if and only if the Group has a legally enforceable right to set off current tax assets and current tax liabilities and the deferred tax assets and deferred tax liabilities relate to income taxes levied by the same taxation authority on either the same taxable entity or different taxable entities which intend either to settle current tax liabilities and assets on a net basis, or to realise the assets and settle the liabilities simultaneously, in each future period in which significant amounts of deferred tax liabilities or assets are expected to be settled or recovered.

Year ended 30 June 2023

2.4 SUMMARY OF SIGNIFICANT ACCOUNTING POLICIES (continued)

Government grants

Government grants are recognised at their fair value where there is reasonable assurance that the grant will be received and all attaching conditions will be complied with. When the grant relates to an expense item, it is recognised as income on a systematic basis over the periods that the costs, for which it is intended to compensate, are expensed.

Where the grant relates to an asset, the fair value is credited to a deferred income account and is released to the statement of profit or loss over the expected useful life of the relevant asset by equal annual instalments or deducted from the carrying amount of the asset and released to the statement of profit or loss by way of a reduced depreciation charge.

Revenue recognition

Revenue from contracts with customers

Revenue from contracts with customers is recognised when control of goods or services is transferred to the customers at an amount that reflects the consideration to which the Group expects to be entitled in exchange for those goods or services.

When the consideration in a contract includes a variable amount, the amount of consideration is estimated to which the Group will be entitled in exchange for transferring the goods or services to the customer. The variable consideration is estimated at contract inception and constrained until it is highly probable that a significant revenue reversal in the amount of cumulative revenue recognised will not occur when the associated uncertainty with the variable consideration is subsequently resolved.

When the contract contains a financing component which provides the customer with a significant benefit of financing the transfer of goods or services to the customer for more than one year, revenue is measured at the present value of the amount receivable, discounted using the discount rate that would be reflected in a separate financing transaction between the Group and the customer at contract inception. When the contract contains a financing component which provides the Group with a significant financial benefit for more than one year, revenue recognised under the contract includes the interest expense accreted on the contract liability under the effective interest method. For a contract where the period between the payment by the customer and the transfer of the promised goods or services is one year or less, the transaction price is not adjusted for the effects of a significant financing component, using the practical expedient in IFRS 15.

(a) Sale of leather products

Revenue from the sale of leather products is recognised at the point in time when control of the asset is transferred to the customer. For the manufacturing segment, the revenue is recognised at the point in time, generally upon shipment of goods or handover of goods. For the retail segment, the revenue is also recognised at point in time. On one hand, the offline revenue is generally recognised upon shipment of goods or handover of goods. On the other hand, the online revenue is recognised upon the acceptance of goods.

Year ended 30 June 2023

2.4 SUMMARY OF SIGNIFICANT ACCOUNTING POLICIES (continued)

Revenue recognition (continued)

Revenue from other sources

Rental income is recognised on a time proportion basis over the lease terms. Variable lease payments that do not depend on an index or a rate are recognised as income in the accounting period in which they are incurred.

Other income

Interest income is recognised on an accrual basis using the effective interest method by applying the rate that exactly discounts the estimated future cash receipts over the expected life of the financial instrument or a shorter period, when appropriate, to the net carrying amount of the financial asset.

Contract liabilities

A contract liability is recognised when a payment is received or a payment is due (whichever is earlier) from a customer before the Group transfers the related goods or services. Contract liabilities are recognised as revenue when the Group performs under the contract (i.e., transfers control of the related goods or services to the customer).

Share-based payments

The Company operates a share option scheme for the purpose of providing incentives and rewards to eligible participants who contribute to the success of the Group's operations. Employees (including directors) of the Group receive remuneration in the form of share-based payments, whereby employees render services as consideration for equity instruments ("equity-settled transactions").

The cost of equity-settled transactions with employees for grants after 7 November 2002 is measured by reference to the fair value at the date at which they are granted. The fair value is determined by an external valuer using a binomial model, further details of which are given in note 29 and note 30 to the consolidated financial statements.

The cost of equity-settled transactions is recognised in employee benefit expense, together with a corresponding increase in equity, over the period in which the performance and/or service conditions are fulfilled. The cumulative expense recognised for equity-settled transactions at the end of each reporting period until the vesting date reflects the extent to which the vesting period has expired and the Group's best estimate of the number of equity instruments that will ultimately vest. The charge or credit to the statement of profit or loss for a period represents the movement in the cumulative expense recognised as at the beginning and end of that period.

Service and non-market performance conditions are not taken into account when determining the grant date fair value of awards, but the likelihood of the conditions being met is assessed as part of the Group's best estimate of the number of equity instruments that will ultimately vest. Market performance conditions are reflected within the grant date fair value. Any other conditions attached to an award, but without an associated service requirement, are considered to be non-vesting conditions. Non-vesting conditions are reflected in the fair value of an award and lead to an immediate expensing of an award unless there are also service and/or performance conditions.

Year ended 30 June 2023

2.4 SUMMARY OF SIGNIFICANT ACCOUNTING POLICIES (continued)

Share-based payments (continued)

For awards that do not ultimately vest because non-market performance and/or service conditions have not been met, no expense is recognised. Where awards include a market or non-vesting condition, the transactions are treated as vesting irrespective of whether the market or non-vesting condition is satisfied, provided that all other performance and/or service conditions are satisfied.

Where the terms of an equity-settled award are modified, as a minimum an expense is recognised as if the terms had not been modified, if the original terms of the award are met. In addition, an expense is recognised for any modification that increases the total fair value of the share-based payments, or is otherwise beneficial to the employee as measured at the date of modification.

Where an equity-settled award is cancelled, it is treated as if it had vested on the date of cancellation, and any expense not yet recognised for the award is recognised immediately. This includes any award where non-vesting conditions within the control of either the Group or the employee are not met. However, if a new award is substituted for the cancelled award, and is designated as a replacement award on the date that it is granted, the cancelled and new awards are treated as if they were a modification of the original award, as described in the previous paragraph.

The dilutive effect of outstanding options is reflected as additional share dilution in the computation of earnings per share.

Pension schemes

The Group operates a defined contribution Mandatory Provident Fund retirement benefit scheme (the "MPF Scheme") under the Mandatory Provident Fund Schemes Ordinance for all of its employees. Contributions are made based on a percentage of the employees' basic salaries and are charged to the statement of profit or loss as they become payable in accordance with the rules of the MPF Scheme. The assets of the MPF Scheme are held separately from those of the Group in an independently administered fund. The Group's employer contributions vest fully with the employees when contributed into the MPF Scheme.

The employees of the Group's subsidiaries which operate in Mainland China are required to participate in a central pension scheme operated by the local municipal government. These subsidiaries are required to contribute 14% to 15% of their payroll costs to the central pension scheme. The contributions are charged to the consolidated statement of profit or loss as they become payable in accordance with the rules of the central pension scheme.

Year ended 30 June 2023

2.4 SUMMARY OF SIGNIFICANT ACCOUNTING POLICIES (continued)

Pension schemes (continued)

Employees employed by the Group's operations in the Macau Special Administrative Region ("Macau") are members of a government-managed retirement benefit scheme operated by the Macau government. The Macau operations are required to pay a monthly fixed contribution to the retirement benefit scheme to fund the benefits. The only obligation of the Group with respect to the retirement benefit scheme operated by the Macau government is to make the required contributions under the scheme.

Borrowing costs

All borrowing costs are expensed in the period in which they are incurred. Borrowing costs consist of interest and other costs that an entity incurs in connection with the borrowing of funds.

Dividends

Final dividends are recognised as a liability when they are approved by the shareholders in a general meeting. Proposed final dividends are disclosed in note 13 to the consolidated financial statements.

Interim dividends are simultaneously proposed and declared, because the Company's memorandum and articles of association grant the Directors the authority to declare interim dividends. Consequently, interim dividends are recognised immediately as a liability when they are proposed and declared.

Foreign currencies

These financial statements are presented in Hong Kong dollars, which is the Company's functional currency. Each entity in the Group determines its own functional currency and items included in the financial statements of each entity are measured using that functional currency. Foreign currency transactions recorded by the entities in the Group are initially recorded using their respective functional currency rates prevailing at the dates of the transactions. Monetary assets and liabilities denominated in foreign currencies are translated at the functional currency rates of exchange ruling at the end of the reporting period. Differences arising on settlement or translation of monetary items are recognised in the statement of profit or loss.

Year ended 30 June 2023

2.4 SUMMARY OF SIGNIFICANT ACCOUNTING POLICIES (continued)

Foreign currencies (continued)

Non-monetary items that are measured in terms of historical cost in a foreign currency are translated using the exchange rates at the dates of the initial transactions. Non-monetary items measured at fair value in a foreign currency are translated using the exchange rates at the date when the fair value was measured. The gain or loss arising on translation of a non-monetary item measured at fair value is treated in line with the recognition of the gain or loss on change in fair value of the item (i.e., translation difference on the item whose fair value gain or loss is recognised in other comprehensive income or profit or loss is also recognised in other comprehensive income or profit or loss, respectively).

In determining the exchange rate on initial recognition of the related asset, expense or income on the derecognition of a non-monetary asset or non-monetary liability relating to an advance consideration, the date of initial transaction is the date on which the Group initially recognises the non-monetary asset or non-monetary liability arising from the advance consideration. If there are multiple payments or receipts in advance, the Group determines the transaction date for each payment or receipt of the advance consideration.

The functional currencies of certain overseas subsidiaries, joint ventures and associates are currencies other than the Hong Kong dollar. As at the end of the reporting period, the assets and liabilities of these entities are translated into Hong Kong dollars at the exchange rates prevailing at the end of the reporting period and their statements of profit or loss are translated into Hong Kong dollars at the exchange rates that approximate to those prevailing at the dates of the transactions.

The resulting exchange differences are recognised in other comprehensive income and accumulated in the exchange fluctuation reserve. On disposal of a foreign operation, the component of other comprehensive income relating to that particular foreign operation is recognised in the consolidated statement of profit or loss.

Any goodwill arising on the acquisition of a foreign operation and any fair value adjustments to the carrying amounts of assets and liabilities arising on acquisition are treated as assets and liabilities of the foreign operation and translated at the closing rate.

For the purpose of presenting the consolidated statement of cash flows, the cash flows of these entities are translated into Hong Kong dollars at the exchange rates ruling at the dates of the cash flows. Frequently recurring cash flows of these entities which arise throughout the year are translated into Hong Kong dollars at the weighted average exchange rates for the year.

Year ended 30 June 2023

3. SIGNIFICANT ACCOUNTING JUDGEMENTS AND ESTIMATES

The preparation of the Group's financial statements requires management to make judgements, estimates and assumptions that affect the reported amounts of revenues, expenses, assets and liabilities, and their accompanying disclosures, and the disclosure of contingent liabilities. Uncertainty about these assumptions and estimates could result in outcomes that could require a material adjustment to the carrying amounts of the assets or liabilities affected in the future.

Judgement

In the process of applying the Group's accounting policies, management has made the following judgement, apart from those involving estimations, which have the most significant effect on the amounts recognised in the consolidated financial statements:

Property lease classification – Group as lessor

The Group has entered into commercial property leases on its investment property portfolio. The Group has determined, based on an evaluation of the terms and conditions of the arrangements, such as the lease term not constituting a major part of the economic life of the commercial property and the present value of the minimum lease payments not amounting to substantially all the fair value of the commercial property, that it retains substantially all the significant risks and rewards incidental to ownership of these properties which are leased out and accounts for the contracts as operating leases.

Significant judgement in determining the lease term of contracts with renewal options

The Group has several lease contracts that include extension and termination options. The Group applies judgement in evaluating whether or not to exercise the option to renew or terminate the lease. That is, it considers all relevant factors that create an economic incentive for it to exercise either the renewal or termination. After the commencement date, the Group reassesses the lease term if there is a significant event or change in circumstances that is within its control and affects its ability to exercise or not to exercise the option to renew or to terminate the lease (e.g., construction of significant leasehold improvements or significant customisation to the leased asset).

Classification between investment properties and owner-occupied properties

The Group determines whether a property qualifies as an investment property, and has developed criteria in making that judgement. Investment property is a property held to earn rentals or for capital appreciation or both. Therefore, the Group considers whether a property generates cash flows largely independently of the other assets held by the Group. Some properties comprise a portion that is held to earn rentals or for capital appreciation and another portion that is held for use in the production or supply of goods or services or for administrative purposes. If these portions could be sold separately or leased out separately under a finance lease, the Group accounts for the portions separately. If the portions could not be sold separately, the property is an investment property only if an insignificant portion is held for use in the production or supply of goods or services or for administrative purposes. Judgement is made on an individual property basis to determine whether ancillary services are so significant that a property does not qualify as an investment property.

Withholding taxes arising from the distributions of dividends

The Group's determination as to whether to accrue for withholding taxes from the distribution of dividends from subsidiaries in Mainland China according to the relevant tax jurisdictions is subject to judgement on the timing of the payment of the dividends. The Group considers that if it is probable that the profits of the subsidiaries in Mainland China will not be distributed in the foreseeable future, then no withholding taxes should be provided.

Year ended 30 June 2023

3. SIGNIFICANT ACCOUNTING JUDGEMENTS AND ESTIMATES (continued)

Estimation uncertainty

The key assumptions concerning the future and other key sources of estimation uncertainty at the end of the reporting period, that have a significant risk of causing a material adjustment to the carrying amounts of assets and liabilities within the next financial year are discussed below.

(i) Provision for expected credit losses on trade receivables

The Group uses a provision matrix to calculate ECLs for trade receivables. The provision rates are based on days past due for groupings of various customer segments that have similar loss patterns (i.e., by geography, product type, customer type and rating, and coverage by letters of credit and other forms of credit insurance).

The provision matrix is initially based on the Group's historical observed default rates. The Group will calibrate the matrix to adjust the historical credit loss experience with forward-looking information. For instance, if forecast economic conditions (i.e., gross domestic products) are expected to deteriorate over the next year which can lead to an increased number of defaults in the manufacturing sector, the historical default rates are adjusted. At each reporting date, the historical observed default rates are updated and changes in the forward-looking estimates are analysed.

The assessment of the correlation among historical observed default rates, forecast economic conditions and ECLs is a significant estimate. The amount of ECLs is sensitive to changes in circumstances and forecast economic conditions. The Group's historical credit loss experience and forecast of economic conditions may also not be representative of a customer's actual default in the future. The information about the ECLs on the Group's trade receivables is disclosed in note 21 to the consolidated financial statements.

(ii) Leases – Estimating the incremental borrowing rate

The Group cannot readily determine the interest rate implicit in a lease, and therefore, it uses an incremental borrowing rate ("IBR") to measure lease liabilities. The IBR is the rate of interest that the Group would have to pay to borrow over a similar term, and with a similar security, the funds necessary to obtain an asset of a similar value to the right-of-use asset in a similar economic environment. The IBR therefore reflects what the Group "would have to pay", which requires estimation when no observable rates are available (such as for subsidiaries that do not enter into financing transactions) or when it needs to be adjusted to reflect the terms and conditions of the lease (for example, when leases are not in the subsidiary's functional currency). The Group estimates the IBR using observable inputs (such as market interest rates) when available and is required to make certain entity-specific estimates (such as the subsidiary's stand-alone credit rating).

Year ended 30 June 2023

3. SIGNIFICANT ACCOUNTING JUDGEMENTS AND ESTIMATES (continued)

Estimation uncertainty (continued)

(iii) Impairment of non-financial assets (other than goodwill)

The Group assesses whether there are any indicators of impairment for all non-financial assets at the end of each reporting period. Indefinite life intangible assets are tested for impairment annually and at other times when such an indicator exists. Other non-financial assets are tested for impairment when there are indicators that the carrying amounts may not be recoverable. An impairment exists when the carrying value of an asset or a cash-generating unit exceeds its recoverable amount, which is the higher of its fair value less costs to sell and its value in use. The calculation of the fair value less costs to sell is based on available data from binding sales transactions in an arm's length transaction of similar assets or observable market prices less incremental costs for disposing of the asset. When value in use calculations are undertaken, management must estimate the expected future cash flows from the asset or cash-generating unit and choose a suitable discount rate in order to calculate the present value of those cash flows.

(iv) Estimation of fair value of investment properties

In the absence of current prices in an active market for similar properties, the Group considers information from a variety of sources, including:

- (a) current prices in an active market for properties of a different nature, condition or location, adjusted to reflect those differences;
- (b) recent prices of similar properties on less active markets, with adjustments to reflect any changes in economic conditions since the date of the transactions that occurred at those prices; and
- (c) discounted cash flow projections based on reliable estimates of future cash flows, supported by the terms of any existing lease and other contracts and (when possible) by external evidence such as current market rents for similar properties in the same location and condition, and using discount rates that reflect current market assessments of the uncertainty in the amount and timing of the cash flows.

The carrying amount of investment properties as at 30 June 2023 was approximately HK\$692,456,000 (2022: HK\$699,756,000). Further details, including the key assumptions used for fair value measurement, are included in note 16 to the consolidated financial statements.

Year ended 30 June 2023

3. SIGNIFICANT ACCOUNTING JUDGEMENTS AND ESTIMATES (continued)

Estimation uncertainty (continued)

(v) Useful lives of property, plant and equipment

The Group determines the estimated useful lives and related depreciation charges for its property, plant and equipment. This estimate is based on the historical experience of the actual useful lives of property, plant and equipment of similar nature and functions. It could change significantly as a result of technical innovations, or competitor actions in response to severe industry cycles. Management will increase the depreciation charge where useful lives are less than previously estimated lives, or it will write off or write down technically obsolete or non-strategic assets that have been abandoned or sold.

(vi) Deferred tax assets

Deferred tax assets are recognised for unused tax losses to the extent that it is probable that taxable profit will be available against which the losses can be utilised. Significant management judgement is required to determine the amount of deferred tax assets that can be recognised, based upon the likely timing and level of future taxable profits together with future tax planning strategies. The carrying value of deferred tax assets relating to recognised tax losses at 30 June 2023 was HK\$378,000 (2022: HK\$4,047,000). The amount of unrecognised tax losses at 30 June 2023 was approximately HK\$218,252,000 (2022: HK\$199,964,000). Further details are contained in note 19 to the consolidated financial statements.

(vii) Net realisable value of inventories

The net realisable value of an inventory is the estimated selling price in the ordinary course of business, less estimated costs to be incurred to completion and disposal. These estimates are based on the current market condition and the historical experience of selling products of a similar nature which could change significantly as a result of changes in customer taste or competitor actions in response to severe consumer product industry cycles. Management reassesses these estimates at the end of the reporting period.

(viii) Income tax

The Group is subject to income taxes in various regions. As a result of the fact that certain matters relating to the income taxes have not been confirmed by the local tax bureau, objective estimates and judgements based on currently enacted tax laws, regulations and other related policies are required in determining the provision for corporate income taxes. Where the final tax outcome of these matters is different from the amounts originally recorded, the differences will impact the corporate income tax and tax provisions in the period in which the differences are realised. Further details are contained in note 11 to the consolidated financial statements.

Year ended 30 June 2023

4. **PARTICULARS OF THE COMPANY'S PRINCIPAL SUBSIDIARIES** Particulars of the Company's principal subsidiaries as at 30 June 2023 are set out below:

Place and date of Issued Percentage of incorporation/ ordinary/ equity attributable to registration and registered the Company Name of company place of operations share capital Direct Indirect Principal activities Subsidiaries Sitoy (Hong Kong) Handbag Factory Hong Kong HK\$4,000,000 100 Investment holding, trading Limited 9 July 1982 of handbags, small leather goods and travel goods Dongguan Shidai Leather Products The People's Republic HK\$60,000,000 100 Manufacture and sale of of China ("PRC")/ Factory Co., Ltd.@ handbags, small leather Mainland China goods and travel goods 13 July 1992 Sitoy (Yingde) Leather Products PRC/Mainland China HK\$270,000,000 100 Manufacture and sale of Co., Ltd.@ 11 December 2006 handbags, small leather goods and travel goods Design, retail and wholesale Guangdong Sitoy Leather Goods PRC/Mainland China HK\$100,000,000 100 Company Limited*@ (formerly of handbags, small 18 January 2011 known as Guangzhou Sitoy leather goods and travel Leather Goods Company Limited) goods, and provision of advertising and marketing services Worldmax Enterprises Limited Hong Kong HK\$10,000 100 Property investment 30 November 2010 Shanghai Shiwo Trading Company PRC/Mainland China RMB50,000,000 100 Trading, retail and wholesale Limited*@ 14 July 2017 of fashion products Si Fung Property Investment HK\$10,000 100 Investment holding Hong Kong 24 March 2021 (Silvercord) Limited PRC/Mainland China RMB10,000,000 100 Zhejiang Free Trade Zone Meishile Design, retail and wholesale Trading Company Limited*@ 14 September 2018 of handbags, small leather goods and travel goods, and provision of advertising and marketing services

* The English names represent the translated Chinese names of these subsidiaries as no English names have been registered.

@ These subsidiaries are registered as companies with limited liability under PRC law.

Year ended 30 June 2023

5. OPERATING SEGMENT INFORMATION

For management purposes, the Group is organised into business units based on their products and services and has three reportable operating segments as follows:

- Retail: engages in the retail and wholesale of handbags, small leather goods, travel goods and footwear products for the brands owned or licensed by the Group, designs handbags and accessories and provides advertising and marketing services;
- (b) Manufacturing: produces handbags, small leather goods and travel goods for branding and resale by others; and
- (c) Property investment: invests in office spaces for its rental income or capital appreciation purposes.

Management monitors the results of the Group's operating segments separately for the purpose of making decisions about resource allocation and performance assessment. Segment performance is evaluated based on reportable segment profit, which is a measure of adjusted profit before tax. The adjusted profit before tax is measured consistently with the Group's profit before tax except corporate and unallocated expenses, which are excluded from this measurement.

Segment assets exclude unallocated head office and corporate assets as these assets are managed on a group basis.

Segment liabilities exclude unallocated head office and corporate liabilities as these liabilities are managed on a group basis.

Intersegment sales and transfers are transacted with reference to the selling prices used for sales made to third parties at the then prevailing market prices.

Year ended 30 June 2023

5. OPERATING SEGMENT INFORMATION (continued)

		Year ended 30	June 2023	
	Retail HK\$'000	Manufacturing HK\$'000	Property investment HK\$'000	Total HK\$'000
Segment revenue (note 6): Sales to external customers Intersegment sales	471,800	1,342,488 165,856	13,504 3,072	1,827,792 168,928
Reconciliation:	471,800	1,508,344	16,576	1,996,720
Elimination of intersegment sales				(168,928)
Revenue from continuing operations				1,827,792
Segment results Reconciliation:	29,398	233,235	523	263,156
Corporate and other unallocated expenses				(4,501)
Profit before tax				258,655
Segment assets <i>Reconciliation</i> :	438,017	2,137,055	766,605	3,341,677
Elimination of intersegment receivables Corporate and other unallocated assets				(1,329,506) 126,568
Total assets				2,138,739
Segment liabilities Reconciliation:	756,815	311,691	619,585	1,688,091
Elimination of intersegment payables Corporate and other unallocated liabilities				(1,329,506) 406
Total liabilities				358,991
Other segment information: Depreciation of items of property, plant				
and equipment Unallocated depreciation of items of	5,816	24,155	-	29,971
property, plant and equipment				2,529
				32,500
Depreciation of right-of-use assets Reversal of write-down of inventories to	22,928	6,755	-	29,683
net realisable value	(11,980)	(2,582)	-	(14,562)
Operating lease rentals	14,552	117	-	14,669
Capital expenditure*	9,461	5,204	_	14,665

Year ended 30 June 2023

5. OPERATING SEGMENT INFORMATION (continued)

	Year ended 30 June 2022			
	Retail HK\$'000	Manufacturing HK\$'000	Property investment HK\$'000	Total HK\$'000
Segment revenue (note 6): Sales to external customers Intersegment sales	452,761	1,379,387 207,176	13,727 3,072	1,845,875 210,248
Reconciliation:	452,761	1,586,563	16,799	2,056,123
Elimination of intersegment sales Revenue from continuing operations				(210,248)
Segment results Reconciliation:	32,490	150,328	6,881	189,699
Corporate and other unallocated expenses				(5,004)
Profit before tax				184,695
Segment assets (restated) <i>Reconciliation:</i> Elimination of intersegment receivables Corporate and other unallocated assets	359,161	2,157,302	762,144	3,278,607 (1,191,311) 128,885
Total assets (restated)				2,216,181
Segment liabilities <i>Reconciliation:</i>	673,081	347,740	620,344	1,641,165
Elimination of intersegment payables Corporate and other unallocated liabilities				(1,191,311) 676
Total liabilities				450,530
Other segment information: Depreciation of items of property, plant and equipment Unallocated depreciation of items of	5,064	26,744	_	31,808
property, plant and equipment				2,529
				34,337
Depreciation of right-of-use assets Write-down/(reversal of write-down of)	21,418	7,709	_	29,127
inventories to net realisable value	552	(7,932)	-	(7,380)
Operating lease rentals Capital expenditure*	6,683 5,657	1,283 6,324		7,966 11,981

* Capital expenditure consists of additions to property, plant and equipment, other intangible assets, and investment properties during the year.

Year ended 30 June 2023

5. OPERATING SEGMENT INFORMATION (continued)

Geographical information

(a) Revenue from external customers

	Year ended 30 June	
	2023 HK\$'000	2022 HK\$'000
Revenue		
Mainland China, Hong Kong, Macau and Taiwan	746,006	725,061
North America	375,551	424,842
Europe	316,750	399,228
Other Asian countries	350,492	218,609
Other countries/regions	38,993	78,135
	1,827,792	1,845,875

The revenue information above is based on the location of the customers.

(b) Non-current assets

	As at 30 June 2023 HK\$'000	As at 30 June 2022 HK\$'000
Mainland China, Hong Kong, Macau and Taiwan	1,035,769	1,081,303

The non-current asset information above is based on the location of assets and excludes deferred tax assets.

Information about a major customer

For the year ended 30 June 2023, revenue derived from sales by the manufacturing segment to a major customer amounting to approximately HK\$334,018,000 accounted for over 10% of the Group's revenue, including sales to a group of entities which are known to be under common control of these customers.

For the year ended 30 June 2022, revenue derived from sales by the manufacturing segment to a major customer amounting to approximately HK\$428,744,000 accounted for over 10% of the Group's revenue, including sales to a group of entities which are known to be under common control of these customers.

Year ended 30 June 2023

6. REVENUE, OTHER INCOME AND GAINS

An analysis of revenue is as follows:

	Year ended	Year ended 30 June		
	2023 HK\$'000	2022 HK\$'000		
Revenue from contracts with customers				
Sale of goods	1,814,288	1,832,148		
Revenue from other sources				
Gross rental income	13,504	13,727		
	1,827,792	1,845,875		

Revenue from contracts with customers

(i) Disaggregated revenue information

For the year ended 30 June 2023

Segments	Retail HK\$'000	Manufacturing HK\$'000	Total HK\$'000
Type of goods or services			
Sale of goods	471,800	1,342,488	1,814,288
Geographical markets			
North America	_	375,551	375,551
Europe	_	316,750	316,750
Mainland China, Hong Kong,			
Macau and Taiwan	471,800	260,702	732,502
Other Asian countries	_	350,492	350,492
Others	-	38,993	38,993
Total revenue from contracts with customers	471,800	1,342,488	1,814,288
Timing of revenue recognition			
Goods transferred at a point in time	471,800	1,342,488	1,814,288

Year ended 30 June 2023

6. REVENUE, OTHER INCOME AND GAINS (continued)

Revenue from contracts with customers (continued)

(*i*) Disaggregated revenue information (continued) For the year ended 30 June 2022

Segments	Retail HK\$'000	Manufacturing HK\$'000	Total HK\$'000
Type of goods or services			
Sale of goods	452,761	1,379,387	1,832,148
Geographical markets			
North America	_	424,842	424,842
Europe	_	399,228	399,228
Mainland China, Hong Kong,			
Macau and Taiwan	452,761	258,573	711,334
Other Asian countries	_	218,609	218,609
Others	-	78,135	78,135
Total revenue from contracts with customers	452,761	1,379,387	1,832,148
Timing of revenue recognition			
Goods transferred at a point in time	452,761	1,379,387	1,832,148

Set out below is the reconciliation of the revenue from contracts with customers to the amounts disclosed in the segment information:

For the year ended 30 June 2023

Segments	Retail HK\$'000	Manufacturing HK\$'000	Total HK\$'000
Revenue from contracts with customers			
Sales to external customers	471,800	1,342,488	1,814,288
Intersegment sales		165,856	165,856
	471,800	1,508,344	1,980,144
Elimination of intersegment sales	-	(165,856)	(165,856)
Total revenue from contracts with customers	471,800	1,342,488	1,814,288

Year ended 30 June 2023

6. REVENUE, OTHER INCOME AND GAINS (continued)

Revenue from contracts with customers (continued)

(*i*) Disaggregated revenue information (continued) For the year ended 30 June 2022

Segments	Retail HK\$'000	Manufacturing HK\$'000	Total HK\$'000
Revenue from contracts with customers			
Sales to external customers	452,761	1,379,387	1,832,148
Intersegment sales	_	207,176	207,176
	452,761	1,586,563	2,039,324
Elimination of intersegment sales	-	(207,176)	(207,176)
Total revenue from contracts with customers	452,761	1,379,387	1,832,148

The following table shows the amounts of revenue recognised in the current reporting period that were included in the contract liabilities at the beginning of the reporting period and recognised from performance obligations satisfied in previous periods:

	Year ended 3	Year ended 30 June	
	2023 HK\$'000	2022 HK\$'000	
Revenue recognised that was included in contract liabilities at the beginning of the reporting period			
Sale of goods	8,920	8,280	

Year ended 30 June 2023

6. **REVENUE, OTHER INCOME AND GAINS** (continued)

Revenue from contracts with customers (continued)

(ii) Performance obligations

Information about the Group's performance obligations is summarised below:

Sale of handbags, small leather goods, etc.

The performance obligation is satisfied upon delivery of handbags, small leather goods, etc., and payment is generally due within 14 to 150 days from delivery, except for new customers, where payment in advance is normally required.

The amounts of transaction prices allocated to the remaining performance obligations (unsatisfied or partially unsatisfied) as at 30 June are as follows:

	Year ended 30 June			
	2023 HK\$'000	2022 HK\$'000		
Amounts expected to be recognised as revenue:				
Within one year	7,976	8,920		

The amounts of transaction prices allocated to the remaining performance obligations which are expected to be recognised as revenue in one year relate to the sale of handbags, small leather goods, etc. All the other amounts of transaction prices allocated to the remaining performance obligations are expected to be recognised as revenue within one year. The amounts disclosed above do not include variable consideration which is constrained.

Other income and gains

	Year ended 30 June		
	2023	2022	
	HK\$'000	HK\$'000	
Exchange gain, net	40,402	15,596	
Interest income	7,856	7,153	
Government grants	5,009	6,963	
Net sample and material income	2,548	5,929	
Others	2,020	1,953	
	57,835	37,594	

Year ended 30 June 2023

7. PROFIT BEFORE TAX

The Group's profit before tax from continuing operations is arrived at after charging/(crediting):

	Year ended 3	30 June
	2023 HK\$'000	2022 HK\$'000
Cost of inventories sold	1,222,076	1,311,900
Employee benefit expense (including Directors' and chief executive's remuneration as set out in note 9)		
- Wages and salaries	391,968	393,769
- Equity-settled share award expense	2,824	-
- Pension scheme contributions	28,267	29,958
	423,059	423,727
Depreciation of items of property, plant and equipment	32,500	34,337
Depreciation of right-of-use assets	29,683	29,127
Fair value loss on investment properties (included in other expenses) (note 16)	7,300	200
Impairment of trade receivables and other receivables, net (notes 21, 22)	97	6,110
Reversal of write-down of inventories to net realisable value	(14,562)	(7,380)
Loss on disposal of items of property, plant and equipment		
(included in other expenses)	4,573	497
Lease payments not included in the measurement of lease liabilities	14,669	7,966
Auditors' remuneration	2,350	2,200
Exchange gain, net	(40,402)	(15,596)

8. FINANCE COSTS

An analysis of finance costs from continuing operations is as follows:

	Year ended	l 30 June
	2023 HK\$'000	2022 HK\$'000
Interest on bank borrowings	541	2,889
Interest on lease liabilities	2,517	2,650
	3,058	5,539

Year ended 30 June 2023

9. DIRECTORS' AND CHIEF EXECUTIVE'S REMUNERATION

Directors' and chief executive's remuneration for the year, disclosed pursuant to the Listing Rules, section 383(1) (a), (b), (c) and (f) of the Hong Kong Companies Ordinance and Part 2 of the Companies (Disclosure of Information about Benefits of Directors) Regulation, is as follows:

	Year ended 30 June		
	2023 HK\$'000	2022 HK\$'000	
Fees	860	860	
Other emoluments:			
Salaries, allowances and benefits in kind	10,202	10,202	
Discretionary bonuses	3,148	810	
Pension scheme contributions	180	117	
	13,530	11,129	
	14,390	11,989	

(a) Independent non-executive Directors

The fees paid to independent non-executive Directors were as follows:

	Year ended	30 June
	2023 HK\$'000	2022 HK\$'000
Mr. Yeung Chi Tat	220	220
Mr. Kwan Po Chuen, Vincent	220	220
Mr. Lung Hung Cheuk	220	220
	660	660

As at 30 June 2023, there were no other emoluments payable to the independent non-executive Directors (30 June 2022: nil).

Year ended 30 June 2023

9. DIRECTORS' AND CHIEF EXECUTIVE'S REMUNERATION (continued)

(b) Executive directors, a non-executive director and the chief executive

	Fees HK\$'000	Salaries, allowances, and benefits in kind HK\$'000	Discretionary bonuses HK\$'000	Pension scheme contributions HK\$'000	Total remuneration HK\$'000
Year ended 30 June 2023					
Executive directors:					
Mr. Yeung Michael Wah Keung	50	3,980	902	-	4,932
Mr. Yeung Wo Fai	50	3,582	812	-	4,444
Mr. Yeung Andrew Kin	50	2,160	1,434	180	3,824
	150	9,722	3,148	180	13,200
Non-executive director:					
Mr. Lau Kin Shing, Charles	50	480	-	-	530
	200	10,202	3,148	180	13,730

	Fees HK\$`000	Salaries, allowances, and benefits in kind HK\$'000	Discretionary bonuses HK\$'000	Pension scheme contributions HK\$'000	Total remuneration HK\$'000
Year ended 30 June 2022					
Executive directors:					
Mr. Yeung Michael Wah Keung	50	3,980	332	-	4,362
Mr. Yeung Wo Fai	50	3,582	298	-	3,930
Mr. Yeung Andrew Kin	50	2,160	180	117	2,507
	150	9,722	810	117	10,799
Non-executive director:					
Mr. Lau Kin Shing, Charles	50	480	-	-	530
	200	10,202	810	117	11,329

Mr. Yeung Wo Fai is also the chief executive of the Group and his remuneration disclosed above includes the remuneration for the services rendered by him as the chief executive.

There was no arrangement under which a Director waived or agreed to waive any remuneration during the year ended 30 June 2023 (2022: nil).

As at 30 June 2023, there was no remuneration payable to the Directors (30 June 2022: nil).

Year ended 30 June 2023

10. FIVE HIGHEST PAID EMPLOYEES

The five highest paid employees during the year included three Directors (2022: four Directors, including the chief executive), details of whose remuneration are set out in note 9 above. Details of the remuneration for the remaining two (2022: one) highest paid employee who is neither a Director nor chief executive of the Company are as follows:

	Year ended 30 June			
	2023 HK\$'000	2022 HK\$'000		
Discretionary bonuses	2,241	405		
Salaries, allowances and benefits in kind	1,586	1,019		
Equity-settled share award expense	850	-		
Pension scheme contributions	126	18		
	4,803	1,442		

The number of non-director and non-chief executive highest paid employees whose remuneration fell within the following bands is as follows:

		Number of employees Year ended 30 June		
	2023	2022		
HK\$1,000,001 to HK\$1,500,000	_	1		
HK\$1,500,001 to HK\$2,500,000	1	_		

Year ended 30 June 2023

11. INCOME TAX

The Group is subject to income tax on an entity basis on profits arising in or derived from the jurisdictions in which members of the Group are domiciled and operate.

Pursuant to the rules and regulations of the Cayman Islands and the British Virgin Islands (BVI), the Group is not subject to any income tax in the Cayman Islands and the BVI.

Hong Kong profits tax has been provided at the rate of 16.5% for the year ended 30 June 2023 (2022: 16.5%) on the estimated assessable profits arising in Hong Kong during the year.

Macau Complementary income tax has not been provided for as the Group has no assessable profit arising in Macau during the year ended 30 June 2023 (2022: nil).

The provision for PRC corporate income tax is based on a statutory rate of 25% for the year ended 30 June 2023 (2022: 25%) of the assessable profits of the subsidiaries in Mainland China as determined in accordance with the PRC Corporate Income Tax Law which was approved and became effective on 1 January 2008.

	Year ended 30 June		
	2023 HK\$'000	2022 HK\$'000 (restated)	
Current – Hong Kong			
Charge for the year	39,006	1,319	
Adjustments in respect of current income tax of previous years	321	(362)	
Current – Mainland China			
Charge for the year	14,126	15,691	
Adjustments in respect of current income tax of previous years	(142)	11	
Current – Other regions			
Charge for the year	-	118	
Deferred tax (note 19)	2,548	17,529	
Total tax charge for the year from continuing operations	55,859	34,306	
Total tax credit for the year from a discontinued operation		(5,498)	
Total tax charge for the year	55,859	28,808	

The major components of income tax expense/(credit) are as follows:

Year ended 30 June 2023

11. INCOME TAX (continued)

A reconciliation of the tax expense applicable to profit/(loss) before tax at the statutory rates for the jurisdictions in which the Company and the majority of the subsidiaries are domiciled to the tax expense at the effective tax rates, and a reconciliation of the applicable rates to the effective tax rates, are as follows:

Year ended 30 June 2023

	Hong K	ong	Maca	u	Mainland	China	Cayman Is	slands*	Tota	1
	HK\$'000	%	HK\$'000	%	HK\$'000	%	HK\$'000	%	HK\$'000	%
Profit/(loss) before tax from										
continuing operations	229,787		(1,539)		54,850		(24,443)		258,655	
Tax at the statutory tax rate	37,917	16.5	(192)	12.5	13,714	25.0	(4,033)	16.5	47,406	18.3
Adjustments in respect of										
current tax of previous years	321	0.1	-	-	(142)	(0.3)	-	-	179	0.1
Tax losses utilised from previous periods	(250)	(0.1)	-	-	-	-	-	-	(250)	(0.1)
Income not subject to tax	(2,635)	(1.1)	-	-	-	-	(43)	0.2	(2,678)	(1.0)
Expenses not deductible for tax	2,492	1.1	-	-	6,092	11.2	3,698	(15.2)	12,282	4.7
Deductible temporary differences not										
recognised, net	(2,917)	(1.3)	-	-	26	-	-	-	(2,891)	(1.1)
Tax losses not recognised in current year	17	-	192	(12.5)	1,602	2.9	-	-	1,811	0.7
Tax charge/(credit) at the Group's										
effective rate	34,945	15.2	-	-	21,292	38.8	(378)	1.5	55,859	21.6

Year ended 30 June 2023

11. INCOME TAX (continued)

Year ended 30 June 2022 (restated)

	Hong Ko	ong	Macau		Mainland	China	Cayman Is	slands*	Italy and	others	Tota	1
	HK\$'000	%	HK\$'000	%	HK\$'000	%	HK\$'000	%	HK\$'000	%	HK\$'000	%
Profit/(loss) before tax from continuing operations	153,334		(1,734)		42,414		(9,319)		-		184,695	
Loss before tax from a discontinued operation	-		-		-		-		(44,357)		(44,357)	
	153,334		(1,734)		42,414		(9,319)		(44,357)		140,338	
Tax at the statutory tax rate Adjustments in respect of current	25,302	16.5	(217)	12.5	10,603	25.0	(1,538)	16.5	(10,646)	24.0	23,504	16.7
tax of previous years Tax losses utilised from previous	(362)	(0.2)	-	-	11	-	-	-	-	-	(351)	(0.3)
periods	(521)	(0.3)	-	-	(1,137)	(2.7)	-	-	-	-	(1,658)	(1.2)
Income not subject to tax	(2,892)	(1.9)	-	-	(640)	(1.5)	(67)	0.7	-	-	(3,599)	(2.6)
Expenses not deductible for tax Deductible temporary differences	3,524	2.3	-	-	1,218	2.9	1,723	(18.5)	-	-	6,465	4.7
not recognised, net Tax losses not recognised in	(3,191)	(2.1)	-	-	5	-	-	-	-	-	(3,186)	(1.7)
current year	159	0.1	217	(12.5)	2,109	5.0	-	-	5,148	(11.6)	7,633	5.4
Tax charge at the Group's effective rate	22,019	14.4	_	_	12,169	28.7	118	(1.3)	(5,498)	12.4	28,808	21.0
Tax charge from continuing operations at the effective rate	22,019	14.4	_	_	12,169	28.7	118	(1.3)	-		34,306	18.6
Tax charge from a discontinued operation at the effective rate	_	-	_	-	_	_	_	_	(5,498)	12.4	(5,498)	12.4

* During the years ended 30 June 2023 and 2022, the Group generated revenue in Hong Kong and was therefore subject to Hong Kong profits tax.

Year ended 30 June 2023

12. DISCONTINUED OPERATION

On 3 November 2021, Sitoy International Limited, a subsidiary of the Company, as seller, and Ample Fame Investments Limited ("Ample Fame"), as purchaser, entered into a sales and purchase agreement ("Agreement") in relation to the disposal of (the "Disposal") the entire issued share capital of Viva China Premium Brands Limited (formerly known as "Sitoy AT Holding Company Limited") and its subsidiaries (the "Target Group"). The Disposal was completed on 3 January 2022, at the consideration of HK\$1 and the post-closing payment of EUR2,538,000 (approximately HK\$22,413,000). Pursuant to the Agreement, the inter-company loans due to the Company from the Target Group amounted to RMB41,137,000 (approximately HK\$50,382,000) had been repaid to the Group from the Target Group. As at 30 June 2023, all payments had been received by the Group.

(a) The results of the Target Group for the period up to the date of disposal are presented below:

	1 July 2021 to date of disposal HK\$'000
Revenue	55,477
Cost of sales	(14,608)
Other income and expenses, net	(72,909)
Finance costs	(1,750)
Loss from the discontinued operation	(33,790)
Loss on disposal of the discontinued operation	(2,894)
Reclassification to profit or loss in respect of debt investments at fair value through	
other comprehensive income upon disposal	1,492
Loss recognised on the remeasurement to fair value (i)	(9,165)
Loss before tax from the discontinued operation	(44,357)
Income tax related to pre-tax profit	5,498
Loss for the year from the discontinued operation	(38,859)

(i) The Directors had assessed the recoverable amounts of the Target Group when preparing the consolidated financial statements and recognised the impairment loss of approximately HK\$9,165,000, which was included in the loss before tax from the discontinued operation.

	Carrying amount HK\$'000	Impairment loss HK\$'000	Fair value HK\$'000
Property, plant and equipment	12,664	(3,450)	9,214
Right-of-use assets	16,770	(4,568)	12,202
Other intangible assets	4,211	(1,147)	3,064
	33,645	(9,165)	24,480

Year ended 30 June 2023

12. DISCONTINUED OPERATION (continued)

(b) The net cash flows for the period up to the date of disposal are presented below:

	1 July 2021 to date of disposal HK\$'000
Operating activities	(22,486)
Investing activities	(9,130)
Financing activities	5,809
Effect of foreign exchange rate changes	473
Net cash outflow	(25,334)

(c) Loss per share (HK cents)

	1 July 2021 to date of disposal 2022
Basic and diluted, from the discontinued operation	(4.02)

The calculation of basic and diluted loss per share from the discontinued operation is based on:

	1 July 2021 to date of disposal 2022
Loss attributable to ordinary equity holders of the parent from the discontinued operation (HK\$'000)	(38,742)
Weighted average number of ordinary shares in issue during	(36,742)
the year used in the basic and diluted loss per share calculation	962,702,000

Year ended 30 June 2023

13. DIVIDENDS

	Year ended 30 June		
	2023 HK\$'000	2022 HK\$'000	
Interim – 2023: HK4 cents per ordinary share			
(2022: HK2 cents per ordinary share)	38,618	19,309	
Proposed final – 2023: HK7 cents per share (2022: HK4 cents per share) (i)	67,580	38,618	
Proposed special - 2023: nil (2022: HK2 cents per share) (i)	_	19,309	
	106,198	77,236	

Note:

(i) The Board proposed a final dividend of HK7 cents per share for the year ended 30 June 2023 (2022: a final dividend of HK4 cents and a special dividend of HK2 cents per share).

14. EARNINGS PER SHARE ATTRIBUTABLE TO ORDINARY EQUITY HOLDERS OF THE COMPANY

The calculation of the basic earnings per share amounts is based on the profit for the years ended 30 June 2023 and 2022 attributable to ordinary equity holders of the Company excluding cash dividend attributable to the awarded shares expected to be vested in the future as of the end of the reporting period, and the weighted average number of ordinary shares of 963,539,000 (2022: 962,702,000) in issue excluding awarded shares during the year.

The calculation of the diluted earnings per share amounts is based on the profit for the years ended 30 June 2023 and 2022 attributable to ordinary equity holders of the Company. The weighted average number of ordinary shares used in the calculation is the number of ordinary shares in issue during the years ended 30 June 2023 and 2022, as used in the basic earnings per share calculation, and the weighted average number of ordinary shares assumed to have been issued at no consideration on the deemed exercise or conversion of all dilutive potential ordinary shares into ordinary shares.

For the year ended 30 June 2023 and the year ended 30 June 2022, the exercise of the Company's outstanding share options was not assumed in the calculation of diluted earnings per share as the exercise price of those options was higher than the average market price of the shares of the Company.

Year ended 30 June 2023

14. EARNINGS PER SHARE ATTRIBUTABLE TO ORDINARY EQUITY HOLDERS OF THE COMPANY (continued)

The calculations of basic and diluted earnings/(loss) per share are based on:

	Year ended 30 June	
	2023 HK\$'000	2022 HK\$'000 (restated)
Earnings/(loss) Profit/(loss) attributable to ordinary equity holders of the Company used in the basic and diluted loss per share calculations		
From continuing operations From a discontinued operation	202,796	150,389 (38,742)
	202,796	111,647
	Year ended	l 30 June
	2023	2022 (restated)
Number of shares Weighted average number of ordinary shares in issue during the year used in the basic earnings per share calculation	963,539,000	962,702,000
Effect of dilution – weighted average number of ordinary shares	_	2,728,000
Weighted average number of ordinary shares in issue during the year used in the diluted earnings per share calculation	963,539,000	965,430,000
Basic – For profit for the year (HK cents)	21.05	11.60
- For profit from continuing operations (HK cents)	21.05	15.62
Diluted – For profit for the year (HK cents)	21.05	11.56
- For profit from continuing operations (HK cents)	21.05	15.58

Year ended 30 June 2023

15. PROPERTY, PLANT AND EQUIPMENT

	Buildings HK\$'000	Leasehold improvements HK\$'000	Plant and machinery HK\$'000	Office equipment HK\$'000	Motor vehicles HK\$'000	Construction in progress HK\$'000	Total HK\$'000
30 June 2023							
At 30 June 2022							
Cost Accumulated depreciation	424,105	83,507	153,264	74,574	8,167	1,915	745,532
and impairment	(161,807)	(72,958)	(121,885)	(61,696)	(7,390)	_	(425,736)
Net carrying amount	262,298	10,549	31,379	12,878	777	1,915	319,796
At 1 July 2022, net of		10 540	24 250	12.050		4.045	
accumulated depreciation Additions	262,298	10,549	31,379	12,878	777	1,915	319,796
Depreciation provided	-	7,506	2,897	1,702	344	2,216	14,665
during the year	(15,891)	(7,853)	(3,583)	(4,906)	(267)	_	(32,500)
Disposals	(10,0)1/	(60)	(4,694)	(1,685)	(1)	-	(6,440)
Exchange realignment	(10,713)	(422)	(2,044)	(568)	(56)	(219)	(14,022)
At 30 June 2023, net of accumulated depreciation							
and impairment	235,694	9,720	23,955	7,421	797	3,912	281,499
At 30 June 2023							
Cost Accumulated depreciation	402,284	82,442	118,335	59,852	8,235	3,912	675,060
and impairment	(166,590)	(72,722)	(94,380)	(52,431)	(7,438)	_	(393,561)
Net carrying amount	235,694	9,720	23,955	7,421	797	3,912	281,499

Year ended 30 June 2023

15. PROPERTY, PLANT AND EQUIPMENT (continued)

	Buildings HK\$'000	Leasehold improvements HK\$'000	Plant and machinery HK\$'000	Office equipment HK\$'000	Motor vehicles HK\$'000	Construction in progress HK\$'000	Total HK\$'000
30 June 2022							
At 30 June 2021							
Cost	459,898	103,328	180,131	123,458	9,354	1,968	878,137
Accumulated depreciation and impairment	(174,301)	(92,461)	(140,297)	(97,656)	(8,046)	_	(512,761)
Net carrying amount	285,597	10,867	39,834	25,802	1,308	1,968	365,376
At 1 July 2021, net of							
accumulated depreciation	285,597	10,867	39,834	25,802	1,308	1,968	365,376
Additions	-	5,901	4,051	3,774	149	-	13,875
Depreciation provided							
during the year	(17,331)	(6,811)	(7,419)	(5,597)	(539)	-	(37,697)
Disposal of a subsidiary	(2,990)	-	(752)	(8,874)	(48)	-	(12,664)
Disposals	(462)	(127)	(1,716)	(326)	(46)	-	(2,677)
Exchange realignment	(2,516)	719	(2,619)	(1,901)	(47)	(53)	(6,417)
At 30 June 2022, net of accumulated depreciation							
and impairment	262,298	10,549	31,379	12,878	777	1,915	319,796
At 30 June 2022							
Cost	424,105	83,507	153,264	74,574	8,167	1,915	745,532
Accumulated depreciation and impairment	(161,807)	(72,958)	(121,885)	(61,696)	(7,390)	_	(425,736)
Net carrying amount	262,298	10,549	31,379	12,878	777	1,915	319,796

Year ended 30 June 2023

16. INVESTMENT PROPERTIES

	As at 30 June 2023 HK\$'000	As at 30 June 2022 HK\$'000
Carrying amount at beginning of year	699,756	699,956
Fair value loss on investment properties (note 7)	(7,300)	(200)
Carrying amount at end of year	692,456	699,756

The Group's investment properties consist of three commercial properties in Hong Kong. The Directors have determined that the investment properties are commercial based on the nature, characteristics and risks of each property. The Group's investment properties were revalued on 30 June 2023, based on valuations performed by Vincorn Consulting and Appraisal Limited, an independent professionally qualified valuer, at an aggregated amount of approximately HK\$692,456,000. Each year, the Directors decide to appoint an external valuer to be responsible for the valuations of the Group's investment properties. Selection criteria include market knowledge, reputation, independence and whether professional standards are maintained. The Directors have discussions with the valuer on the valuation assumptions and valuation results every year when the valuation is performed for annual financial reporting.

Year ended 30 June 2023

16. INVESTMENT PROPERTIES (continued)

Below is the information about these three commercial properties:

Property	Address	Existing use	Lease term
Ground to 6th and 11th to 20th floor, Sitoy Tower	No. 164 Wai Yip Street, Kwun Tong, Kowloon, Hong Kong (Kwun Tong Inland lot number 316)	Commercial (for rental income and capital appreciation purposes)	Medium term lease
4th to 5th Floor, The Genplas Building	4th to 5th Floor, The Genplas Building, 56 Hoi Yuen Road, Kwun Tong, Kowloon, Hong Kong (Kwun Tong Inland lot number 58)	Industrial (for rental income and capital appreciation purposes)	Medium term lease
No.1011 on 10th Floor of Tower 1, Silvercord	10th Floor of Tower 1, Silvercord, No. 30 Canton Road, Tsim Sha Tsui, Kowloor Hong Kong (Kowloon Inland lot number 10456)	Commercial (for rental income and capital a, appreciation purposes)	Medium term lease

The investment properties are leased to third parties under operating leases.

Fair value hierarchy

The following table illustrates the fair value measurement hierarchy of the Group's investment properties:

	Fair valı	Fair value measurement as at 30 June 2023 using						
	Quoted prices in active markets (Level 1) HK\$'000	Significant observable inputs (Level 2) HK\$'000	Significant unobservable inputs (Level 3) HK\$'000	Total HK\$'000				
Recurring fair value measurement for:								
Commercial properties	-	-	692,456	692,456				

Year ended 30 June 2023

16. INVESTMENT PROPERTIES (continued)

Fair value hierarchy (continued)

	Fair valı	Fair value measurement as at 30 June 2022 using						
	Quoted prices in active markets (Level 1) HK\$'000	Significant observable inputs (Level 2) HK\$'000	Significant unobservable inputs (Level 3) HK\$'000	Total HK\$'000				
Recurring fair value measurement for:								
Commercial properties	_	_	699,756	699,756				

During the year, there were no transfers into or out of Level 3 (2022: nil).

Reconciliation of fair value measurements categorised within Level 3 of the fair value hierarchy:

	HK\$'000
Carrying amount at 1 July 2021	699,956
Fair value loss on investment properties (note 7)	(200)
Carrying amount at 30 June 2022 and 1 July 2022	699,756
Fair value loss on investment properties (note 7)	(7,300)
Carrying amount at 30 June 2023	692,456

Year ended 30 June 2023

16. INVESTMENT PROPERTIES (continued)

Below is a summary of the valuation techniques used and the key inputs to the valuation of investment properties:

	Valuation technique	Significant unobservable inputs	Range or weighted average
Commercial property 1	Income approach – term and reversion analysis	Estimated rental value (per square foot and per month)	НК\$29.9
		Estimated price (per square foot)	HK\$10,747
		Market yield	2.5%
		Term yield	1.6%
Commercial property 2	Market approach	Estimated price (per square foot)	HK\$5,925
Commercial property 3	Market approach	Estimated price (per square foot)	HK\$21,214

For commercial property 1, a significant increase/(decrease) in the estimated market rent would result in a significant increase/(decrease) in the fair value of the investment properties. A significant increase/(decrease) in the term yield and market yield in isolation would result in a significant decrease/(increase) in the fair value of the investment properties.

The term and reversion analysis is used to estimate the value of the properties on an open market basis by capitalising the rental income on a fully leased basis having regard to the current passing rental income from the existing tenancies and the potential future reversionary rental income in the market. No allowances have been made for vacancy or capital deductions of any nature.

In this valuation method, the total rental income is divided into current passing rental income over the existing lease term (the term income) and potential future reversionary rental income after the expiry of the existing lease term (the reversionary income). The term "value" is derived from the capitalisation of the term "income" over the existing lease term, while the reversionary value is derived from the capitalisation of the reversionary income on a fully leased basis, which is then discounted back to the valuation date.

For commercial property 2 and commercial property 3, this valuation method provides an indication of value by comparing the subject asset with identical or similar assets for which price information is available. By analysing such sales, which qualify as "arm's length" transactions, between willing buyers and sellers, adjustments are made for size, location, time, amenities and other relevant factors when comparing such sales prices to assess the value of the subject asset.

Year ended 30 June 2023

17. LEASES

The Group as lessee

The Group has lease contracts for various items of plants, office, land and retail stores used in its operations. Lump sum payments were made upfront to acquire the leased land from the owners with lease periods of 50 years, and no ongoing payments will be made under the terms of these land leases. Leases of plants generally have lease terms of 2 to 5 years, while retail offices and stores generally have lease terms of 1 to 10 years. Other equipment generally has lease terms of 12 months or less and is individually of low value. Generally, the Group is restricted from assigning and subleasing the leased assets outside the Group.

(a) Right-of-use assets

The carrying amounts of the Group's right-of-use assets and the movements during the year are as follows:

	Prepaid land lease payments HK\$'000	Plants HK\$'000	Retail stores HK\$'000	Total HK\$'000
As at 1 July 2022	15,096	6,857	36,820	58,773
Additions	-	14,291	18,804	33,095
Depreciation charge	(409)	(6,346)	(22,928)	(29,683)
Exchange realignment	(1,079)	(507)	(1,372)	(2,958)
As at 30 June 2023	13,608	14,295	31,324	59,227

	Prepaid land lease payments HK\$'000	Plants HK\$'000	Retail stores HK\$'000	Total HK\$'000
As at 1 July 2021	15,952	6,173	57,874	79,999
Additions	-	8,069	27,697	35,766
Disposal	-	_	(1,035)	(1,035)
Depreciation charge	(430)	(7,279)	(27,267)	(34,976)
Disposal of a subsidiary	-	_	(16,770)	(16,770)
Exchange realignment	(426)	(106)	(3,679)	(4,211)
As at 30 June 2022	15,096	6,857	36,820	58,773

Year ended 30 June 2023

17. LEASES (continued)

The Group as lessee (continued)

(a) Right-of-use assets (continued)

Impairment testing

During the year ended 30 June 2023, no impairment loss (2022: nil), in respect of the impairment of right-of-use assets was recognised in the consolidated statement of profit or loss as other expenses. The impairment charge was due to the lower cash flow generated from retail stores resulting from the global outbreak of the Covid-19 pandemic.

The Group regards each individual retail store as a separately identifiable cash-generating unit. Management carried out an impairment assessment for the retail store assets, including property, plant and equipment and right-of-use assets, which have an impairment indicator. Given the potential adverse impact on the performance of the Group's retail stores as a result of the Covid-19 pandemic, management performed impairment assessment for all the retail stores.

The carrying amount of the retail store assets is written down to their recoverable amount if the asset's carrying amount is greater than its estimated recoverable amount. The estimates of the recoverable amounts were based on value-in-use calculations using discounted cash flow projections based on the financial forecasts approved by management covering the remaining tenure of the lease, with major assumptions such as percentage change in revenue, percentage change in running cost and gross profit margin.

As a result, no impairment loss on right-of-use assets and leasehold improvements (included in property, plant and equipment) was recognised during the year ended 30 June 2023 (2022: nil).

Key assumptions used in the value-in-use calculations for the recoverable amount of retail store assets are as follows:

Percentage change in revenue:	based on the estimated timing of easing quarantine restrictions at the borders and the recovery of tourist arrivals and the consequential effect on the Group's retail stores
Percentage change in running cost:	based on the estimated change related to the Group's cost-saving plan and measures
Gross profit margin:	based on the historical data and change in product mix

Year ended 30 June 2023

17. LEASES (continued)

The Group as lessee (continued)

(b) Lease liabilities

The carrying amount of lease liabilities and the movements during the year are as follows:

	2023 HK\$'000	2022 HK\$'000
Carrying amount at 1 July	46,052	84,186
New leases	33,095	35,766
Disposal	_	(1,063)
Disposal of a subsidiary	_	(29,212)
Accretion of interest recognised during the year	2,517	2,650
Payments	(30,408)	(39,782)
Adjustment for Covid-19 related rent concessions	(1,780)	(2,090)
Exchange realignment	(1,966)	(4,403)
Carrying amount at 30 June	47,510	46,052
Analysed into:		
Current portion	23,453	23,866
Non-current portion	24,057	22,186
	47,510	46,052

(c) The amounts recognised in profit or loss in relation to leases are as follows:

	2023 HK\$'000	2022 HK\$'000
Interest on lease liabilities	2,517	2,650
Depreciation charge of right-of-use assets	29,683	34,976
Expense relating to short-term leases and other leases		
with remaining lease terms ended on or before 30 June	9,697	6,486
Variable lease payments not included in the measurement of		
lease liabilities (included in selling and distribution expenses)	4,972	1,480
Total amount recognised in profit or loss	46,869	45,592

Year ended 30 June 2023

17. LEASES (continued)

The Group as lessee (continued)

(d) Variable lease payments

The Group leased a number of retail stores and units in a shopping mall which contain variable lease payment terms that are based on the Group's turnover generated from the retail stores and the units in the shopping mall. The amounts of the variable lease payments recognised in profit or loss for the current year for these leases are HK\$4,972,000 (2022: HK\$1,480,000).

(e) The total cash outflow for leases and future cash outflows relating to leases that have not yet commenced are disclosed in note 32 to the consolidated financial statements.

The Group as lessor

The Group leases its investment properties consisting of three commercial properties under operating lease arrangements. The terms of the leases generally also require the tenants to pay security deposits and provide for periodic rent adjustments according to the prevailing market conditions. Rental income recognised by the Group for the year ended 30 June 2023 was HK\$13,504,000 (2022: HK\$13,727,000), details of which are included in note 5 to the consolidated financial statements.

At 30 June 2023, the undiscounted minimum lease payments receivable by the Group in future periods under non-cancellable operating leases with its tenants are as follows:

	As at 30 June 2023 HK\$'000	As at 30 June 2022 HK\$'000
Within one year	5,534	10,169
After one year but within two years	2,942	4,084
After two years but within three years	145	1,699
	8,621	15,952

Year ended 30 June 2023

18. OTHER INTANGIBLE ASSETS

	Trademark HK\$'000
30 June 2023	
Cost and net carrying amount at 1 July 2022 and 30 June 2023	2,424
30 June 2022	
Cost and net carrying amount at 1 July 2022	7,976
Amortisation provided during the year	(253)
Disposal of a subsidiary	(4,211)
Exchange realignment	(1,088)
Cost and net carrying amount at 30 June 2023	2,424

19. DEFERRED TAX

The movements in deferred tax assets and liabilities during the year are as follows:

Deferred tax assets (restated)

	Unrealised gain/(loss) arising from intra-group transactions HK\$'000	Temporary differences on prepaid land lease payments HK\$'000	Accruals and provisions HK\$'000	Provision against inventories HK\$'000	Operating loss HK\$'000	Other temporary differences HK\$'000	Impairment of financial assets HK\$'000	Lease liabilities HK\$'000	Depreciation allowance HK\$'000	Total HK\$'000
At 1 July 2021 (restated)	3,158	6,387	2,869	2,829	23,263	433	-	8,661	-	47,600
Deferred tax credited/(charged) to the consolidated statement of profit or loss during the year										
(note 11)	(1,703)	(169)	1,888	452	(19,107)	(426)	1,451	331	-	(17,283)
Exchange realignment	-	(171)	(103)	(81)	(109)	(7)	(19)	-	-	(490)
Gross deferred tax assets at 30 June 2022 and 1 July 2022 (restated)	1,455	6,047	4,654	3,200	4,047	_	1,432	8,992	-	29,827
Deferred tax credited/(charged) to the consolidated statement of profit or loss during the year										
(note 11)	1,762	(161)	(1,875)	(1,040)	(3,516)	-	(498)	2,107	798	(2,423)
Exchange realignment	-	(431)	(269)	(193)	(153)	-	(86)	(159)	-	(1,291)
At 30 June 2023	3,217	5,455	2,510	1,967	378	-	848	10,940	798	26,113

Year ended 30 June 2023

19. DEFERRED TAX (continued)

Deferred tax liabilities (restated)

	Right-of-use assets HK\$'000	Accelerated tax depreciation HK\$'000	Total HK\$'000
At 1 July 2021 (restated)	8,564	7,526	16,090
Deferred tax charged/(credited) to the consolidated			
statement of profit or loss during the year (note 11)			
- included in continuing operations	313	(67)	246
- included in a discontinued operation	-	825	825
Disposal of a subsidiary	-	(1,139)	(1,139)
Exchange realignment	_	(10)	(10)
Gross deferred tax liabilities at 30 June 2022 and			
1 July 2022 (restated)	8,877	7,135	16,012
Deferred tax charged/(credited) to the consolidated			
statement of profit or loss during the year (note 11)	2,075	(1,950)	125
Exchange realignment	(154)	(25)	(179)
At 30 June 2023	10,798	5,160	15,958

For presentation purposes, certain deferred tax assets and liabilities have been offset in the statement of financial position. The following is an analysis of the deferred tax balances of the Group for financial reporting purposes:

	As at 30 June 2023 HK\$'000	As at 30 June 2022 HK\$'000 (restated)
Net deferred tax assets recognised in the consolidated statement of financial position	15,315	20,950
Net deferred tax liabilities recognised in the consolidated statement of financial position	5,160	7,135

At 30 June 2023, no deferred tax liabilities had been recognised for withholding taxes that would be payable on the unremitted earnings that are subject to withholding taxes of the Group's subsidiaries established in Mainland China. In the opinion of the Directors, it is not probable that these subsidiaries will distribute such earnings in the foreseeable future. The aggregate amount of temporary differences associated with investments in subsidiaries in Mainland China for which deferred tax liabilities have not been recognised was approximately HK\$854,580,000 as at 30 June 2023 (30 June 2022: HK\$910,496,000).

Year ended 30 June 2023

19. DEFERRED TAX (continued)

Deferred tax liabilities (restated) (continued) Deferred tax assets have not been recognised in respect of the following item:

	As at	As at
	30 June	30 June
	2023	2022
	HK\$'000	HK\$'000
Tax losses	218,252	199,964

Deferred tax assets have not been recognised in respect of the above item as it is not considered probable that taxable profits will be available against which the above items can be utilised.

20. INVENTORIES

	As at 30 June 2023 HK\$'000	As at 30 June 2022 HK\$'000
Raw materials	34,187	61,315
Work in progress	72,350	96,596
Finished goods	118,690	155,482
	225,227	313,393
Less: Provision against inventories	(10,786)	(26,674)
	214,441	286,719

Year ended 30 June 2023

21. TRADE RECEIVABLES

	As at 30 June 2023 HK\$'000	As at 30 June 2022 HK\$'000
Trade receivables	386,807	389,331
Impairment	(4,976)	(6,457)
	381,831	382,874

The Group grants different credit periods to customers. The Group generally requires its customers to make payments at various stages of a sale transaction. The credit period of individual customers is considered on a case-by-case basis and set out in the sale contracts, as appropriate. Certain customers are required to make partial payments before or upon delivery. The Group seeks to maintain strict control over its outstanding receivables and closely monitors them to minimise credit risk. Overdue balances are reviewed regularly by senior management. Trade receivables are unsecured and non-interest-bearing.

An ageing analysis of the trade receivables as at the end of the reporting period, based on the invoice date and net of loss allowance, is as follows:

	As at 30 June 2023 HK\$'000	As at 30 June 2022 HK\$'000
Within 90 days	355,807	345,957
91 to 180 days	22,433	27,393
Over 180 days	3,591	9,524
	381,831	382,874

Year ended 30 June 2023

21. TRADE RECEIVABLES (continued)

Expected credit loss (HK\$'000)

The movements in the loss allowance for impairment of trade receivables are as follows:

	Year ended 30 June 2023 HK\$'000	Year ended 30 June 2022 HK\$'000
At beginning of year	6,457	3,718
Impairment losses, net (note 7)	98	3,801
Written off	(1,299)	_
Disposal of a subsidiary	-	(989)
Exchange realignment	(280)	(73)
At end of year	4,976	6,457

An impairment analysis is performed at each reporting date using a provision matrix to measure expected credit losses. The provision rates are based on days past due for groupings of various customer segments with similar loss patterns (i.e. by geographical region, product type, customer type and rating, and coverage by letters of credit or other forms of credit insurance). The calculation reflects the probability-weighted outcome, the time value of money and reasonable and supportable information that is available at the reporting date about past events, current conditions and forecasts of future economic conditions. Generally, trade receivables are written off if past due for more than one year and are not subject to enforcement activity.

Set out below is the information about the credit risk exposure on the Group's trade receivables using a provision matrix:

	-		Past due		
As at 30 June 2023	Current HK\$'000	Less than 3 months HK\$'000	3 to 6 months HK\$'000	Over 6 months HK\$'000	Total HK\$'000
Expected credit loss rate	0.54%	1.47%	12.86%	29.46%	1.29%
Gross carrying amount (HK\$'000)	333,859	44,264	280	8,404	386,807
Expected credit loss (HK\$'000)	1,813	651	36	2,476	4,976
	_		Past due		
As at 30 June 2022	Current HK\$'000	Less than 3 months HK\$'000	3 to 6 months HK\$'000	Over 6 months HK\$'000	Total HK\$'000
Expected credit loss rate	0.56%	1.41%	10.86%	27.27%	1.66%
Gross carrying amount (HK\$'000)	297,026	76,790	3,091	12,424	389,331

1,653

1,081

336

3,387

6,457

Year ended 30 June 2023

22. PREPAYMENTS, OTHER RECEIVABLES AND OTHER ASSETS

	As at 30 June 2023 HK\$'000	As at 30 June 2022 HK\$'000
Non-current portion:		
Prepayments for items of property, plant and equipment	163	554
	163	554
Current portion:		
Prepayments	8,911	8,567
Deposits and other receivables	22,110	29,633
Value-added tax and prepayment for income tax	33,082	46,803
	64,103	85,003
Impairment	(1,368)	(2,309)
	62,735	82,694
Total	62,898	83,248

The movements in the loss allowance for impairment of deposits and other receivables are as follows:

	Year ended 30 June 2023 HK\$'000	Year ended 30 June 2022 HK\$'000
At beginning of year	2,309	-
Impairment losses, net (note 7)	_	2,309
Written off	(803)	-
Exchange realignment	(138)	
At end of year	1,368	2,309

Deposits and other receivables mainly represent rental deposits and deposits with suppliers.

Year ended 30 June 2023

23. CASH AND CASH EQUIVALENTS, PLEDGED DEPOSITS

	As at 30 June 2023 HK\$'000	As at 30 June 2022 HK\$'000
Cash and bank balances	403,855	314,783
Pledged deposits	24,793	46,858
	428,648	361,641
Less: Pledged deposits pledged as security for banking facilities	(24,793)	(46,858)
Cash and cash equivalents	403,855	314,783

The cash and bank balances of the Group denominated in RMB are as follows:

	As at 30 June 2023	As at 30 June 2022
Denominated in RMB	HK\$'000	HK\$'000
Denominated in KNIB	256,420	288,525

The RMB is not freely convertible into other currencies in Mainland China, however, under Mainland China's Foreign Exchange Control Regulations and Administration of Settlement, and Sale and Payment of Foreign Exchange Regulations, the Group is permitted to exchange RMB for other currencies through banks authorised to conduct foreign exchange business.

Cash at banks earns interest at floating rates based on daily bank deposit rates. Short-term time deposits are made for varying periods of between one day and three months depending on the immediate cash requirements of the Group, and earn interest at the respective short-term time deposit rates. The bank balances are deposited with creditworthy banks with no recent history of default.

The carrying amounts of the cash and cash equivalents and pledged and time deposits approximate to their fair values.

Year ended 30 June 2023

24. INTEREST-BEARING BANK BORROWINGS AND OTHER BORROWINGS

	As	As at 30 June 2023		A	As at 30 June 2022	
	Effective interest rate (%)	Maturity	HK\$'000	Effective interest rate (%)	Maturity	HK\$'000
Current						
Lease liabilities (note 17(b))	4.35-5.00	2023	23,453	0.78-5.00	2022	23,866
Bank loans - secured			-	1.000-2.7410	On demand	62,544
			23,453			86,410
Non-current						
Lease liabilities (note 17(b))	4.35-5.00	2024-2030	24,057	0.78-5.00	2023-2026	22,186

The bank borrowing agreements contain clauses which the banks have the right at their sole discretion to demand immediate repayment at any time irrespective of whether the Group has met the scheduled repayment obligations.

Without considering the bank's sole discretion to demand immediate repayment, the repayment schedule of the interest-bearing bank borrowings, based on the loan agreements, is as follows:

	As at 30 Jun	As at 30 June 2023		As at 30 June 2022	
	Maturity	HK\$'000	Maturity	HK\$'000	
Bank borrowings – secured		-	2022-2023	62,544	
		_		62,544	
Analysed into:					
Bank borrowings repayable:					
Within one year or on demand		_		62,544	
		_		62,544	

Year ended 30 June 2023

25. TRADE AND BILLS PAYABLES

An ageing analysis of the outstanding trade and bills payables as at the end of the reporting period, based on the invoice date, is as follows:

	As at 30 June 2023 HK\$'000	As at 30 June 2022 HK\$'000
Within 90 days	149,821	208,080
91 to 180 days	11,043	13,856
181 to 365 days	291	2,739
Over 365 days	506	581
	161,661	225,256

The trade payables are non-interest-bearing and are normally to be settled within 90 days. The carrying amounts of the trade payables approximate to their fair values.

26. OTHER PAYABLES AND ACCRUALS

	Notes	As at 30 June 2023 HK\$'000	As at 30 June 2022 HK\$'000
Payroll payable		43,531	45,882
Contract liabilities	(a)	7,976	8,920
Accruals		6,736	8,979
Other payables	(b)	33,314	32,501
		91,557	96,282

The carrying amounts of other payables and accruals approximate to their fair values.

Year ended 30 June 2023

26. OTHER PAYABLES AND ACCRUALS (continued)

Notes:

(a) Details of contract liabilities as at 30 June 2023 and 30 June 2022 are as follows:

	30 June 2023 HK\$'000	30 June 2022 HK\$'000
Short-term advances received from customers		
Sale of goods	7,976	8,920

Contract liabilities include short-term advances received to deliver leather products. The decrease in contract liabilities in 2023 was mainly due to the decrease in short-term advances received from customers in relation to the sales of goods at the end of the year.

(b) Other payables are non-interest-bearing and have an average credit term of three months.

27. DEFERRED INCOME

	Government grants HK\$'000
At 1 July 2021	2,486
Recognised during the year	(502)
Exchange realignment	(61)
At 30 June 2022 and 1 July 2022	1,923
Recognised during the year	(698)
Exchange realignment	(114)
At 30 June 2023	1,111

Year ended 30 June 2023

28. SHARE CAPITAL

A summary of movements in the Company's share capital is as follows:

Shares:

	As at 30 June 2023 HK\$'000	As at 30 June 2022 HK\$'000
Issued and fully paid: 965,430,000 (30 June 2022: 962,702,000) ordinary shares	96,543	96,270
Treasury shares:		
Nil (30 June 2022: 2,728,000) ordinary shares	_	273
	96,543	96,543

Share option scheme and share award scheme

Details of the Company's share option scheme and share award scheme are included in notes 29 and 30 to the consolidated financial statements, respectively.

29. SHARE OPTION SCHEME

The Company operates a share option scheme (the "Share Option Scheme") for the purpose of providing incentives and rewards to eligible participants who contribute to the success of the Group's operations. Eligible participants of the Share Option Scheme include the Company's directors (excluding the independent non-executive directors of the Company), senior managers and other employees of the Group. The Share Option Scheme shall be valid and effective for a period of 10 years commencing on 15 November 2011.

A total of 95,340,000 shares (representing approximately 9.88% of the existing issued share capital of the Company) may be issued upon the exercise of all options that may be granted and have been granted but not yet lapsed or exercised under the Share Option Scheme.

The maximum entitlement for any participant (including both exercised and outstanding options) in any 12-month period shall not exceed 1% of the total number of shares in issue.

Year ended 30 June 2023

29. SHARE OPTION SCHEME (continued)

The maximum number of unexercised share options currently permitted to be granted under the Share Option Scheme is an amount equivalent, upon their exercise, to 10% of the shares of the Company in issue at the date of adoption of the Share Option Scheme. The maximum number of shares issuable under share options to each eligible participant in the Share Option Scheme within any 12-month period is limited to 1% of the shares of the Company in issue at any time. Any further grant of share options in excess of this limit is subject to shareholders' approval in a general meeting.

Where the Board proposes to grant any option to a participant who is a substantial shareholder of the Company, or any of his/her/its respective associates, would result in the shares issued and to be issued upon exercise of all options already granted and to be granted under the Share Option Scheme and any other share option schemes of the Company (including options exercised, cancelled and outstanding) to him/her/it in the 12-month period up to and including the proposed offer date of such grant (the "Relevant Date"): (a) representing in aggregate more than 0.1% of the total number of shares in issue on the Relevant Date; and (b) having an aggregate value, based on the closing price of the shares as stated in the Hong Kong Exchange's daily quotation sheet on the Relevant Date in excess of HK\$5,000,000, such proposed grant of options must be approved by the shareholders of the Company in general meeting.

The period under which an option must be exercised shall be such period as the Board may in its absolute discretion determine at the time of grant, save that such period shall not be longer than ten years from the date on which an offer is made to the participant pursuant to the Share Option Scheme. The minimum period for which an option must be held before it can be exercised is determined by the Board upon the grant of an option. The amount payable upon acceptance of an offer of the grant of an option is HK\$1.00. The full amount of the exercise price for the subscription of shares must be paid upon exercise of an option.

The subscription price in respect of each share issued pursuant to the exercise of the options granted under the Share Option Scheme shall be a price solely determined by the Board and notified to a participant and shall be at least the highest of: (a) the closing price of the shares as stated in the Hong Kong Exchange's daily quotation sheet on the offer date; (b) a price being the average of the closing prices of the shares as stated in the Hong Kong Exchange's daily quotation sheets for the 5 business days immediately preceding the offer date; and (c) the nominal value of a share.

Year ended 30 June 2023

29. SHARE OPTION SCHEME (continued)

Share options do not confer rights on the holders to dividends or to vote at shareholders' meetings.

The following share options were outstanding under the Share Option Scheme during the year:

2023 Weighted average exercise price HK\$ per share	Number of options '000
At 1 July 2021 and 30 June 2022 and 2023 3.84	3.84

As at the end of the reporting period, no share options were exercised or cancelled.

The exercise prices and exercise periods of the share options outstanding as at the end of the reporting period are as follows:

2023 Number of options '000	Exercise price* HK\$ per share	Exercise period
1,500	3.84	2016/9/21 to 2025/9/20
1,500	3.84	2016/9/21 to 2025/9/20
1,500	3.84	2016/9/21 to 2025/9/20
4,500		

* The exercise price of the share options is subject to adjustment in the case of the issues of rights or bonus, or other similar changes in the Company's share capital.

There were no share options granted during the year (2022: nil). The Group recognised no share option expense (2022: nil) during the year ended 30 June 2023.

At the date of approval of these consolidated financial statements, the Company had 4,500,000 share options outstanding under the Share Option Scheme, which represented approximately 0.47% of the Company's shares in issue as at that date.

Year ended 30 June 2023

30. SHARE AWARD SCHEME

In July 2018, 9,000,000 treasury shares were promised to be granted to nine grantees including an executive director and other senior managers under a share award scheme. Vesting of the shares is conditional upon the fulfilment of certain vesting conditions. The fair value of each awarded share at the grant date was HK\$2.00, which was equal to the market price of the shares on the date of grant.

The share award scheme shall be valid for a term of three years, commencing from the date of grant of the share award on 12 July 2018 and ending on the date on which all the awarded shares have been granted or otherwise cancelled. As the vesting condition of the first tranche was fulfilled by the grantees, 2,792,000 treasury shares were vested to the grantees on 12 July 2019. As the vesting condition of the second tranche was fulfilled by the grantees, 3,000,000 treasury shares were vested to the grantees on 12 July 2020. As the vesting condition of the third tranche was not fulfilled by the grantees, 3,260,848 treasury shares lapsed.

In March 2023, 3,260,848 treasury shares were promised to be granted to twelve grantees including senior managers under a share award scheme. Vesting of the shares is conditional upon the fulfilment of certain vesting conditions. The fair value of each awarded share at the grant date was HK\$0.83, which was equal to the market price of the shares on the date of grant. The fair value of the share awards was approximately HK\$2,707,000, of which the Group recognised an expense of approximately HK\$2,707,000 for the year ended 30 June 2023. As the vesting condition was fulfilled by the grantees, 3,260,848 treasury shares were vested to the grantees on 24 April 2023.

In June 2023, 13,601,000 treasury shares were promised to be granted to twelve grantees including senior managers under a share award scheme. Vesting of the shares is conditional upon the fulfilment of certain vesting conditions. The fair value of each awarded share at the grant date was HK\$0.85, which was equal to the market price of the shares on the date of grant. The fair value of the share awards was approximately HK\$11,561,000, of which the Group recognised an expense of approximately HK\$117,000 for the year ended 30 June 2023.

As at 25 July 2023 and 26 July 2023, the trustee of the share award scheme had purchased 550,000 and 140,000 treasury shares respectively. At the date of approval of these consolidated financial statements, the Company had 690,000 treasury shares held under the share award scheme, which represented approximately 0.07% of the Company's shares in issue as at that date.

31. RESERVES

The amounts of the Group's reserves and the movements therein for the reporting period are presented in the consolidated statement of changes in equity in the consolidated financial statements.

Share premium

The application of the share premium account of the Company is governed by the Companies Law (Revised) of the Cayman Islands. Under the constitutional documents and the Companies Law (Revised) of the Cayman Islands, the share premium is distributable as a dividend on the condition that the Company is able to pay its debts when they fall due in the ordinary course of business at the time the proposed dividend is to be paid.

Year ended 30 June 2023

31. RESERVES (continued)

Merger reserve

The merger reserve represents the difference between the nominal value of shares of the subsidiaries acquired and the nominal value of the Company's shares issued in exchange therefor.

Statutory reserve fund

In accordance with the relevant PRC regulations applicable to wholly-foreign-owned companies, certain entities within the Group are required to allocate a certain portion (not less than 10%), as determined by their boards of directors, of their profit after tax in accordance with PRC GAAP to the statutory reserve fund (the "SRF") until this reserve reaches 50% of the registered capital.

The SRF is non-distributable other than in the event of liquidation and, subject to certain restrictions set out in the relevant PRC regulations, can be used to offset accumulated losses or be capitalised as issued capital.

32. NOTES TO THE CONSOLIDATED STATEMENT OF CASH FLOWS

(a) Major non-cash transactions

During the year, the Group had non-cash additions to right-of-use assets and lease liabilities of HK\$33,095,000 (2022: HK\$35,766,000) and HK\$33,095,000 (2022: HK\$35,766,000), respectively, in respect of lease arrangements for plants and retail stores.

(b) Changes in liabilities arising from financing activities

30 June 2023

	Interest-bearing bank borrowings HK\$'000	Dividends payable HK\$'000	Lease liabilities HK\$'000
At 1 July 2022	62,544	_	46,052
2022 special and final and 2023 interim dividends			
payable	-	96,270	-
New leases	-	-	33,095
Accretion of interest recognised during the year	-	-	2,517
Adjustment for Covid-19 rent concessions	-	_	(1,780)
Changes from financing cash flows	(62,645)	(96,270)	(30,408)
Foreign exchange movement	101		(1,966)
At 30 June 2023	_	-	47,510

Year ended 30 June 2023

32. NOTES TO THE CONSOLIDATED STATEMENT OF CASH FLOWS (continued)

(b) Changes in liabilities arising from financing activities (continued)

30 June 2022

	Interest-bearing bank borrowings HK\$'000	Dividends payable HK\$'000	Lease liabilities HK\$'000
At 1 July 2021	126,599	_	84,186
2021 special and 2022 interim dividends payable	-	28,881	-
New leases	-	_	35,766
Disposal of expired leases	-	-	(1,063)
Accretion of interest recognised during the year	-	_	2,650
Adjustment for Covid-19 rent concessions	_	_	(2,090)
Changes from financing cash flows	(61,424)	(28,881)	(39,782)
Disposal of a subsidiary	(425)	_	(29,212)
Foreign exchange movement	(2,206)	_	(4,403)
At 30 June 2022	62,544	-	46,052

33. CONTINGENT LIABILITIES

The Group had no significant contingent liabilities as at 30 June 2023 (30 June 2022: nil).

34. PLEDGE OF ASSETS

Details of the Group's assets pledged for banking facilities of the Group are included in note 23 to the consolidated financial statements.

Year ended 30 June 2023

35. RELATED PARTY TRANSACTIONS

(a) In addition to the transactions detailed elsewhere in these consolidated financial statements, the Group had the following material transaction with a related party during the year:

	Year ende	d 30 June
	2023 HK\$'000	2022 HK\$'000
Purchase of a right-of-use asset		
Maxon Properties Limited	-	6,739

Maxon is directly wholly-owned by Mr. Michael Yeung, a controlling shareholder, the chairman and an executive Director of the Company. Maxon being an associate of Mr. Michael Yeung, is therefore a connected person of the Company under Rule 14A.07 of the Listing Rules.

In the opinion of the Directors, the above related party transaction was on normal commercial terms or better and in the ordinary and usual course of business of the Group.

(b) Compensation of key management personnel of the Group:

	Year ended	30 June
	2023 HK\$'000	2022 HK\$'000
Short-term employee benefits	13,350	11,012
Post-employment benefits	180	117
Total compensation paid to key management personnel	13,530	11,129

Further details of the Directors' emoluments are included in note 9 to the consolidated financial statements.

Year ended 30 June 2023

36. FINANCIAL INSTRUMENTS BY CATEGORY

The carrying amounts of each of the categories of financial instruments as at the end of the reporting period are as follows:

2023

Financial assets

	Financial
	assets at
	amortised
	cost HK\$'000
Trade receivables	381,831
Financial assets included in prepayments, other receivables and other assets	20,742
Pledged deposits	24,793
Cash and cash equivalents	403,855
	831,221

Financial liabilities

	Financial liabilities at amortised cost HK\$'000
Trade and bills payables	161,661
Financial liabilities included in other payables and accruals	33,360
	195,021

Year ended 30 June 2023

36. FINANCIAL INSTRUMENTS BY CATEGORY (continued)

The carrying amounts of each of the categories of financial instruments as at the end of the reporting period are as follows: (continued)

2022 Financial assets

	Financial
	assets at
	amortised
	cost
	HK\$'000
Trade receivables	382,874
Financial assets included in prepayments, other receivables and other assets	27,324
Pledged deposits	46,858
Cash and cash equivalents	314,783
	771,839

Financial liabilities

	Financial liabilities at amortised cost HK\$'000
Interest-bearing bank borrowings	62,544
Trade and bills payables	225,256
Financial liabilities included in other payables and accruals	37,110
	324,910

Year ended 30 June 2023

37. FINANCIAL RISK MANAGEMENT OBJECTIVES AND POLICIES

The Group's principal financial instruments comprise bank borrowings and cash and cash equivalents. The main purpose of these financial instruments is to raise finance for the Group's operations. The Group has various financial assets such as trade receivables and trade payables, which arise directly from its operations.

It is, and has been during the reporting period, the Group's policy that no trading in financial instruments should be undertaken.

The main risks arising from the Group's financial instruments are foreign currency risk, credit risk and liquidity risk. The Board of Directors reviews and agrees policies for managing each of the risks which are summarised below:

Foreign currency risk

The Group has transactional currency exposures. These exposures arise from sales or purchases by operating units in currencies other than the units' functional currency. During the year ended 30 June 2023, 72.9% (2022: 74.1%) of the Group's sales were denominated in currencies other than the functional currency of the operating units making the sales, whilst approximately 89.0% (2022: 83.3%) of costs were denominated in the units' functional currency.

The following table demonstrates the sensitivity at the end of the reporting period to a reasonably possible change in the US\$, EUR and RMB exchange rates, with all other variables held constant, of the Group's profit before tax (due to changes in the fair value of monetary assets and liabilities).

Year ended 30 June 2023

37. FINANCIAL RISK MANAGEMENT OBJECTIVES AND POLICIES (continued)

	Increase/ (decrease) in US\$/EUR/RMB %	Increase/ (decrease) in profit before tax HK\$'000	Increase/ (decrease) in equity* HK\$'000
Year ended 30 June 2023			
If HK\$ weakens against US\$	5	8,261	-
If HK\$ strengthens against US\$	(5)	(8,261)	_
If HK\$ weakens against EUR	5	14,182	-
If HK\$ strengthens against EUR	(5)	(14,182)	_
If HK\$ weakens against RMB	5	(20,313)	63,822
If HK\$ strengthens against RMB	(5)	20,313	(57,741)
Year ended 30 June 2022			
If HK\$ weakens against US\$	5	(136)	_
If HK\$ strengthens against US\$	(5)	136	_
If HK\$ weakens against EUR	5	13,677	-
If HK\$ strengthens against EUR	(5)	(13,677)	_
If HK\$ weakens against RMB	5	(19,868)	68,701
If HK\$ strengthens against RMB	(5)	19,868	(60,583)

* Excluding retained profits

Year ended 30 June 2023

37. FINANCIAL RISK MANAGEMENT OBJECTIVES AND POLICIES (continued)

Credit risk

The Group trades only with recognised and creditworthy third parties. It is the Group's policy that all customers who wish to trade on credit terms are subject to credit verification procedures. In addition, receivable balances are monitored on an ongoing basis and the Group's exposure to bad debts is not significant. For transactions that are not denominated in the functional currency of the relevant operating unit, the Group does not offer credit terms without the specific approval of the Head of Credit Control.

Maximum exposure and year-end staging

The tables below show the credit quality and the maximum exposure to credit risk based on the Group's credit policy, which is mainly based on past due information unless other information is available without undue cost or effort, and year-end staging classification as at 30 June 2023. The amounts presented are gross carrying amounts for financial assets and the exposure to credit risk for the financial guarantee contracts.

As at 30 June 2023				
	12-month ECLs]	Lifetime ECLs	
	Stage 1 HK\$'000	Stage 2 HK\$'000	Stage 3 HK\$'000	Simplified approach HK\$'000
Trade receivables*	_	-		381,831
Financial assets included in prepayments, other receivables and other assets				
– Normal**	20,742	-		-
Pledged deposits				
– Not yet past due	24,793	_		-
Cash and cash equivalents				
– Not yet past due	403,855	_		-

t 30 Ii 2022 As

Year ended 30 June 2023

37. FINANCIAL RISK MANAGEMENT OBJECTIVES AND POLICIES (continued)

Credit risk (continued) Maximum exposure and year-end staging (continued)

As at 30 June 2022

	12-month ECLs	I	Lifetime ECLs	
	Stage 1 HK\$'000	Stage 2 HK\$'000	Stage 3 HK\$'000	Simplified approach HK\$'000
Trade receivables*	_	-		382,874
Financial assets included in prepayments,				
other receivables and other assets				
– Normal**	27,324	_		_
Pledged deposits				
– Not yet past due	46,858	_		_
Cash and cash equivalents				
– Not yet past due	314,783	-		-

* For trade receivables to which the Group applies the simplified approach for impairment, information based on the provision matrix is disclosed in note 21 to the consolidated financial statements.

** The credit quality of the financial assets included in prepayments, other receivables and other assets is considered to be "normal" when they are not past due and there is no information indicating that the financial assets had a significant increase in credit risk since initial recognition. Otherwise, the credit quality of the financial assets is considered to be "doubtful".

Further quantitative data in respect of the Group's exposure to credit risk arising from trade receivables are disclosed in note 21 to the consolidated financial statements.

Year ended 30 June 2023

37. FINANCIAL RISK MANAGEMENT OBJECTIVES AND POLICIES (continued)

Liquidity risk

The Group monitors its risk to a shortage of funds using a recurring liquidity planning tool. This tool considers the maturity of both its financial instruments and financial assets and projected cash flows from operations.

The Group's objective is to maintain a balance between continuity of funding and flexibility through the use of interest-bearing bank borrowings and lease liabilities. In addition, banking facilities have been put in place for contingency purposes.

The maturity profile of the Group's financial liabilities as at the end of the reporting period is as follows:

As at 30 June 2023	On demand HK\$'000	Less than 3 months HK\$'000	3 to 12 months HK\$'000	1 to 5 years HK\$'000	Over 5 years HK\$'000	Total HK\$'000
Lease liabilities	-	6,353	17,100	22,851	1,206	47,510
Trade and bills payables	48,936	112,725	-	-	-	161,661
Financial liabilities included						
in other payables and accruals	33,360	_	_	_	_	33,360
	82,296	119,078	17,100	22,851	1,206	242,531
As at 30 June 2022	On demand HK\$'000	Less than 3 months HK\$'000	3 to 12 months HK\$'000	1 to 5 years HK\$'000	Over 5 years HK\$'000	Total HK\$'000
As at 30 June 2022 Lease liabilities	demand	3 months	months	years	5 years	
	demand	3 months HK\$'000	months HK\$'000	years HK\$'000	5 years HK\$'000	HK\$'000
Lease liabilities	demand HK\$'000	3 months HK\$'000	months HK\$'000	years HK\$'000	5 years HK\$'000	HK\$'000 46,052
Lease liabilities Interest-bearing bank borrowings	demand HK\$'000 - 62,830	3 months HK\$'000 7,797	months HK\$'000	years HK\$'000	5 years HK\$'000	HK\$'000 46,052 62,830
Lease liabilities Interest-bearing bank borrowings Trade and bills payables	demand HK\$'000 - 62,830	3 months HK\$'000 7,797	months HK\$'000	years HK\$'000	5 years HK\$'000	HK\$'000 46,052 62,830

Year ended 30 June 2023

37. FINANCIAL RISK MANAGEMENT OBJECTIVES AND POLICIES (continued)

Capital management

The primary objectives of the Group's capital management are to safeguard the Group's ability to continue as a going concern and to maintain healthy capital ratios in order to support its business and maximise shareholders' value.

The Group manages its capital structure and makes adjustments to it in light of changes in economic conditions. To maintain or adjust the capital structure, the Group may adjust the dividend payment to shareholders, return capital to shareholders or issue new shares. The Group is not subject to any externally imposed capital requirements. No changes were made in the objectives, policies or processes for managing capital during the years ended 30 June 2023 and 2022.

The Group monitors capital using a gearing ratio, which is net debt divided by total capital plus net debt. The Group's net debt consists of interest-bearing bank and other borrowings, trade and other payables and accruals, less cash and cash equivalents. Capital includes equity attributable to owners of the Company.

	30 June 2023 HK\$'000	30 June 2022 HK\$'000
Interest-bearing bank borrowings	_	62,544
Lease liabilities	47,510	46,052
Trade and bills payables	161,661	225,256
Other payables and accruals	91,557	96,282
Less: Cash and cash equivalents	(403,855)	(314,783)
Net debt	(103,127)	115,351
Equity attributable to owners of the Company	1,779,748	1,765,651
Capital and net debt	1,676,621	1,881,002
Gearing ratio	N/A	6.1%

The gearing ratios as at the end of the reporting periods were as follows:

Year ended 30 June 2023

38. STATEMENT OF FINANCIAL POSITION OF THE COMPANY

Information about the statement of financial position of the Company at the end of the reporting period is as follows:

	Note	As at 30 June 2023 HK\$'000	As at 30 June 2022 HK\$'000
NON-CURRENT ASSETS			
Deferred tax assets		378	-
Investments in subsidiaries		430,011	430,011
Total non-current assets		430,389	430,011
CURRENT ASSETS			
Prepayments, other receivables and other assets		2,364	1,772
Amounts due from subsidiaries		614,862	606,313
Pledged deposit		14,044	14,886
Cash and cash equivalents		1,130	1,046
Total current assets		632,400	624,017
CURRENT LIABILITIES			
Tax payable		_	165
Other payables and accruals		406	511
Total current liabilities		406	676
NET CURRENT ASSETS		631,994	623,341
TOTAL ASSETS LESS CURRENT LIABILITIES		1,062,383	1,053,352
Net assets		1,062,383	1,053,352
EQUITY			
Share capital	28	96,543	96,543
Treasury shares		_	(6,375)
Reserves (note)		965,840	963,184
Total equity		1,062,383	1,053,352

Yeung Wo Fai Director Yeung Andrew Kin Director

Year ended 30 June 2023

38. STATEMENT OF FINANCIAL POSITION OF THE COMPANY (continued) Note:

A summary of the Company's reserves is as follows:

	Share premium account HK\$'000 (note 31)	Share option reserve HK\$'000 (note 29)	Share award reserve HK\$'000 (note 30)	Accumulated losses HK\$'000	Total HK\$'000
At 1 July 2021	962,063	4,721	6,416	(661)	972,539
Profit for the year 2021 special dividend declared 2022 interim dividend declared	- - -	- - -	- -	19,526 (9,627) (19,254)	19,526 (9,627) (19,254)
At 30 June 2022 and 1 July 2022	962,063	4,721	6,416	(10,016)	963,184
Profit for the year 2022 special and final dividend declared 2023 interim dividend declared Equity-settled share award arrangement Equity-settled share award vested	- - - 2,748	- - - -	- - 117 (6,416)	102,477 (57,762) (38,508) –	102,477 (57,762) (38,508) 117 (3,668)
At 30 June 2023	964,811	4,721	117	(3,809)	965,840

39. APPROVAL OF THE FINANCIAL STATEMENTS

The consolidated financial statements were approved and authorised for issue by the Board of Directors on 25 September 2023.

SUMMARY FINANCIAL INFORMATION

The following is a summary of the published results and assets and liabilities of the Group for the last five financial years prepared on the basis set out in the note below.

RESULTS:

	Year ended 30 June				
	2023 HK\$'000	2022 HK\$'000 (Restated)	2021 HK\$'000	2020 HK\$'000	2019 HK\$'000
Revenue	1,827,792	1,845,875	1,314,416	1,808,898	2,441,441
Profit/(loss) before tax	258,655	184,695	(82,171)	(122,490)	160,935
Income tax expense	(55,859)	(34,306)	(1,211)	(27,685)	(48,145)
Profit/(loss) for the year	202,796	111,530	(153,659)	(150,175)	112,790

ASSETS AND LIABILITIES:

	As at 30 June				
	2023 HK\$'000	2022 HK\$'000 (Restated)	2021 HK\$'000	2020 HK\$'000	2019 HK\$'000
Total assets	2,138,739	2,216,181	2,318,277	2,452,285	2,632,064
Total liabilities	(358,991)	(450,530)	(569,542)	(619,773)	(571,973)
Net assets	1,779,748	1,765,651	1,748,735	1,832,512	2,060,091

Note:

The consolidated results of the Group for the five years ended 30 June 2019, 2020, 2021, 2022 and 2023 and the consolidated assets and liabilities of the Group as at 30 June 2019, 2020, 2021, 2022 and 2023 have been extracted from the published audited consolidated financial statements.

The summary above does not form part of the audited consolidated financial statements.

ANNUAL REPORT 2023 年報



(Incorporated in the Cayman Islands with limited liability) (於開曼群島註冊成立的有限公司) Stock Code 股份代號:1023